

BACHMANN TRAINS

Introducing the Bachmann Icon System

We've added a selection of new icons to help you learn more about each model in our product line, such as which historical eras each locomotive or rolling stock product is appropriate for, and what features may be included. See below for a full explanation of each icon.



Working Headlight Models with this symbol feature a functioning forward-facing headlight.



Directional Lighting
Models with this symbol feature both forward and rear-facing headlights which will realistically dim or turn off when the direction of the locomotive changes.



Operating Pantograph Models with this symbol feature a poseable pantograph that can be used to power the ocomotive via overhead wires.



Speaker Equipped

Models with this symbol are equipped with a built-in speaker for DCC/sound operation. Refer to the model's feature list to see whether DCC is also included



Ditch Lights or Marker Lights

Models featuring this symbol are equipped with additional lighting features such as ditch lights or marker lights



Opening Doors Models with this icon feature



feature a lighted interior



E-Z Mate[®] Mark II Equipped Models with this symbol are equipped with E-Z Mate[®] Mark II knuckle couplers featuring magnetic coupling and uncoupling.



Large Scale models with this symbol include prototypical AAR knuckle couplers.



Models with this symbol feature couplers compatible with British or European models.

Removable Load

Rolling stock with this symbol features a freight load that can be added or removed.



Smoke Unit Equipped Models with this icon feature



poseable opening doors.



Metal Construction

Locomotives or rolling stock with this symbol feature primarily die-cast metal construction.



an operating smoke unit.

Choosing Your Model Based on Era

We've categorized American railroad history into six distinct eras. Each model now includes the symbol for the eras it could be found operating in. If the prototype locomotive or rolling stock was used over a time period spanning multiple eras, all appropriate era symbols are included.



Early Railroading Era



Pioneer Era







Generation Era



Modern Era

Model of Preserved Locomotive or Rolling Stock



Look for this symbol next to individual locomotives or rolling stock products to find models of historical pieces that are preserved today in the same paint scheme.











Bachmann, Bachmann Industries, Bach Man, Bachmann E-Z Track System, Bachmann Quality Since 1833, Big Haulers, DCC On Board, DCC Sound On Board, DCC Sound Value On Board, E-Z App, E-Z Command, E.Z. Lube, E.Z. Mate, E.Z. Riders, E.Z. Street, E.Z. Track, Golden Memories, E-Z, Golden Spike, Li'l Big Haulers, Luxury Lines, Now That's The Way To Run A Railroad, NP&S, Plasticville, Plasticville U.S.A., Roadside U.S.A., SceneScapes, Silver Series, Spectrum, Spektrum, True Blast II, True Blast Plus, The Night Before Christmas, White Christmas, Williams, and Williams by Bachmann are all registered trademarks of Bachmann Industries, Inc.

Bachmann Industries, Inc. is an official licensee of Amtrak®. Amtrak, Amtrak California, Amtrak Cascades, Acela, America's Railroad and Pacific Surfliner are service marks of the National Railroad Passenger Corporation.

and is authorized to use trademarks owned and/or registered by CSX Corporation. Products bearing Union Pacific, Chicago & Northwestern, Denver & Rio Grande Western, Missouri Pacific, Pacific Fruit Express, Rio Grande, Southern Pacific, and Western Pacific are used under trademark license from Union Pacific Railroad Company.

Table of Contents

Christmas Trains	C2
Here you can browse our HO, N, On30, Large Scale, and O Gat Christmas products in one convenient spot.	uge
HO Scale	
Thomas & Friends	2
Ringling Bros. and Barnum & Bailey"	18
Electric Train Sets	20
Locomotives and Other Motive Power	46
Rolling Stock E-Z Mate* Couplers	ರ⊺ 1/I∩
E-Z Track* and Accessories	141
HOn30 Narrow Gauge	156
N Scale	
Thomas & Friends'	158
Electric Train Sets	164
Locomotives and Other Motive Power	176
Rolling Stock	194
E-Z Track ^c and Accessories	222
On30 Scale	
Train Sets	232
Locomotives and Other Motive Power	
Rolling Stock Accessories	
	243
Large Scale	
Thomas & Friends '	246
Train Sets Train Sets	254
Locomotives and Other Motive Power	254 254
Rolling Stock	266
Track and Accessories	
Landscaping, Buildings, Figures, and Accessories	
Grass Mats	. 277
Trees and Landscaping	
Buildings and Accessories	282
Figures	294
Additional Accessories	297
DCC Systems	
E-Z Command [®]	302
Power Packs and Lubricants	
E-Z Lube' Lubricants, Smoke Fluid, and Power Packs	304
Williams by Bachmann®	306



Jingle Bell Express

an E-Z Track® set with E-Z Mate® couplers

Item No. 00724 • Suggested price: \$319.00

The Jingle Bell Express rushes last-minute wishes from the North Pole to homes around the world. Decked out in red and green and carrying a sweet cargo of holiday treats, the Jingle Bell Express will deliver merry dreams around your Christmas tree for years to come.





This ready-to-run train set includes:

- 0-6-0 steam locomotive with operating headlight and coal tender
- · single-dome tank car
- boxcar
- quad hopper
- · off-set cupola caboose
- body-mounted E-Z Mate® couplers
- 47" x 38" oval of snap-fit E-Z Track*, including 12 pieces of curved track,
 1 piece of straight track, and 1 plug-in terminal rerailer
- · power pack and speed controller
- · illustrated instruction manual



HO SCALE CHRISTMAS SETS



Christmas Trains









Thomas Saves Santa's Sleigh

an E-Z Track® set

Item No. 00773 • Suggested price: \$279.00

Join Thomas on a magical adventure as he saves the day by bringing Santa Claus his trusty sleigh just in time for Christmas deliveries! Features Thomas with moving eyes, two festive freight cars including a Plank Wagon with Christmas Sleigh Load, "Naughty or Nice" Brake Van with Santa figure, and a full oval of snap-fit E-Z Track*.

This ready-to-run train set includes:

- Thomas the Tank Engine™ with plow, holiday hat, and moving eyes
- · Plank Wagon with Christmas Sleigh and international-style hook and loop couplers
- "Naughty or Nice" Brake Van with Santa Figure and international-style hook and loop couplers
- 47" x 38" oval of snap-fit E-Z Track® with 12 pieces of curved track, 1 piece of straight track, and 1 plug-in terminal rerailer
- power pack and speed controller
- · illustrated instruction manual



THOMAS'
EYES
MOVE SIDE
TO SIDE!



Scout Elf Express

an E-Z Track® set with E-Z Mate® couplers

Item No. 00779 • Suggested price: \$349.00



Searching for festive The Elf on the Shelf* fun? Find it on board the Scout Elf Express. Join your favorite Scout Elves for an unforgettable ride to the North Pole with a steam locomotive featuring an operating headlight and smoke, three festive freight cars, and World's Smallest* The Elf on the Shelf* Scout Elf figure. Next stop; Christmas magic!

Features include:

- 0-6-0 steam locomotive with operating headlight, smoke, and coal tender
- three freight cars festively decorated with Christmas colors and Scout Elf figures including a gondola, boxcar with opening doors, and "bobber" caboose
- World's Smallest® The Elf on the Shelf® Scout Elf figure
- 47" x 38" oval of snap-fit E-Z Track" including 12 pieces of 18" radius curved track,
 1 piece of straight track, and 1 plug-in terminal rerailer
- power pack and speed controller
- · plug-in wiring
- illustrated instructions



elfontheshelf.com @/TM/© 2025 CCA and B, LLC d/b/a The Lumistella Company. All Rights Reserved.

World's Smallest[®] The Elf on the Shelf[®] figure used with permission from Super Impulse.





HO SCALE CHRISTMAS SETS






with Plug-In Wiring













Norman Rockwell Christmas Express

an E-Z Track® set with E-Z Mate® couplers

Item No. 00774 • Suggested price: \$325.00

Glide through a winter wonderland with this festive tribute to Norman Rockwell, one of America's most iconic artists. Featuring a classic 0-6-0 steam locomotive with operating headlight, old-time combine, 50' boxcar, and bobber caboose, this set depicts several joyful illustrations from the Norman Rockwell collection, including Santa checking his list, children riding a sled, and a classic Christmas depiction of Stockbridge Main Street, Rockwell's Massachusetts home town.

This ready-to-run train set includes:

- 0-6-0 steam locomotive with short-haul tender and operating headlight
- · old-time combine
- 50' smooth-side boxcar
- bobber caboose
- · body-mounted E-Z Mate® couplers
- 47" x 38" oval of snap-fit E-2 Track* including 12 pieces of curved track, 1 piece of straight track, and 1 plug-in terminal rerailer
- · power pack and speed controller
- · illustrated instruction manual



North Pole Express

an E-Z Track® set with E-Z Mate® couplers

Item No. 00751 • Suggested price: \$369.00

All aboard for a Christmas adventure! Signaling with a puff of smoke from its stack and a flash of its headlight, the North Pole locomotive is ready to pull its handsome blue cars around the world. Next stop, Santa's Workshop! The North Pole Express is eager to transport passengers on the holiday trip of a lifetime.

This ready-to-run train set includes:

- 2-6-2 steam locomotive with operating headlight, smoke, and tender
- · heavyweight coach
- · heavyweight observation car
- 63" x 45" oval of snap-fit E-Z Tracke including 16 pieces of 22" radius curved track, 3 pieces of straight track, and 1 plug-in terminal rerailer
- power pack and speed controller
- illustrated instruction manual



HO SCALE CHRISTMAS SETS





Courtesy of the Norman Rockwell Family Agency

HO SCALE CHRISTMAS TRAINS



HO SCALE USRA 0-6-0 & SLOPE TENDER with SMOKE & OPERATING HEADLIGHT

Performs best on 18" radius curves or greater.

Suggested price: \$169.00 each



NORTH POLE & SOUTHERN* #25

Item No. 50624

HO SCALE CABLE CAR with GRIP MAN

Performs best on 15" radius curves or greater.

Suggested price: \$129.00 each

The Cable Car features an improved drivetrain.



CHRISTMAS Item No. 60535

HO SCALE OLD-TIME COMBINE CAR with ROUNDED-END CLERESTORY ROOF

Suggested price: \$45.00 each



NORTH POLE & SOUTHERN* "Partridge"

(illustration shown) Item No. 15209

HO SCALE 40' QUAD HOPPER

Suggested price: \$35.00 each



CHRISTMAS - NP&5° CLAUS COAL MINES Item No. 17609

HO SCALE 4-4-0 AMERICAN with OPERATING HEADLIGHT

Performs best on 15" radius curves or greater.

Suggested price: \$269.00 each



NORTH POLE & SOUTHERN' #1 with WOOD LOAD

(illustration shown) Item No. 51009

HO SCALE "GANDY DANCER" OPERATING HAND CAR

Performs best on 15" radius curves or greater.

Suggested price: \$85.00 each






CHRISTMAS Item No. 46224

HO SCALE OLD-TIME COACH with ROUNDED-END CLERESTORY ROOF

Suggested price: \$45.00 each



"Turtle Dove"

(illustration shown) Item No. 15109

HO SCALE TRACK CLEANING 40' GONDOLA

Suggested price: \$42.00 each



CHRISTMAS - NP&S* Item No. 16343

HO SCALE CHRISTMAS TRAINS



HO SCALE 40' BOXCAR

Suggested price: \$40.00 each



NORTH POLE ORNAMENT ARTISANS Item No. 16024



CLAUS CANDY CANE CO. Item No. 17007

HO SCALE 40' THREE-DOME TANK CAR

Suggested price: \$41.00 each



MRS. CLAUS' SPICED CIDER #2162 Item No. 17117

HO SCALE 40' SINGLE-DOME TANK CAR

Suggested price: \$40.00 each



NP&S° #721 - FLYING REINDEER WATER Item No. 17801

HO SCALE 40' ANIMATED STOCK CAR

Suggested price: \$44.00 each

Enjoy the fun action as four reindeer heads peek back and forth through windows as the car moves around the track.



CHRISTMAS NP&S° #12040 with REINDEER (green, cream, and maroon) Item No. 19709



CHRISTMAS NP&S° with REINDEER (green and maroon) Item No. 19704

HO SCALE 50' PLUG-DOOR BOXCAR

Suggested price: \$40.00 each



CHRISTMAS NP&5° -SANTA'S BAKERY #19129

(illustration shown) Item No. 18024

HO SCALE OLD-TIME BOBBER CABOOSE

Suggested price: \$35.00 each



NORTH POLE & SOUTHERN® #12

(illustration shown) Item No. 18410



Spirit of Christmas

an E-Z Track® set

Item No. 24017 • Suggested price: \$279.00

Good things come in small packages. This is certainly true when it comes to the *Spirit of Christmas* N scale set. Perfect for under-the-tree in a small space and festively decorated for a very Merry Christmas, this ready-to-run set features:

- 0-6-0 steam locomotive and tender
- old-time combine
- · two old-time coaches
- 34" x 24" oval of snap-fit nickel silver
 E-Z Track® including 11 pieces curved track,
 4 pieces straight track, and 1 curved plug-in terminal rerailer
- · power pack and speed controller
- · illustrated instruction manual







Merry Christmas Express

an E-Z Track® set

Item No. 24027 • Suggested price: \$279.00

Ready to deliver Yuletide joy is the Merry Christmas Express. Decked out for the holidays, the train features a red North Pole & Southern® 0-6-0 steam locomotive, bow-wrapped boxcar, garland-festooned hopper, and wreath-decorated caboose. Bursting with holiday cheer in N scale, this set is ideal for a table-top display, around a miniature tree, or anywhere you want to wish one and all a very Merry Christmas.

This ready-to-run train set includes:

- . USRA 0-6-0 locomotive with tender
- boxcar
- hopper
- · bobber caboose
- 24" circle of snap-fit nickel silver E-Z Track*, including
 11 pieces curved track and 1 curved plug-in terminal rerailer
- power pack and speed controller
- · illustrated instruction manual







N SCALE CHRISTMAS SETS





















N SCALE CHRISTMAS TRAINS



N SCALE USRA 0-6-0 SWITCHER & TENDER

Performs best on 11.25" radius curves or greater.

Suggested price: \$125.00 each



N SCALE BRILL TROLLEY with OPERATING HEADLIGHT and 8-WHEEL DRIVE

Performs best on 11.25" radius curves or greater.

Suggested price: \$79.00 each



CHRISTMAS Item No. 61085

N SCALE AAR 40' STEEL BOXCAR

Suggested price: \$43.00 each



CHRISTMAS NP&S° NORTH STAR PRESENT EXPRESS Item No. 17071

N SCALE CHRISTMAS TRAINS



ANIMATED STOCK CAR

Suggested price: \$49.00 each



NP&S* CHRISTMAS #12040 with REINDEER

Item No. 19754

HI-CUBE BOXCAR

Suggested price: \$43.00 each



NORTH POLE & SOUTHERN® #112158 - TOYS (riveted design with plug door; illustration shown) Item No. 18258

3-DOME TANK CAR

Suggested price: \$37.00 each



CHRISTMAS NP&S* - NORTH POLE EGGNOG CO. #4126 (illustration shown)

Item No. 17162



Village Streetcar Set - Christmas

with electronic auto-reversing nickel silver E-Z Track* Performs best on 15" radius curves or greater.

Item No. 25017 • Suggested price: \$339.00

Our Village Streetcar Set features an electronic auto-reversing E-Z Track® system that's the perfect solution for point-to-point passenger transit on your layout. With a variable speed controller to determine the rate of travel, you can enjoy the ride while your town or city comes to life!





Features include:

- · streetcar with headlights and lighted interior
- · variable speed controller
- 4 pieces of 18" radius curved, auto-reversing E-Z Track®
- 3 pieces of 9" straight, auto-reversing E-Z Track®
- 1 piece of straight E-Z Track® with attached station house
- 1 Hayes bumper
- · illustrated instruction manual



On30 SCALE CLOSED STREETCAR (with headlights and lighted interior)

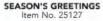
Performs best on 15" radius curves or greater.

Suggested price: \$159.00 each





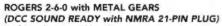






MERRY CHRISTMAS Item No. 25129





Performs best on 18" radius curves or greater.

Suggested price: \$389.00 each



CHRISTMAS - NP&S° #25

(illustration shown) Item No. 25204

ANIMATED STOCK CAR

Price to be announced



CHRISTMAS - NP&S® with REINDEER

(illustration shown) Item No. 26582

LARGE SCALE CHRISTMAS TRAINS



The Night Before Christmas®

There is perhaps no other gift more fun to find under the Christmas tree than a brand new train. Delivering its promise of magic and delight is The Night Before Christmas train set. The Night Before Christmas® comes complete with a 4-6-0 steam locomotive (with operating headlight, smoke, and speed-synchronized chuff sound). tender with coal load, gondola, bobber caboose, and Santa figure. Also included are a 5'4" x 4'3" oval of track (14 pieces), power pack and speed controller, and illustrated "Bach Man" instruction manual

Note: Sound system requires one 9V battery for operation. Battery is not included.



LARGE SCALE 4-6-0 STEAM LOCOMOTIVE with METAL GEARS (DCC and SOUND READY)

Performs best on 4' diameter curves or greater.

Suggested price: \$1125.00 each



NP&S° #1225 - CHRISTMAS Item No. 91805

LARGE SCALE CLOSED STREETCAR with METAL GEARS

Suggested price: \$399.00 each



CHRISTMAS - NORTH POLE RAPID TRANSIT

Item No. 93943

LARGE SCALE CHRISTMAS TRAINS



LARGE SCALE EGGLINER MOTIVE POWER

Suggested price: \$259.00 each

This whimsical, colorful "Eggliner" is ready to celebrate the holidays and brighten your Large Scale railroad. Features operating headlights and marker lights.



CHRISTMAS NP&S* - BELLS Item No. 96294

LARGE SCALE SPEEDER

Suggested price: \$165.00 each



CHRISTMAS NP&S* - ELF EXPRESS Item No. 96260



LARGE SCALE SINGLE-DOME TANK CAR (1:29 SCALE)

Suggested price: \$229.00 each



CHRISTMAS - NORTH POLE & SOUTHERN® #12024 Item No. 95007

LARGE SCALE ANIMATED STOCK CAR

Suggested price: \$169.00 each

Enjoy the fun action as four reindeer heads peek back and forth through windows as the car moves around the track.



CHRISTMAS NP&S* with REINDEER - WHITE & RED (North Pole & Southern Reindeer Transport) Item No. 98704



CHRISTMAS NP&S* with REINDEER - RED & GREEN Item No. 98709

LARGE SCALE ACCESSORIES

Price to be announced



CHRISTMAS CROSSBUCKS

(with snow-covered stands) Item No. 92203

O SCALE CHRISTMAS TRAINS & SCENERY



O GAUGE EGGLINER MOTIVE POWER

Navigates O-27 curves • Length 4.75" • Width 2.5" • Height 3.25"

Suggested price: \$229.00 each





CHRISTMAS Item No. 23703

O Gauge Vehicles for Three Rail Track

SCENESCAPES® TREES



3"- 4" PINE TREES with SNOW (N) (9 per box) Item No. 32102 Suggested price: \$20.00

5"- 6" PINE TREES with SNOW (HO) (6 per box) Item No. 32002 Suggested price: \$20.00

8"-10" PINE TREES with SNOW (O) (3 per box) Item No. 32202 Suggested price: \$26.00

SCENESCAPES® BULK TREES

Suggested price: \$49.00 each



4"- 6" PINE TREES with SNOW (HO) (24 per bag) Item No. 32154





Thomas with Annie & Clarabel

an E-Z Track® set

Item No. 00642 • Suggested price: \$215.00



Thomas and his loval coaches Annie and Clarabel are carrying a number of very important passengers, and you're invited to join in their adventures! This HO scale electric train set is the perfect way to begin your Thomas & Friends™ collection.

This ready-to-run train set includes:

- Thomas the Tank Engine™ with moving eyes
- · Annie coach with international-style hook and loop couplers
- · Clarabel coach with international-style hook and loop couplers
- 36" circle of snap-fit E-Z Track® with 11 pieces of curved track and 1 curved plug-in terminal rerailer

- · power pack and speed controller
- illustrated instruction manual







Thomas & Friends™ 80th Anniversary

an E-Z Track® set

Item No. 00785 • Price to be announced



Celebrate 80 years of Thomas & Friends™ adventures with this special anniversary set featuring Thomas as he was first introduced in The Railway Series by Rev. W. Awdry. Representing his appearance in original printed illustrations, this set features Thomas the Tank Engine™ in a special The Railway Series-inspired paint scheme, a coal wagon with load, a ventilated van, and an exclusive 20-ton brake van. Fall in love with the Island of Sodor all over again and dream up new adventures with this special edition 80th Anniversary set featuring a full oval of Bachmann E-Z Track®.

This ready-to-run train set includes:

- Thomas the Tank Engine™ with The Railway Series-inspired paint scheme and moving eyes
- Plank Wagon with removable coal load and international-style hook-and-loop couplers
- Ventilated Van with international-style hook-and-loop couplers
- Exclusive 20-ton Brake Van with international-style hook-and-loop couplers
- 47" x 38" oval of snap-fit E-Z Track® with 12 pieces of curved track, 1 piece of straight track, and 1 plug-in terminal rerailer.
- · power pack and speed controller
- · illustrated instruction manual













Speed Controller with Plug-In Wiring







Deluxe Thomas & The Troublesome Trucks

an E-Z Track® set

Item No. 00760 • Suggested price: \$279.00



Sir Topham Hatt has sent Thomas to the quarry to make a pickup with the Troublesome Trucks. Now freshly filled with a load of ore from the Quarry Tower, they are ready to head off to their final destination. The Troublesome Trucks may be tricky to handle, but Thomas is confident they will get there on time. This deluxe set will help you relive stories from the Island of Sodor, or you can create your own railway adventures.

This ready-to-run train set includes:

- Thomas the Tank Engine™ with moving eyes
- Troublesome Truck #1 with ore load and international-style hook and loop couplers
- . Troublesome Truck #2 with ore load and international-style hook and loop couplers
- · Quarry Tower
- 47" x 38" oval of snap-fit E-Z Track® with 12 pieces of curved track, 1 piece of straight track, and 1 straight plug-in terminal rerailer
- · power pack and speed controller
- · illustrated instruction manual







Thomas Saves Santa's Sleigh

an E-Z Track® set

Item No. 00773 • Suggested price: \$279.00



Join Thomas on a magical adventure as he saves the day by bringing Santa Claus his trusty sleigh just in time for Christmas deliveries! Features Thomas with moving eyes, two festive freight cars including a Plank Wagon with Christmas Sleigh Load, "Naughty or Nice" Brake Van with Santa figure, and a full oval of snap-fit E-Z Track*.

This ready-to-run train set includes:

- Thomas the Tank Engine™ with plow, holiday hat, and moving eyes
- Plank Wagon with Christmas Sleigh and international-style hook and loop couplers
- "Naughty or Nice" Brake Van with Santa Figure and international-style hook and loop couplers
- 47" x 38" oval of snap-fit E-Z Track* with 12 pieces of curved track, 1 piece of straight track, and 1 plug-in terminal rerailer
- power pack and speed controller
- · illustrated instruction manual



THOMAS

























HO SCALE THOMAS & FRIENDS™ SEPARATE-SALE

Thomas and Percy are coming your way with dual-mode DCC Sound on Board. Bring your very own Island of Sodor to life on your DCC-controlled layout with some friendly whistles and chuffs (and a distinctive Peep Peep)!





THOMAS the TANK ENGINE™ with DCC SOUND ON BOARD

(and moving eyes)

Item No. 58501 • Suggested price: \$249.00 Performs best on 15" radius curves or greater.





PERCY the SMALL ENGINE with DCC SOUND ON BOARD

(and moving eyes)

Item No. 58502 • Suggested price: \$249.00 Performs best on 15" radius curves or greater.

Now you can hear Thomas' steam sounds! With an analog sound system including whistle, puffs, and steam exhaust upon stopping, this sound-equipped Thomas brings to life the sights and sounds of the Island of Sodor.



THOMAS the TANK ENGINE™ with SPEED-ACTIVATED ANALOG SOUND

(and moving eyes)

Item No. 58701 • Suggested price: \$185.00 Performs best on 15" radius curves or greater.



THOMAS the TANK ENGINE™ - LBSC 70

(with moving eyes)

Item No. 58739 • Suggested price: \$125.00 Performs best on 15" radius curves or greater.



THOMAS the TANK ENGINE™

(with moving eyes)

Item No. 58741 • Suggested price: \$125.00 Performs best on 15" radius curves or greater.



PERCY the SMALL ENGINE

(with moving eyes)

Item No. 58742 • Suggested price: \$125.00 Performs best on 15" radius curves or greater.



JAMES the RED ENGINE

(with moving eyes)

Item No. 58743 • Suggested price: \$155.00 Performs best on 18" radius curves or greater.



BUSY BEE JAMES

(with moving eyes)

Item No. 58821 • Suggested price: \$159.00 Performs best on 18" radius curves or greater.



ORIGIN JAMES

(with moving eyes)

Item No. 58822 • Suggested price: \$159.00 Performs best on 18" radius curves or greater.







HO SCALE THOMAS & FRIENDS™ SEPARATE-SALE (continued)



GORDON the EXPRESS ENGINE

(with moving eyes) Item No. 58744 • Suggested price: \$199.00 Performs best on 18" radius curves or greater.



HENRY the GREEN ENGINE

(with moving eyes) Item No. 58745 • Suggested price: \$189.00 Performs best on 18" radius curves or greater.



EDWARD

(with moving eyes) Item No. 58746 . Suggested price: \$189.00 Performs best on 18" radius curves or greater.



TOBY the TRAM ENGINE

(with moving eyes) Item No. 58747 . Suggested price: \$125.00 Performs best on 15" radius curves or greater.



EMILY

(with moving eyes) Item No. 58748 • Suggested price: \$165.00 Performs best on 18" radius curves or greater.



SPENCER

(with moving eyes) Item No. 58749 • Suggested price: \$209.00 Performs best on 18" radius curves or greater.



MAVIS

(with moving eyes) Item No. 58801 • Suggested price: \$121.00 Performs best on 15" radius curves or greater.



DIESEL

(with moving eyes) Item No. 58802 . Suggested price: \$145.00 Performs best on 15" radius curves or greater.



(with moving eyes) Item No. 58805 • Suggested price: \$136.00 Performs best on 15" radius curves or greater.



BEN

(with moving eyes) Item No. 58806 • Suggested price: \$136.00 Performs best on 15" radius curves or greater.



DONALD

(with moving eyes) Item No. 58807 . Suggested price: \$158.00 Performs best on 18" radius curves or greater.



DOUGLAS

(with moving eyes) Item No. 58808 • Suggested price: \$158.00 Performs best on 18" radius curves or greater.



HO SCALE THOMAS & FRIENDS™ SEPARATE-SALE (continued)



(with moving eyes) Item No. 58810 • Suggested price: \$155.00



(with moving eyes) Item No. 58815 • Suggested price: \$155.00 Performs best on 18" radius curves or greater. Performs best on 18" radius curves or greater.



(with moving eyes) Item No. 58816 • Suggested price: \$162.00 Performs best on 18" radius curves or greater.



PAXTON

(with moving eyes) Item No. 58817 • Suggested price: \$165.00 Performs best on 15" radius curves or greater.



GRUMPY DIESEL

(with moving eyes) Item No. 58818 • Suggested price: \$148.00



ROSIE - RED

(with moving eyes)

Item No. 58819 . Suggested price: \$162.00 Performs best on 15" radius curves or greater. Performs best on 18" radius curves or greater.



(with moving eyes) Item No. 58820 . Suggested price: \$169.00 Performs best on 18" radius curves or greater.



RYAN

(with moving eyes) Item No. 58823 • Suggested price: \$199.00



(with moving eyes; updated paint scheme) Item No. 58824 • Suggested price: \$172.00 Performs best on 18" radius curves or greater. Performs best on 18" radius curves or greater.



BEAU with OPERATING HEADLIGHT

(without moving eyes) Item No. 58825 • Suggested price: \$239.00 Performs best on 18" radius curves or greater.



REBECCA

(with moving eyes) Item No. 58826 • Suggested price: \$299.00 Performs best on 18" radius curves or greater.



STANLEY

(with moving eyes) Item No. 58827 . Suggested price: \$169.00 Performs best on 18" radius curves or greater.



SIDNEY

(with moving eyes; illustration shown) Item No. 58828 • Price to be announced Performs best on 18" radius curves or greater. Performs best on 18" radius curves or greater.



MAINLAND DIESEL

(with moving eyes; illustration shown) Item No. 58829 • Price to be announced



OPEN CARRIAGE - BLUE

Item No. 76029 • Suggested price: \$45.00









RED EXPRESS COMPOSITE COACH

Item No. 76030 • Suggested price: \$75.00



TOBY'S MUSEUM COACH

Item No. 76032 . Suggested price: \$50.00



GORDON'S EXPRESS COMPOSITE COACH

Item No. 76034 • Suggested price: \$75.00



RED EXPRESS BRAKE COACH

Item No. 76031 • Suggested price: \$75.00



TOBY'S MUSEUM BRAKE COACH

Item No. 76033 • Suggested price: \$50.00



GORDON'S EXPRESS BRAKE COACH

Item No. 76035 • Suggested price: \$75.00



RED COACH

Item No. 76038 • Suggested price: \$49.00



RED BRAKE COACH

Item No. 76039 • Suggested price: \$49.00



MAIL CAR - RED

Item No. 76040 • Suggested price: \$48.00



SPENCER'S SPECIAL COACH

Item No. 76041 • Suggested price: \$77.00



EMILY'S COACH



EMILY'S BRAKE COACH

Item No. 76042 • Suggested price: \$40.00 Item No. 76043 • Suggested price: \$40.00



ANNIE COACH

Item No. 76044 • Suggested price: \$37.00



CLARABEL COACH

Item No. 76045 • Suggested price: \$37.00









MINING WAGON with LOAD - BLUE Item No. 77001 • Suggested price: \$39.00



SODOR COAL CO. WAGON with LOAD Item No. 77002 • Suggested price: \$39.00



SODOR SCRAP CO. WAGON Item No. 77003 • Suggested price: \$37.00



SODOR LOGGING COMPANY FLAT WAGON with LOGS Item No. 77004 • Suggested price: \$52.00



SODOR DIESEL CO. TANKER Item No. 77008 • Suggested price: \$39.00



WATER TANKER Item No. 77009 • Suggested price: \$39.00



SPITEFUL BRAKE VAN Item No. 77010 • Suggested price: \$45.00



VENTILATED VAN - GREAT WESTERN Item No. 77011 • Suggested price: \$37.00



VENTILATED VAN SODOR FRUIT & VEGETABLE CO. Item No. 77012 • Suggested price: \$37.00



SODOR SALT WAGON Item No. 77014 • Suggested price: \$38.00



TROUBLESOME TRUCK #5 Item No. 77015 • Suggested price: \$39.00



GWR CATTLE WAGON



MAIL CAR - GREEN



TOAD BRAKE VAN Item No. 77016 • Suggested price: \$37.00 Item No. 77018 • Suggested price: \$44.00 Item No. 77019 • Suggested price: \$47.00



TROUBLESOME TRUCK #4 Item No. 77020 • Suggested price: \$34.00



TROUBLESOME TRUCK #3 Item No. 77025 • Suggested price: \$34.00



VENTILATED VAN Item No. 77026 • Suggested price: \$39.00











HENRIETTA Item No. 77028 • Suggested price: \$41.00



COAL WAGON with LOAD Item No. 77029 • Suggested price: \$43.00 Item No. 77033 • Suggested price: \$43.00



RASPBERRY SYRUP TANKER



OPEN WAGON - RED Item No. 77037 * Suggested price: \$39.00



OIL TANK Item No. 77038 • Suggested price: \$39.00



SODOR FUEL TANK Item No. 77039 • Suggested price: \$39.00



S. C. RUFFEY Item No. 77041 • Suggested price: \$39.00



TROUBLESOME TRUCK #1 Item No. 77046 Suggested price: \$34.00



TROUBLESOME TRUCK #2 Item No. 77047 Suggested price: \$34.00



TIDMOUTH MILK TANK Item No. 77048 Suggested price: \$39.00



TROUBLESOME TRUCK #6 Item No. 77401 • Suggested price: \$48.00



BOX VAN - EXPLOSIVES Item No. 77407 * Suggested price: \$40.00



VENTILATED VAN MR. JOLLY'S CHOCOLATE FACTORY Item No. 77408 • Suggested price: \$40.00



VENTILATED VAN **BRENDAM BAY** SHIPPING COMPANY Item No. 77409 Suggested price: \$40.00



MILK TANK Item No. 77410 Price to be announced







12 TON VAN -**TROUBLESOME TRUCK #7**

(illustration shown) Item No. 77411 • Price to be announced



12 TON VAN - GRAY Item No. 77412 • Suggested price: \$40.00



12 TON VAN - FUNFAIR BLUE Item No. 77413 • Suggested price: \$40.00

12 TON VAN - FUNFAIR RED



12 TON VAN - CHRISTMAS WREATH Item No. 77414 • Suggested price: \$40.00 Item No. 77415 • Suggested price: \$40.00



FLAT WAGON with DIESEL FUEL LOAD

(illustration shown) Item No. 77416 • Price to be announced



TAR TANK

(illustration shown) Item No. 77417 • Price to be announced



CHINA CLAY WAGON

(illustration shown) Item No. 77418 • Price to be announced



80TH ANNIVERSARY VAN - 1945

(illustration shown) Item No. 77419 • Price to be announced



80TH ANNIVERSARY VAN - RETRO LOGO

(illustration shown) Item No. 77420 • Price to be announced





Thomas & Friends™ Narrow Gauge



(runs on N Scale track; international-style hook and loop couplers)

Narrow Gauge Thomas & Friends™ products are HO models that operate on N scale track. Running from the main line at Crovan's Gate to the Blue Mountain slate quarry, the Narrow Gauge Skarloey Railway provides important transport for Sodor Mining.



NARROW GAUGE SKARLOEY

(die-cast construction) Item No. 58601 Suggested price: \$169.00 Performs best on 11.25" radius curves or greater.



NARROW GAUGE RUSTY

(die-cast construction) Item No. 58603 Suggested price: \$149.00 Performs best on 11.25" radius curves or greater.



NARROW GAUGE YELLOW RHENEAS

(die-cast construction) Item No. 58605 Suggested price: \$169.00 Performs best on 11.25" radius curves or greater.



NARROW GAUGE RHENEAS

(die-cast construction) Item No. 58602 Suggested price: \$169.00 Performs best on 11.25" radius curves or greater.



NARROW GAUGE PETER SAM

(die-cast construction) Item No. 58604 Suggested price: \$172.00 Performs best on 11.25" radius curves or greater.



NARROW GAUGE SIR HANDEL

(die-cast construction) Item No. 58606 Suggested price: \$175.00 Performs best on 11.25" radius curves or greater.





THOMAS & FRIENDS™ NARROW GAUGE ROLLING STOCK (continued) (runs on N Scale track; international-style hook and loop couplers)





NARROW GAUGE OPEN WAGON Item No. 77201 • Suggested price: \$69.00



NARROW GAUGE BLUE CARRIAGE Item No. 77204 • Suggested price: \$47.00



NARROW GAUGE RED CARRIAGE
Item No. 77205 • Suggested price: \$47.00



NARROW GAUGE BRAKE VAN - BLUE Item No. 77206 • Suggested price: \$47.00



NARROW GAUGE BRAKE VAN - RED Item No. 77207 • Suggested price: \$47.00



NARROW GAUGE BOX VAN - BLUE Item No. 77208 • Suggested price: \$47.00



NARROW GAUGE BOX VAN - RED Item No. 77209 • Suggested price: \$47.00



SLATE WAGON with LOAD #178 (load is removable) Item No. 77307 • Suggested price: \$37.00



NARROW GAUGE SLATE WAGON with LOAD #136 (load is removable) Item No. 77314 • Suggested price: \$37.00





THOMAS & FRIENDS™ NARROW GAUGE ROLLING STOCK (continued) (runs on N Scale track; international-style hook and loop couplers)





NARROW GAUGE SLATE WAGON WITH LOAD - TAN (load is removable)

Item No. 77315 • Suggested price: \$37.00



NARROW GAUGE SLATE WAGON with LOAD - BROWN

(load is removable)

Item No. 77316 • Suggested price: \$37.00



NARROW GAUGE SLATE WAGON with LOAD - OXIDE

(load is removable)

Item No. 77317 • Suggested price: \$37.00



NARROW GAUGE HIGH-SIDE WAGON - RED

Item No. 77304 Suggested price: \$39.00



NARROW GAUGE HIGH-SIDE WAGON - BROWN

Item No. 77305 Suggested price: \$39.00



NARROW GAUGE HIGH-SIDE WAGON - GREEN

Item No. 77306 Suggested price: \$39.00



NARROW GAUGE GONDOLA - OXIDE RED

Item No. 77308 Suggested price: \$34.00



NARROW GAUGE GONDOLA - DARK GRAY

Item No. 77309 Suggested price: \$34.00



NARROW GAUGE GONDOLA - LIGHT GRAY

Item No. 77310 Suggested price: \$34.00

NARROW GAUGE GUNPOWDER WAGON

(illustration shown)

D. FUSIT • Item No. 77311

GRAY • Item No. 77312 TAN • Item No. 77313

Suggested price: \$39.00 each







THOMAS & FRIENDS™ ACCESSORIES



JEREMY Item No. 42440 Suggested price: \$46.00



SIR TOPHAM HATT (3" H) Item No. 42443 Suggested price: \$22.50



SIR TOPHAM HATT'S CAR Item No. 42446 Suggested price: \$39,00



HAROLD the HELICOPTER Item No. 42441 Suggested price: \$33.00



CRANKY the CRANE (Manually operated crane swivels 360° with independently adjustable hook and boom.) Item No. 42444 Suggested price: \$64.00



Item No. 42442 Suggested price: \$33.00



(3.25" H) Item No. 42445 Suggested price: \$26.00



TERENCE the TRACTOR Item No. 42447 Suggested price: \$48.00



BULGY the BUS (illustration shown) Item No. 42450 • Suggested price: \$56.00



HOOK-AND-LOOP COUPLERS (3 pairs per pack)

Item No. 78979 • Suggested price: \$16.00

These couplers are compatible with many of our Thomas & Friends™ products and many European prototype models.





THOMAS & FRIENDS™





TIDMOUTH SHEDS with STEEL ALLOY E-Z TRACK®

Item No. 45230 • Suggested price: \$235.00

Designed to add to Item No. 46298 DCC-equipped Turntable - see E-Z Command® DCC section for more details,

Features include:

- 5 locomotive stalls
- 5 pieces of 9" straight track
- 5 track ends
- · 2 turntable sides
- · turntable operator cabin
- assembly required



HO SCALE THOMAS & FRIENDS™ FIGURES

HO/OO scale figure sets with removable bases.



THE HATT FAMILY Item No. 33301 • Suggested price: \$21.00



RAILWAY PERSONNEL Item No. 33302 • Suggested price: \$21.00 Item No. 33303 • Suggested price: \$23.00



TEACHER with SCHOOL CHILDREN



FARMER McCOLL, SHEEPDOG & SHEEP Item No. 33304 . Suggested price: \$21.00



FARMER TROTTER & PIGS



NARROW GAUGE PERSONNEL

Item No. 33305 • Suggested price: \$18.50 Item No. 33306 • Suggested price: \$21.00





STEEL ALLOY E-Z TRACK® MANUALLY OPERATED EUROPEAN UNCOUPLING TRACK

Item No. 44470 • Suggested price: \$20.00

Easily uncouple your Thomas & Friends™ trains or any European-style HO/OO rolling stock with our European Uncoupling Track, designed specifically for our E-Z Track® system.



RINGLING BROS. AND BARNUM & BAILEY™



Circus Spectacular

an E-Z Track® set with E-Z Mate® couplers

Item No. 00780 • Suggested price: \$279.00





Like a trapeze artist swinging forward in a graceful arc, the Circus Spectacular rounds the bend to spread the word that The Greatest Show on Earth" is back in town. Celebrating the relaunch of this American institution, the Circus Spectacular features an F7 diesel locomotive and three freight cars all finished in the dazzling new colors of the Ringling Bros. and Barnum & Bailey" Circus.

Features include:

- . EMD F7 diesel locomotive with operating headlight
- 50' plug-door boxcar
- 52' flatcar with container load
- · wide-vision caboose
- 47" x 38" oval of snap-fit E-Z Track[®] including 12 pieces of 18" radius curved track, 1 piece of straight track, and 1 plug-in terminal rerailer
- · power pack and speed controller
- · plug-in wiring
- · illustrated instructions

PER PART OF THE PA

©2025 Feld Entertainment, Inc.: RINGLING BPOS AND BARNUM & BAILEYM and THE GREATEST SHOW ON EARTH M are trademarks of and are used under acesse from Ringling Bros-Bernum & Bailey Combined Shows, Inc.

RINGLING BROS. and BARNUM & BAILEY™ SEPARATE SALE





USRA 0-6-0 STEAM LOCOMOTIVE with SHORT HAUL TENDER & OPERATING HEADLIGHT #24

Item No. 53702 • Suggested price: \$209.00



72' SMOOTH-SIDE GENERATOR CAR #63007

Item No. 14412 • Suggested price: \$86.00



SINGLE DOME TANK CAR - POPCORN BUTTER

(illustration shown)

Item No. 16618 . Price to be announced



85' SMOOTH-SIDE DINING "PIE" CAR with LIGHTED INTERIOR - RED UNIT #60012

Item No. 14807 • Suggested price: \$86.00



85' SMOOTH-SIDE DINING "PIE" CAR with LIGHTED INTERIOR - BLUE UNIT #63010

Item No. 14808 • Suggested price: \$86.00

RINGLING BROS. AND BARNUM & BAILEY™



RINGLING BROS. and BARNUM & BAILEY™ SEPARATE SALE (continued)



LION BOX CAR Item No. 16612 • Suggested price: \$42.00



FLATCAR with CONTAINERS #80701 Item No. 16615 • Suggested price: \$49.00



40' STOCK CAR - SILVER & RED
(illustration shown)
Item No. 16617 • Price to be announced



WIDE-VISION CABOOSE
Item No. 16614 • Suggested price: \$39.00



GIRAFFE BOX CAR Item No. 16616 • Suggested price: \$42.00



Φ2025 Feld Ententainment, Inc., RINGUNIS BROS, AND SARNUM & BAUEY™ and THE GREATEST SHOW ON EARTH™ are trademarks of LIEV™ and the control license from Ringling Bros.-Bamum 8 Bailey Combined Shows, Inc.



E-Z COMMAND® SOUND VALUE TRAIN SETS

Echo Valley Express with Digital Sound

an E-Z Track® set with E-Z Mate® couplers

Item No. 00825 . Suggested price: \$499.00

A whistle echoes through the walls of a deep valley as you hear the unmistakable chuffing of a classic steam locomotive approaching. The Echo Valley Express is steaming ahead with carloads of coal to fuel America's hungry furnaces. It features a DCC sound-equipped Alco 2-6-0 with a steam sound package that includes authentic prototypical chuff, short and long whistles, bell, air compressor, and blower-all in polyphonic 16-bit sound that you control with our E-Z Command® digital control system.



ONLINE

This digitally controlled train set with sound features:

- DCC sound-equipped Alco 2-6-0 steam locomotive with tender and operating headlight
- · gondola
- · quad hopper
- · off-set cupola caboose
- E-Z Command® Plus Control Center with wall pack and plug-in wiring
- · body-mounted E-Z Mate® couplers

- 56" x 38" oval of snap-fit nickel silver E-Z Track* including 12 pieces of curved track, 3 pieces of straight track, and 1 plug-in terminal rerailer
- illustrated instruction manual

Thunder Chief with Digital Sound

an E-Z Track® set with E-Z Mate® couplers

Item No. 00826 • Suggested price: \$499.00

With the roar of its mighty motor and a blast of its horn, the *Thunder Chief* announces its arrival. Commanding the attention of one and all, there is no missing the excitement of the *Thunder Chief* storming into the station. This set features a DCC sound-equipped F7-A locomotive with a diesel sound package that includes prototypical prime mover, 3 air horns, and bell–all in polyphonic 16-bit sound that you control with our *E-Z Command®* digital control system.







This digitally controlled train set with sound features:

- DCC sound-equipped F7-A diesel locomotive with operating headlight
- 40' boxcar
- three-dome tank car

- off-set cupola caboose
- E-Z Command® Plus Control Center with wall pack and plug-in wiring
- · body-mounted E-Z Mate* couplers
- 56" x 38" oval of snap-fit nickel silver E-Z Track* including 12 pieces of curved track, 3 pieces of straight track, and 1 plug-in terminal rerailer
- · illustrated instruction manual

E-Z COMMAND® SOUND VALUE TRAIN SETS











Acela® Set

an E-Z Track® set

Item No. 01205 • Suggested price: \$699.00

The high-speed passenger train that revolutionized U.S. rail travel is now available with a paint scheme that includes updated logo graphics, new car and locomotive numbers, and WiFi symbols. Also updated are warm white headlights and ditch lights. As an official Amtrak® licensee of the Acela® train, we're proud to present this DCC-equipped* model in our award-winning Spectrum® line. Our Acela® features dual locomotives (one powered, one non-powered) that can reach scale speeds of 150 mph. The Acela® set comes complete with first-class passenger car; end business class passenger car; Café Acela® car; 22" radius, 81" x 45" oval of nickel silver E-Z Track"; power pack and speed controller; and illustrated instructions.

Bachmann E-Z Command Plus or other NMRAcompliant digital control system required for DCC operation. An analog controller is included with this set for standard DC operation.



Locomotive features:

- · DCC-equipped for speed, direction, and lighting
- interior selector switch for choice
- between rail and pantograph operation
- · die-cast gear towers and chassis
- precision motor
- working directional headlights, ditch lights, and markers (warm white and red)
- operating doors



OFFICIAL

LICENSEE





Digital Commander

an E-Z Track® set with E-Z Mate® couplers

Item No. 00501 • Suggested price: \$595.00

ON BOARD





The Digital Commander has everything you need to get started in digital model railroading in one ready-to-run set! It includes our exclusive, easy-to-use E-Z Command* Plus digital system that lets you independently control the speed, direction, and lighting of two decoder-equipped locomotives. Take control of your own freight rail empire with the Digital Commander!

This digitally controlled train set features:

- · DCC-equipped EMD GP40 locomotive with operating headlight
- DCC-equipped EMD FT-A locomotive with operating headlight
- plug-door boxcar
- open quad hopper
- wide-vision caboose
- · E-Z Command Plus Control Center with wall pack and plug-in wiring
- body-mounted E-Z Mate® couplers
- 56" x 38" oval of nickel silver E-Z Track*, including 12 pieces curved track, 4 pieces straight track, 1 terminal rerailer, 1 manual turnout – left, under-track magnet with brakeman figure, and 1 Hayes bumper
- · illustrated instruction manual



















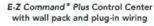






 finescale interior detail, including passenger seats and tables







Simultaneous control of speed, direction, and lighting for realistic ACTION and FUN!

Amtrak[®] Acela[®] II Set

an E-Z Track® set, ready for DCC and Sound Installation

Item No. 01206 • Suggested price: \$799.00





Concrete Tie E-Z Track®

Launched in 2000, the Amtrak* Acela* made history as the first high-speed train service in North America, running between Washington D.C., New York City, and Boston at speeds upwards of 150MPH. Now, just over 20 years later, the Acela* service continues to push the envelope for speed and modernity in the Northeast with the development of a new generation of hi-tech trains from Alstom. The Bachmann Amtrak* Acela* II Train Set features two locomotives (one powered, one non-powered), ready-to-run with analog control and speaker-equipped for upgrading to sound and DCC, a First Class passenger car, Cafe Car, and Business Class Quiet Car. Also included is an 81" x 45" oval of snap-fit nickel silver E-Z Track* with concrete ties, power pack and speed controller, and illustrated instructions.

Locomotive features:

- powered sound-and-DCC-ready locomotive
- non-powered locomotive with functioning lights
- precision motor
- · working directional LED headlights and marker lights
- · operating ditch lights and number board lights
- selector switch for choice between rail and pantograph operation

Passenger Car features:

- · fully furnished interiors
- LED interior lighting
- · prototypical details per car
- articulated coupling system



Amtrak® City Sprinter

an E-Z Track[®] set with E-Z Mate[®] couplers, ready for DCC and Sound Installation

Item No. 00772 • Suggested price: \$629.00



Recreate the thrill of high-speed electric passenger railroading with the new Amtrak® City Sprinter HO scale train set. Take control of the Siemens ACS-64 electric locomotive and three lighted Amfleet passenger cars as you rush passengers between destinations along the famous Northeast Corridor. This set features an ACS-64 electric locomotive, ready-to-run with analog control and speaker-equipped for upgrading to sound and DCC, an oval of E-Z Track® with concrete ties and broad 22" radius curves for modern, high-speed operation, speed controller, and a wall power pack.





















*Additional separate-sale cars for the Acela® II set are available in the HO rolling stock section.





Amtrak, Acela, and the respective logos are registered service marks of the National Railroad Passenger Corporation.

This ready-to-run train set includes:

- sound and DCC-ready Siemens ACS-64 electric locomotive
- · Phase VI Business Class Amfleet® I passenger car with marker lights and lighted interior
- 2 Phase VI Coach Class Amfleet® I passenger cars with marker lights and lighted interiors
- 81" x 45" oval of snap-fit nickel silver E-Z Track® with concrete ties, including 16 pieces of 22" radius curved track, 7 pieces of straight track, and 1 plug-in terminal rerailer
- · power pack and speed controller
- illustrated instruction manual

Locomotive features:

- · speaker equipped and ready for DCC decoder installation (sold separately)
- precision motor
- · working directional headlights, ditch lights, and markers
- · selection switch for track or pantograph operation
- · body-mounted E-Z Mate® couplers

Passenger Car features:

- · detailed, lighted interiors
- · Phase VI Amtrak® livery
- · body-mounted E-Z Mate® couplers
- · blackened metal RP25 wheels



PLUG & PLAY ACS-64 DCC & SOUND DECODER

Item No. 44960 • Suggested Price: \$139.00 Adds DCC with CD-quality 16-bit 44,100Hz TCS WOWSound® when plugged into the decoder socket on the ACS-64 locomotive included in this set.





Scout Elf Express

an E-Z Track® set with E-Z Mate® couplers

Item No. 00779 • Suggested price: \$349.00

Searching for festive The Elf on the Shelf* fun? Find it on board the Scout Elf Express. Join your favorite Scout Elves for an unforgettable ride to the North Pole with a steam locomotive featuring an operating headlight and smoke, three festive freight cars, and World's Smallest® The Elf on the Shelf® Scout Elf figure. Next stop; Christmas magic!

Features include:

- 0-6-0 steam locomotive with operating headlight, smoke, and coal tender
- three freight cars festively decorated with Christmas colors and Scout Elf figures including a gondola, boxcar with opening doors, and "bobber" caboose
- · World's Smallest® The Elf on the Shelf® Scout Elf figure
- 47" x 38" oval of snap-fit E-Z Track" including 12 pieces of 18" radius curved track, 1 piece of straight track, and 1 plug-in terminal rerailer
- · power pack and speed controller
- · plug-in wiring
- · illustrated instructions







elfontheshelf.com ®/TM/© 2025 CCA and B, LLC d/b/a

World's Smallest® The Elf on the Shell® figure used with permission from Super Impulse.

Norman Rockwell Christmas Express

an E-Z Track® set with E-Z Mate® couplers

Item No. 00774 • Suggested price: \$325.00

Glide through a winter wonderland with this festive tribute to Norman Rockwell, one of America's most iconic artists. Featuring a classic 0-6-0 steam locomotive with operating headlight, old-time combine, 50' boxcar, and bobber caboose, this set depicts several joyful illustrations from the Norman Rockwell collection, including Santa checking his list, children riding a sled, and a classic Christmas depiction of Stockbridge Main Street, Rockwell's Massachusetts home town.

- 0-6-0 steam locomotive with short-haul tender and operating headlight
- old-time combine
- 50' smooth-side boxcar
- bobber caboose
- · body-mounted E-Z Mate® couplers
- 47" x 38" oval of snap-fit E-Z Track including 12 pieces of curved track, 1 piece of straight track, and 1 plug-in terminal rerailer
- · power pack and speed controller
- illustrated instruction manual









Norman Rockwell



North Pole Express

an E-Z Track® set with E-Z Mate® couplers

Item No. 00751 • Suggested price: \$369.00

All aboard for a Christmas adventure! Signaling with a puff of smoke from its stack and a flash of its headlight, the North Pole locomotive is ready to pull its handsome blue cars around the world. Next stop, Santa's Workshop! The North Pole Express is eager to transport passengers on the holiday trip of a lifetime.

This ready-to-run train set includes:

- 2-6-2 steam locomotive with operating headlight, smoke, and tender
- · heavyweight coach
- · heavyweight observation car
- 63" x 45" oval of snap-fit E-Z Track* including 16 pieces of 22" radius curved track, 3 pieces of straight track, and 1 plug-in terminal rerailer
- · power pack and speed controller
- illustrated instruction manual



Jingle Bell Express

an E-Z Track® set with E-Z Mate® couplers

Item No. 00724 • Suggested price: \$319.00

The Jingle Bell Express rushes last-minute wishes from the North Pole to homes around the world. Decked out in red and green and carrying a sweet cargo of holiday treats, the Jingle Bell Express will deliver merry dreams around your Christmas tree for years to come.

- 0-6-0 steam locomotive with operating headlight and coal tender
- single-dome tank car
- boxcar
- quad hopper
- off-set cupola caboose
- · body-mounted E-Z Mate* couplers
- 47" x 38" oval of snap-fit E-Z Track*, including 12 pieces of curved track,
 1 piece of straight track, and 1 plug-in terminal rerailer
- · power pack and speed controller
- illustrated instruction manual























Norman Rockwell Freedom Train

an E-Z Track® set with E-Z Mate® couplers

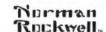
Item No. 00767 • Suggested price: \$399.00

Bachmann is proud to honor one of America's most beloved artists, Norman Rockwell, with the Norman Rockwell Freedom Train. In 1941, U.S. President Franklin D. Roosevelt addressed Congress with his hopes for America after World War II, emphasizing a vision of four basic freedoms: freedom of speech, freedom of worship, freedom from want, and freedom from fear. Rockwell painted each of these freedoms as part of his desire to do more for the war effort, naming the series the Four Freedoms. This artwork would help elevate Rockwell to an icon of American culture after being printed in

The Saturday Evening Post. In May of 1943, Rockwell joined a combined campaign by the Post and U.S. Department of the Treasury to sell war bonds and stamps through a travelling rail exhibit. Every citizen who bought war bonds through the campaign received printed copies of the Four Freedoms in return. The Freedom Train, adorned in a patriotic red, white, and blue paint scheme, rode the rails from September of 1947 to January of 1949 to 16 U.S. cities highlighting American heritage and the importance of preserving important American documents. 133 items in total were featured on the train, including Rockwell's

Four Freedoms and original versions of the United States Constitution and Declaration of Independence. The classic artwork's next stop is is your HO scale layout, where Bachmann's Norman Rockwell Freedom Train embodies the same hopeful message of its namesake.





Courtesy of the Norman Rockwell Family Agenc



Boy Scouts of America® BSA® All American

an E-Z Track® set with E-Z Mate® couplers

Item No. 00775 • Suggested price: \$279.00

Celebrate the past and look to the future of the Boy Scouts of America® with the Bachmann BSA® All American train set! Featuring an iconic F7-A diesel locomotive, two vibrantly painted freight cars with classic Joseph Csatari BSA® artwork, and a stylish blue caboose, this set is the perfect gift for any scout. Prepare for a lifelong adventure in model railroading with the BSA® All American train set!

- EMD F7-A diesel locomotive with operating headlight
- 40' quad hopper with removable coal load and Joseph Csatari illustration
- · 40' boxcar with Joseph Csatari illustrations
- off-set cupola caboose
- 47" x 38" oval of snap-fit E-Z Track® including 12 pieces of curved track, 1 piece of straight track,
- and 1 plug-in terminal rerailer
- · power pack and speed controller
- illustrated instruction manual



*Freedom of Speech," "Freedom of Worship," "Freedom from Want," "Freedom from Fear" SEPS. Licensed by Curtis Licensing, Indianapolis, IN. All rights reserved.





FREEDOM OF SPEECH



FREEDOM OF WORSHIP



FREEDOM FROM WANT



FREEDOM FROM FEAR



This ready-to-run train set includes:

- F7 diesel locomotive with operating headlight
- · smooth-side baggage car with metal wheels
- · wide-vision caboose with metal wheels
- 54" x 45" oval of snap-fit E-Z Track® including 16 pieces of 22" radius curved track, one piece of straight track, and one straight terminal rerailer
- · power pack and speed controller
- · illustrated instruction manual







with Plug-In Wiring



Boy Scouts of America®, the Corporate Emblem, Pinewood Derby™, Merit Badge Designs and Prepared. For Life.® are either registered trademarks or trademarks of the Boy Scouts of America in the United States and/or other countries. Manufactured under license from the Boy Scouts of America. All rights reserved.









McKinley Explorer

an E-Z Track® set with E-Z Mate® couplers



Item No. 00783 . Suggested price: \$369.00

Alaska is one of the world's most exciting destinations to explore by rail. On the McKinley Explorer, passengers are treated to breathtaking views of the Alaskan wilderness in special Ultra-Dome cars. Manufactured by the Colorado Railcar Company, and named after Alaskan rivers, these luxurious cars offer panoramic views and premier comfort for all on board. At 18 feet 2 inches tall and 89 feet long, these are the largest dome cars currently operating in North America. This set represents the latest example of this iconic train, featuring an all-new paint scheme on the passenger cars and updated Alaska Railroad colors on the locomotive. Get on board to begin your Alaskan adventure with the new McKinley Explorer.

This ready-to-run train set includes:

- . EMD GP40 locomotive with directional headlights
- Two 89' Colorado Railcar Ultra-Dome passenger cars (Eklutna and Talkeetna)
- · Body-mounted E-Z Mate® couplers
- 63" x 45" oval of snap-fit E-Z Track® including 16 pieces of 22" radius curved track, 3 pieces straight track, and 1 plug-in terminal rerailer
- · Power pack and speed controller
- Illustrated instruction manual



Denali Express

an E-Z Track® set with E-Z Mate® couplers

Item No. 00784 • Suggested price: \$369.00



Navigating some of America's most dramatic scenery, the Princess Cruises* Denali Express transports tourists and nature lovers alike over the historic Alaska Railroad. Operating between Anchorage and Fairbanks, the Denali Express gives cruise passengers a chance to see the Alaskan wilderness up close, with opportunities to witness bears, moose, Dall sheep, and bald eagles in their natural habitat of Denali National Park from the comfort of specially designed Vista-Dome railcars. Updated to reflect the latest paint scheme worn by both the Alaska Railroad locomotives and Denali Express cars, this set arrives with an EMD GP40 locomotive, two Ultra-Dome passenger cars, and a complete oval of Bachmann E-Z Track*. Climb aboard to begin your Alaskan adventure with Princess Cruises* and Bachmann Trains!

- . EMD GP40 diesel locomotive with operating headlight
- · Two Ultra-Dome passenger cars with full interiors
- Body-mounted E-Z Mate® couplers
- 63" x 45" oval of snap-fit E-Z Track® including 16 pieces of 22" radius curved track, 3 pieces of straight track, and 1 straight plug-in terminal rerailer
- · Power pack and speed controller
- · Illustrated instruction manual





















Daylight Special

an E-Z Track® set with E-Z Mate® couplers

Item No. 00776 • Suggested price: \$549.00

There are few paint schemes more iconic in railroad history than the Southern Pacific™ Daylight livery. Bringing vibrant tones of orange, white, and red to the rails of the Pacific Coast, the Daylight streamliners operated express services between Los Angeles and San Francisco, while locomotives carrying the same scheme could also be found across Southern Pacific™ rails, from Portland, Oregon, to New Orleans, Louisiana. Relive the golden age of western streamlined steam with the Daylight Special, featuring a powerful GS-4 4-8-4 steam locomotive with smoke, and three classic smooth-side passenger cars.

This ready-to-run train set includes:

- Southern Pacific™ GS-4 4-8-4 steam locomotive with smoke and operating headlight
- 72' smooth-side baggage car
- . 85' smooth-side coach with lighted interior
- 85' smooth-side observation car with lighted interior
- 81" x 45" oval of snap-fit E-Z Tracke including 16 pieces of 22" radius curved track, 7 pieces of straight track, and 1 plug-in terminal rerailer
- · power pack and speed controller
- · illustrated instruction manual



Track King

an E-Z Track® set with E-Z Mate® couplers

Item No. 00766 • Suggested price: \$369.00

You'll be sure to rule the rails on any layout with Bachmann's Track King train set. Headed by a GP40 locomotive in Union Pacific's* Armour Yellow paint scheme, you will easily conquer any freight job you face. Start building your HO railroading empire with the Track King!

- EMD GP40 diesel locomotive with operating headlight
- · flatcar
- 40' boxcar
- · single-dome tank car
- · off-set cupola caboose
- 47" x 38" oval of snap-fit E-Z Track® including 12 pieces of curved track, 1 piece of straight track, and 1 plug-in terminal rerailer
- power pack and speed controller
- · illustrated instruction manual













Chattanooga

an E-Z Track® set with E-Z Mate® couplers

Item No. 00626 . Suggested price: \$329.00

Capturing all the energy and excitement of train travel is the Chattanooga. Named for the famous Nashville, Chattanooga & St. Louis Railroad, this 155-piece set includes all the miniature people, buildings, and structures you'll need to recreate the romance of the steam era.

This ready-to-run train set includes:

- 0-6-0 steam locomotive and tender with operating smoke and headlight
- plug-door boxcar
- · open quad hopper
- · single-dome tank car



- · off-set cupola caboose
- body-mounted E-Z Mate® couplers
 47" x 38" oval of snap-fit E-Z Track®,
- 4/" x 38" oval of snap-fit E-2 Track", including 12 pieces of curved track, 1 piece of straight track, and 1 plug-in terminal rerailer
- suburban station

- signal bridge
- · 48 railroad and street signs
- 36 telephone poles
- 48 assorted figures
- · power pack and speed controller
- · illustrated instruction manual



Rail Chief

an E-Z Track® set with E-Z Mate® couplers

Item No. 00706 • Suggested price: \$329.00

You will command the rails with our striking *Rail Chief* set. Complete with miniature people and a signal bridge, this 130-piece set will let you oversee your own detailed railroading empire.

- EMD GP40 diesel locomotive with operating headlight
- · open quad hopper
- · gondola
- steel reefer
- off-set cupola caboose
- · body-mounted E-Z Mate® couplers
- 47" x 38" oval of snap-fit E-Z Track*, including
 12 pieces curved track, 1 piece of straight track, and
 1 plug-in terminal rerailer
- · signal bridge
- · 36 miniature figures
- 24 telephone poles
- 48 railroad and street signs
- power pack and speed controller
- illustrated instruction manual





















































Pacific Flyer

an E-Z Track® set with E-Z Mate® couplers

Item No. 00692 • Suggested price: \$209.00

Assembly and breakdown of trains in the railway yard is tough work, but this 0-6-0 steam switcher is ready to get the job done. Assemble your consist, clear the yard and move your freight to its final destination with the Pacific Flyer!





This ready-to-run train set includes:

- 0-6-0 steam locomotive with operating headlight and tender
- · gondola
- boxcar
- · off-set cupola caboose
- · body-mounted E-Z Mate® couplers
- 36" circle of snap-fit E-Z Track[®] including 11 pieces of curved track and 1 curved plug-in terminal rerailer
- power pack and speed controller
- · illustrated instruction manual



Coastliner

an E-Z Track® set with E-Z Mate® couplers

Item No. 00734 • Suggested price: \$285.00

From southern seashores to northern ports, rail transport keeps freight moving and American factories humming. With its distinctive engine and cars displaying the modern CSX® paint scheme, the *Coastliner* is proud to ride the busy rails of the Eastern seaboard.





- EMD GP40 diesel locomotive with operating headlight
- · two flatcars with container loads
- · wide-vision caboose
- · body-mounted E-Z Mate® couplers
- 36" circle of snap-fit E-Z Track*, including 11 pieces curved track and 1 curved plug-in terminal rerailer
- power pack and speed controller
- · illustrated instruction manual











Thoroughbred

an E-Z Track® set with E-Z Mate® couplers

Item No. 00691 . Suggested price: \$189.00

Wheels rumble like the pounding of hooves as this iron horse rounds the bend. Hauling freight with the ease and grace of a champion, the *Thoroughbred* delivers fun and adventure to your stable of trains.

PACKAGE



This ready-to-run train set includes:

- F7 diesel locomotive with operating headlight
- · open quad hopper
- gondola
- wide-vision caboose
- · body-mounted E-Z Mate® couplers
- 47" x 38" oval of snap-fit E-Z Track* including 12 pieces of curved track, 1 piece of straight track, and 1 plug-in terminal rerailer
- · power pack and speed controller
- · illustrated instruction manual



Durango & Silverton

an E-Z Track® set with E-Z Mate® couplers

Item No. 00710 • Suggested price: \$399.00

Once part of a vast network of Colorado narrow gauge railroads, the *Durango & Silverton* today offers one of the most spectacular steam-powered excursions in the United States, transporting passengers through the majestic canyons, forests, and pioneer towns of the Rocky Mountains. Our *Durango & Silverton* set pays tribute to this iconic railroad, allowing you to recreate the excitement of steam-hauled passenger railroading in HO scale.





- · DCC-ready 2-8-0 locomotive and tender with operating headlight
- factory-installed 8-pin socket for DCC decoder installation of your choice
- open excursion car
- · old-time combine
- · old-time coach
- 47" x 38" oval of snap-fit E-Z Track* including 12 pieces of curved track, 1 piece of straight track, and 1 plug-in terminal rerailer
- · power pack and speed controller
- · illustrated instruction manual

















Yard Master

an E-Z Track® set with E-Z Mate® couplers

Item No. 00761 • Suggested price: \$199.00





The power of a steam engine is guaranteed to be what you need to master any rail yard shunting job with ease. An 0-6-0 locomotive with Union Pacific's distinctive greyhound color scheme and slope tender sends a puff of smoke skyward as it prepares to position rolling stock for pickups, much like a game of strategy. Plan your moves, assemble a consist, and send freight on its way with the Yard Master!

This ready-to-run train set includes:

- USRA 0-6-0 steam locomotive with operating headlight, smoke, and slope tender
- · gondola
- off-set cupola caboose
- . body-mounted E-Z Mate® couplers
- 36" circle of snap-fit E-Z Track*, including 11 pieces curved track and 1 curved plug-in terminal rerailer
- · power pack and speed controller
- · illustrated instruction manual



Chessie Special

an E-Z Track® set with E-Z Mate® couplers

Item No. 00750 . Suggested price: \$319.00

Born in the rich coal fields of western Virginia, the Chesapeake & Ohio® Railroad went on to cross the Blue Ridge and Allegheny Mountains to range over the Ohio Valley and serve 10 states. Our Chessie Special ready-to-run train forges ahead with essential freight required to fuel the growth and prosperity of Chicago, Cincinnati, Toledo, and many other Midwestern cities.

- USRA 0-6-0 locomotive with operating headlight and tender
- stock car
- three-dome tank car
 gondola
- off-set cupola caboose
- body-mounted E-Z Mate® couplers
- 47" x 38" oval of snap-fit E-Z Track® including
 12 pieces of curved track, 1 piece of straight track, and
- 1 plug-in terminal rerailer
- power pack and speed controller
- · illustrated instruction manual











Santa Fe Flyer

an E-Z Track® set with E-Z Mate® couplers

Item No. 00647 • Suggested price: \$189.00



Hauling freight across the deserts, mountains, and cities of the American landscape is the Santa Fe Flyer. Powered by a mighty Santa Fe FT diesel locomotive with its distinctive "Warbonnet" paint scheme, this sleek and powerful train deftly handles the ever-changing terrain of the Southwestern United States.

This ready-to-run train set includes:

- EMD FT diesel locomotive with operating headlight
- · open quad hopper
- gondola
- · off-set cupola caboose
- body-mounted E-Z Mate® couplers
- 36" circle of snap-fit E-Z Track® including
 11 pieces of curved track and 1 curved plug-in terminal rerailer
- · power pack and speed controller
- illustrated instruction manual

The FT diesel locomotive in this set has a die-cast chassis and eight wheel drive.











































Overland Limited

an E-Z Track® set with E-Z Mate® couplers

Item No. 00614 • Suggested price: \$499.00

The biggest and the best for serious railroad enthusiasts. From a powerful 4-8-4 steam locomotive, to an impressive consist of nine cars, this set has it all! The Overland Limited comes complete with Bachmann's exclusive E-Z Track® snap-fit track and roadbed system.

- · Union Pacific® 4-8-4 steam locomotive and tender with operating smoke and headlight
- · grain car
- · three-dome tank car







with Plug-In Wiring



- · open quad hopper
- two plug-door boxcars
- · wood stock car
- · wide-vision caboose
- · body-mounted E-Z Mate® couplers
- 63" x 54" oval of snap-fit E-Z Track® with 16 pieces of 22" radius curved track, 5 pieces of straight track, and 1 plug-in terminal rerailer
- · power pack and speed controller
- illustrated instruction manual

BALDWIN EM-1 2-8-8-4 (SOUNDTRAXX® TSUNAMI2" DCC SOUND EQUIPPED)

Performs best on 22" radius curves or greater.



Price to be announced

Based on the Yellowstone design, the EM-1 was developed by the Baldwin Locomotive Works for hauling coal across the Alleghenies on the Baltimore & Ohio® Pittsburgh Division. A latecomer in steam, the massive, articulated design was the result of wartime restrictions on the construction of more technically advanced diesel locomotives. Between 1944 and 1945. thirty of these behemoths were delivered, lasting in service for just 15 years. During this period they would see operation not only on coal trains, but on mixed freights, mail, and express passenger services (thanks to being fitted with roller bearings). In later years, they could be found west of the Alleghenies hauling lake-bound coal trains, while some of their final duties included fan trips in the late 1950s. Despite at least one being earmarked for preservation, all were scrapped in the early 1960s, bringing the era of big steam on the B&O" to a close. Making its grand return to Bachmann's HO Scale Spectrum® line, the head-turning EM-1 arrives in 2025, now with thunderous Soundtraxx® Tsunami2™ DCC and sound. ensuring the legacy of these mighty machines lives on - if only in scale size.

Features include:

- · Soundtraxx® Tsunami2™ DCC sound-equipped
- Dual-mode NMRA-compliant decoder for DCC and analog operation
- · Soft-white LED directional headlight and tender backup light
- · Precision motor with brass flywheel
- · Die-cast chassis
- Prototypical articulated construction with metal drivers
- · Separately applied handrails, stanchions, piping, smokebox herald, and more
- · Magnetically operated E-Z Mate® Mark II couplers
- Blackened metal wheels with RP25 contours

- Chuffinity[™] technology for prototypical load-based chuff intensity
- · dual-mode NMRA-compliant decoder for use on digital (DCC) or analog (DC) systems
- LED directional headlights with Rule 17 dimming
- die-cast frame and boiler
- Boxpok or Scullin drivers per prototype
- magnetically operated E-Z Mate[®] Mark II couplers









(early large dome) Item No. 80801







BALTIMORE & OHIO® #7609 (early large dome) Item No. 80802



BALTIMORE & OHIO® #7622

(later small dome) Item No. 80803



BALTIMORE & OHIO® #7626 (later small dome) Item No. 80804

K4 4-6-2 PACIFIC STEAM LOCOMOTIVE (TCS WOWSOUND® EQUIPPED)

Performs best on 22" radius curves or greater.

Suggested price: \$599.00 each



The Pennsylvania Railroad's K4 4-6-2 locomotive, originally produced for passenger service, was considered the premier steam engine of the PRR system until the end of steam service in 1957. Quickly recognized for its ruggedness and reliability, the locomotive was one of the few used for both passenger and freight service throughout the PRR system. Known as Pennsylvania's state steam locomotive since 1987, our model is offered with a TCS WOWSound* CD-quality 16-bit 44,100Hz decoder with Audio Assist® for easy programming without CVs, as well as a Keep-Alive® device for uninterrupted operation, even over dirty track. The K4 arrives factory-set for maximum realism with a steam locomotive sound package that includes whistle, bell, blow down, cylinder cocks, water fill, coupler close and release, brake application and release, momentum, grade-crossing quill, departing and arriving station announcements, and more.

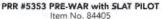
Additional features include:

- DCC sound-equipped for sound, speed, direction. and lighting control
- true CD-quality audio in 16-bit 44,100Hz sound
- Keep-Alive® device that keeps your engine running during power interruptions due to dirty track or loss of electrical contact
- voice-guided Audio Assist[®] programming tool for easy set-up of almost all decoder functionality
- · dual-mode, NMRA-compliant decoder
- precision motor



- · load-based chuff intensity with Chuffinity[™] technology
- · operating headlight
- · all-metal chassis and die-cast trailing truck
- blackened-metal wheels with RP25 contours
- blackened-metal siderods
- · painted engineer and fireman figures
- · separately applied parts, including injectors, pump. and piping
- · metal cut levers
- E-Z Mate® Mark II couplers, front and rear











PRR #5492 PRE-WAR with SLAT PILOT Item No. 84406



PRR #3747 POST-WAR with MODERN PILOT

Item No. 84408







DREYFUSS STREAMLINED HUDSON (TCS WOWSOUND® DCC EQUIPPED)

Performs best on 22" radius curves or greater.

Suggested price: \$549.00 each



Entering service in 1938, the Streamlined Hudson was one of several locomotives that would come to define the Art Deco period of design. While the locomotive remained mechanically identical to previous, non-streamlined Hudsons, the styling by industrial designer Henry Dreyfuss updated the external cladding to rival the modern appearance of its early-diesel peers. The locomotive and matching passenger car sets were primarily used on the prestigious 20th Century Limited between New York and Chicago until being phased out in favor of diesel power in 1945. The Bachmann Dreyfuss Streamlined Hudson arrives with all of the authentic and interactive features found on the standard J3a Hudson, including dual-mode TCS WOWSound® DCC with CD-quality audio, a Keep Alive® device for uninterrupted performance, and Chuffinity® technology for prototypical load-based chuff intensity.

Features include:

- DCC equipped for sound, speed, direction, and lighting control
- TCS true CD-quality audio in 16-bit 44,100Hz sound
- Keep-Alive® device that keeps your engine running during power interruptions due to dirty track or loss of electrical contact
- voice-guided Audio Assist* programming tool for easy setup of almost all decoder functionality
- Chuffinity™ technology for prototypical load-based chuff intensity
- dual-mode NMRA-compliant decoder for use on digital (DCC) or analog (DC) systems
- LED directional headlights with Rule 17 dimming
- · die-cast frame and boiler
- Boxpok or Scullin drivers per prototype
- magnetically operated E-Z Mate® Mark II couplers









NEW YORK CENTRAL #5445 (Boxpok drivers; 1938 scheme) Item No. 56601



NEW YORK CENTRAL #5448 (Boxpok drivers; 1940 scheme) Item No. 56602



NEW YORK CENTRAL #5450 (Scullin drivers; 1938 scheme) Item No. 56603



NEW YORK CENTRAL #5452 (Scullin drivers; 1940 scheme) Item No. 56604

Separate-sale Smooth-Side Passenger Cars in the 1938 20th Century Limited scheme are available in the HO rolling stock section as follows:

Item No. 14407 - New York Central Baggage Car #5017

Item No. 14216 - New York Central Coach - City of Chicago Item No. 14217 - New York Central Coach - City of Rochester

Item No. 14809 - New York Central Dining Car #685

Item No. 14313 - New York Central Observation Car - Manhattan Island



NEW YORK CENTRAL 4-6-4 J-3a HUDSON (TCS DCC WOWSOUND® EQUIPPED)

Performs best on 22" radius curves or greater.

Suggested price: \$509.00 each

As the demand for rail travel increased in the 1920s, the need for faster, more powerful locomotives to pull the 20th Century Limited and other express services along the New York Central's Water Level Route become clear. The solution was delivered by the American Locomotive Company in 1927, as the 4-6-4 Hudson entered service alongside its namesake Hudson River. The type quickly became a symbol of both the New York Central and fast, luxury rail travel. Factory-set for maximum realism and equipped with a TCS WOWSound® CD-quality 16-bit 44,100Hz decoder with Audio Assist[®], the Hudson arrives with a steam locomotive sound package that features user-definable whistle options, bell, blowdown, cylinder cocks, water fill, coupler close and release, brake application and release, momentum, grade crossing quill, station announcements, and more.













Additional features include:

- DCC sound-equipped for sound, speed, direction, and lighting control
- true CD-quality audio in 16-bit 44,100Hz sound
- · Keep-Alive* device that keeps your engine running during power interruptions due to dirty track or loss of electrical contact
- voice-guided Audio Assist® programming tool for easy set-up of almost all decoder functionality
- · dual-mode NMRA-compliant decoder for use on digital (DCC) or analog (DC) systems
- · load-based chuff intensity with Chuffinity™ technology
- · precision motor
- · all-metal chassis
- · operating directional headlight and reverse light
- blackened metal side rods
- · blackened metal wheels with RP25 contours
- E-Z Mate® Mark II couplers on the front and rear



NEW YORK CENTRAL #5407

(as delivered Roman lettering) Item No. 53601



coupler in down position included.



NEW YORK CENTRAL #5413

(as delivered Roman lettering) Item No. 53602



(gothic lettering) Item No. 53603





NEW YORK CENTRAL #5438

(gothic lettering) Item No. 53604



N&W CLASS J 4-8-4 & TENDER with OPERATING HEADLIGHT (DCC ECONAMI" SOUND VALUE-EQUIPPED)

Performs best on 22" radius curves or greater.



Suggested price: \$489.00 each

Designed for optimum-speed passenger service, the "J" was the last mainline steam locomotive to run in the United States. In 2015, class member #611 was returned to steam following a successful restoration campaign and was given the name Spirit of Roanoke. Our Class J 4-8-4 features a DCC Sound Value SoundTraxx* steam package that includes authentic prototypical chuff, short and long whistles, bell, air pump, steam release, and blower—all in 16-bit polyphonic sound.

Features include:

- DCC sound-equipped
- dual-mode NMRA-compliant decoder for use on digital (DCC) or analog (DC) system
- · precision motor
- · operating headlight
- · separately applied metal parts
- · alligator cross heads
- see-through frame
- RP25 wheels
- E-Z Mate[®] Mark II couplers





Have a question?
You can "Ask the
Bach Man" on our
message board at
bachmanntrains.com!





NORFOLK & WESTERN #611 - RAILFAN





GS-4 4-8-4 LOCOMOTIVE with OPERATING HEADLIGHT (DCC ECONAMI" SOUND VALUE-EQUIPPED)

Performs best on 22" radius curves or greater.



Suggested price: \$489.00

Streamlined, powerful SP GS-4 4-8-4 steam locomotives were the choice for high-speed passenger service on the West Coast until they were superseded by diesels in the late 1950s. Offered in its distinctive Daylight color scheme, our 4-8-4 includes our Sound Value SoundTraxx® steam package with authentic prototypical chuff, short and long whistles, bell, air pump, steam release, and blower—all in 16-bit polyphonic sound.

Features include:

- DCC sound-equipped
- dual-mode NMRA-compliant decoder for use on digital (DCC) or analog (DC) system
- · precision motor
- · operating headlight
- · separately applied metal parts
- · see-through frame
- RP25 wheels
- E-Z Mate* Mark II couplers









SOUTHERN PACIFIC™ DAYLIGHT #4449 RAILFAN VERSION

(Southern Pacific Lines) Item No. 53101

GS-4 4-8-4 LOCOMOTIVE with OPERATING HEADLIGHT (DCC SOUND READY WITH NMRA 21-PIN PLUG)

Performs best on 22" radius curves or greater.

Price to be announced

Features include:

- · Factory-installed NMRA 21-pin socket for the decoder installation of your choice
- · Speaker-equipped for upgrading to DCC and sound
- Precision motor
- · Operating headlight
- Separately applied metal parts
- · See-through frame
- RP25 wheels
- · E-Z Mate® Mark II couplers





SOUTHERN PACIFIC™ #4449

(Billboard lettering) Item No. 52301

AMERICAN FREEDOM TRAIN #4449

Item No. 52302



BNSF #4449

(employee special scheme; illustration shown) Item No. 52303



2-8-4 BERKSHIRE STEAM LOCOMOTIVE & TENDER with OPERATING HEADLIGHT (DCC ECONAMI" SOUND VALUE-EQUIPPED)

Performs best on 22" radius curves or greater.

Suggested price: \$459.00 each







This DCC sound-equipped locomotive includes the SoundTraxx® Econami" steam package with authentic prototypical chuff, short and long whistles, bell, air pump, steam release, and blower - all in 16-bit polyphonic sound. Precision motor, die-cast chassis, details and tender style per prototype, brass-machined flywheel, metal handrails and stanchions, LED headlight and tender backup light, die-cast marker lights, see-through underframe, metal wheels, and E-Z Mate® Mark II couplers.

















PERE MARQUETTE #1225 Item No. 52403





NICKEL PLATE #759 Item No. 52404





CHESAPEAKE & OHIO* KANAWHA #2705 Item No. 52405



USRA LIGHT 2-8-2 STEAM LOCOMOTIVE & TENDER with OPERATING HEADLIGHT (DCC READY with NMRA 21-PIN PLUG)

Performs best on 18" radius curves or greater.

Suggested price: \$359.00 each

Our DCC-ready USRA Light 2-8-2 has a factory-installed 21-pin socket for the DCC decoder installation of your choice.













UNION PACIFIC® #2481 with MEDIUM TENDER Item No. 54406

NICKEL PLATE ROAD #587 with LONG TENDER Item No. 54407



SEABOARD® #494 with MEDIUM TENDER Item No. 54408

USRA LIGHT PACIFIC 4-6-2 LOCOMOTIVE & TENDER with OPERATING HEADLIGHT (DCC READY with NMRA 8-PIN PLUG)

Performs best on 18" radius curves or greater.

Suggested price: \$389.00 each







The advent of heavier, longer passenger trains at the dawn of the 20th century called for a new type of steam locomotive. The 4-6-2 Pacific answered that call in 1901, going on to become a popular choice for express passenger power for over 40 years.



SANTA FE #1344

Item No. 52901



ATLANTIC COAST LINE® #1528 Item No. 52902



BALTIMORE & OHIO* #5223 Item No. 52903



2-8-0 CONSOLIDATION LOCOMOTIVE (DCC ECONAMI" SOUND VALUE-EQUIPPED)

Performs best on 18" radius curves or greater.

Suggested price: \$399.00 each

Consolidating its position as an important locomotive in our HO line, Bachmann offers a DCC sound-equipped 2-8-0. It includes a SoundTraxx* Econami** steam package with authentic prototypical chuff, short and long whistles, bell, air pump, steam release, and blower—all in 16-bit polyphonic sound.

(SOLDEN TRANSITION





Features include:

- · DCC sound-equipped
- · dual-mode NMRA-compliant decoder
- · precision motor
- · operating headlight
- · die-cast chassis
- · completely hidden drive train
- detailed cab interior

- separate sanding lines
- metal side rods
- · builder's plate
- · die-cast, fine-scale driver spokes
- · crew figures
- E-Z Mate® Mark II couplers







BOSTON & MAINE #2394



Item No. 57908



PENNSYLVANIA #7746 Item No. 57909

SANTA FE #2525 Item No. 57910

BALDWIN 52" DRIVER 4-6-0 STEAM LOCOMOTIVE (DCC READY with NMRA 8-PIN PLUG)

Performs best on 18" radius curves or greater.

Suggested price: \$349.00 each



This Baldwin Ten Wheeler is a DCC-ready 52" driver version that has an 8-pin socket ready for the DCC decoder installation of your choice. Die-cast chassis and E-Z Mate® Mark II couplers.





TEXAS & PACIFIC" #316 Item No. 52205









PRAIRIE 2-6-2 & TENDER with SMOKE & OPERATING HEADLIGHT

Performs best on 18" radius curves or greater.

Suggested price: \$199.00 each





SOUTHERN Item No. 51504



CHICAGO, BURLINGTON AND QUINCY #2121 Item No. 51508



BALTIMORE & OHIO® #2458 Item No. 51513



UNION PACIFIC* #1826 Item No. 51514



PENNSYLVANIA #2765 Item No. 51528



SANTA FE #2129 Item No. 51529



BOSTON & MAINE #1501 Item No. 51530



CANADIAN NATIONAL #3591 Item No. 51531



NORTHERN PACIFIC #2463 Item No. 51532





USRA 0-6-0 with ROADNAME-SPECIFIC FEATURES (ECONAMI" DCC SOUND VALUE-EQUIPPED)

Performs best on 18" radius curves or greater.

Suggested price: \$359.00 each



Bachmann is excited to offer an update to our USRA 0-6-0 with new and existing tooling, enhanced details, and roadname-specific features such as prototypical tender styles and headlight arrangements. Factory-set for realism, this 0-6-0 features the Soundtraxx® Econami™ steam package. This DCC sound system offers a choice of whistles, variable bell types, prototypical chuffs, air pumps, dynamos, and cylinder cock effects, as well as a grade-crossing sequence, blowdown, brake squeal/release, coupling/uncoupling, and "all aboard" station departure effects - all in 16-bit polyphonic sound.

Features include:

- DCC Econami™ sound-equipped
- dual-mode NMRA-compliant decoder for DCC and analog operation
- · precision motor
- · operating headlight with roadname-specific placement
- · roadname-specific tender styles with operating backup lights
- · highly-detailed appearance with separately-applied parts
- · metal side rods
- · RP25 wheel contours
- · E-Z Mate® Mark II couplers, front and rear









BALTIMORE & OHIO® #354 Item No. 53801



NEW YORK CENTRAL #232 Item No. 53802



PENNSYLVANIA RAILROAD #8166 Item No. 53803



UNION PACIFIC® #4754 (smokebox door mounted headlight) Item No. 53804



CENTRAL RAILROAD of NEW JERSEY #115 Item No. 53805

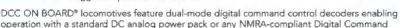


Control system.

USRA 0-6-0 & SLOPE TENDER with **SMOKE & OPERATING HEADLIGHT** (DCC EQUIPPED)

Performs best on 18" radius curves or greater.









CHESAPEAKE & OHIO* #128 Item No. 51612



PENNSYLVANIA #5281 Item No. 51613



SOUTHERN #1655 - BLACK Item No. 51614

WABASH #511 Item No. 51616

USRA 0-6-0 & SLOPE TENDER with SMOKE & OPERATING HEADLIGHT

Performs best on 18" radius curves or greater.

Suggested price: \$169.00 each













ATSF #2034 Item No. 50609





UNION PACIFIC® #4433



(Greyhound scheme) Item No. 50610



PENNSYLVANIA #3234 Item No. 50615



UNION PACIFIC® #4455 Item No. 50623



NORTH POLE & SOUTHERN® #25

Item No. 50624

ATLANTIC COAST LINE® #1156 Item No. 50625





USRA 0-6-0 & VANDERBILT TENDER with SMOKE & OPERATING HEADLIGHT

Performs best on 18" radius curves or greater.

Suggested price: \$169.00 each









Item No. 50710







BALTIMORE & OHIO® #1181 Item No. 50713

GREAT NORTHERN #53 Item No. 50714





UNION PACIFIC® #4434 (Greyhound scheme) Item No. 50715

SEABOARD® #221 Item No. 50716



UNION PACIFIC* #4436 (illustration shown; black) Item No. 50717



USRA 0-6-0 & SHORT HAUL TENDER with SMOKE & OPERATING HEADLIGHT

Performs best on 18" radius curves or greater.

Suggested price: \$169.00 each





SMOKY MOUNTAIN #99 Item No. 50402



WESTERN PACIFIC** #161 Item No. 50407



NEW YORK CENTRAL #224 Item No. 50408



PENNSYLVANIA RAILROAD #2402 Item No. 50410



NORTHERN PACIFIC #1052 Item No. 50411



DIXIE LINE #152 Item No. 50616







4-4-0 AMERICAN STEAM LOCOMOTIVE (DCC ECONAMI" SOUND VALUE-EQUIPPED)

Performs best on 15" radius curves or greater.



Suggested price: \$379.00 each

Our DCC sound-equipped 4-4-0 includes a Sound Value SoundTraxx® Econami® steam sound package with authentic prototypical chuff, short and long whistles, bell, air pump, steam release and blower-all in 16-bit polyphonic sound.







CENTRAL PACIFIC #60 "Jupiter" with WOOD LOAD Item No. 52702



WESTERN & ATLANTIC #3 "The General" with WOOD LOAD Item No. 52705



NORTHERN CENTRAL #17 "The York" with WOOD LOAD Item No. 52706



UNION PACIFIC® #119 with COAL LOAD Item No. 52707



OLD COLONY "Highland Light" with WOOD LOAD Item No. 52708



VIRGINIA & TRUCKEE #12 "Genoa" with WOOD LOAD Item No. 52709



4-4-0 AMERICAN STEAM LOCOMOTIVE (DCC READY with 8 PIN PLUG)

Performs best on 15" radius curves or greater.

Suggested price: \$269.00 each

Our DCC-ready model has a factory-installed socket for the DCC decoder installation of your choice.





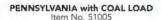


UNION PACIFIC® #119 with COAL LOAD Item No. 51002





CENTRAL PACIFIC #60 "Jupiter" with WOOD LOAD Item No. 51003







SANTA FE with WOOD LOAD Item No. 51007

CENTRAL PACIFIC #63 "Leviathan" with WOOD LOAD Item No. 51008



NORTH POLE & SOUTHERN® #1 with WOOD LOAD (illustration shown)

Item No. 51009

ELECTRIC LOCOMOTIVES



SIEMENS ACS-64 ELECTRIC LOCOMOTIVE (TCS DCC WOWSOUND® EQUIPPED)

Performs best on 22" radius curves or greater.

Suggested price: \$479.00 each



Built to modernize "America's Railroad®," the Amtrak Cities Sprinters have state-of-the-art features such as regenerative braking that can feed energy back into the power grid. The latest generation of electrics for the Northeast Corridor, the ACS-64 can reach speeds of 125 mph. Bachmann's feature-packed model reflects the innovative technology of the prototype. Our ACS-64 includes a TCS WOWSound® CD-quality 16-bit 44,100Hz decoder with Audio Assist® for easy configuration without programming CVs, as well as a Keep-Alive® device for uninterrupted operation, even over dirty track. The WOWSound® electric locomotive sound package includes horn, bell, cooling fan/power inverter, pantograph extension and retraction, coupler close and release, brake release and application, crew alert, grade-crossing quill, departing and arriving station announcements, and more.

Features include:

- DCC sound-equipped for sound, speed, direction, and lighting control
- TCS true CD-quality audio in 16-bit 44,100Hz sound
- Keep-Alive® device that keeps your engine running during power interruptions due to dirty track or loss of electrical contact
- voice-guided Audio Assist® programming tool for easy setup of almost all decoder functionality



- · dual-mode NMRA-compliant decoder
- fully remappable light functions that include blinking ditch lights, on/off marker lights, and directional headlights with Rule 17 dimming
- · die-cast frame
- selector switch for choice between rail and pantograph operation



AMTRAK* #662 Phase III / Train Sim World* 2 Item No. 67409



TRAIN SIM

©2025 Dovetail Games. All trademarks and copyrights are the property of their respective owners and are used here with permission. All rights reserved. © 2025 Epic Games, Inc. All rights reserved. Epic Games, Inc. In the U.S. Patent and Trademark Office and elsewhere. ©2025 Sony Interactive Entertainment LLC. "PlayStation Family Mark", "PlayStation", "PS5 logo", "PS5", "PS4 logo", "PS4", "PlayStation Shapes Logo" and "Play Has No Limits" are registered trademarks or trademarks of Sony Interactive Entertainment Inc. @2025 Valve Corporation. Steam and the Steam logo are trademarks and/or registered trademarks of Valve Corporation in the U.S. and/or other countries. Microsoft, the Xbox Sphere mark, the Series X logo, Series S logo, Series XIS logo, Xbox One, Xbox Series X, Xbox Series S, and Xbox Series XIS are trademarks of the Microsoft group of companies.



SIEMENS ALC-42 CHARGER (TCS DCC WOWSOUND® EQUIPPED)

Performs best on 22" radius curves or greater.



Suggested price: \$499.00 each

Based on the highly successful medium-distance SC-44 Charger, the ALC-42 displays a range of new features for cross-country service on America's most scenic and storied routes, including a unique nose design and cab door configuration. Bachmann's ALC-42 Charger has been developed in collaboration with Siemens Mobility, using original design documentation and prototype field recordings for maximum realism. Features include a TCS WOWSound® CD-quality 16-bit 44,100Hz decoder with Audio Assist® for easy configuration without CVs, and a Keep-Alive® device for uninterrupted operation, even over dirty track. The WOWSound® diesel-electric locomotive sound package includes an authentic horn, bell, prime mover, startup/shutdown, compressor, cooling fan, coupler close/release, brake release/application, crew alert, grade crossing guill, station announcements, and more.

Features include:

- · Siemens-approved design
- · DCC sound-equipped for sound, speed, direction, and lighting control
- true CD-quality audio in 16-bit 44,100Hz sound
- Keep-Alive® device that keeps your engine running during power interruptions due to dirty track or loss of electrical contact
- voice-guided Audio Assist® programming tool for easy set-up of almost all decoder functionality

WOWSound

- · dual-mode NMRA-compliant decoder
- · directional headlights and marker lights
- · interior corridor work lights
- · steady/alternate flashing ditch lights
- die-cast frame with separately applied windshield wipers, grab irons and detail parts





AMTRAK® #300 (Phase VI) Item No. 68301



AMTRAK® #305 (Phase VI) Item No. 68302





(Phase VII) Item No. 68304





AMTRAK* #340 (Phase VII) Item No. 68306

AMTRAK* #311 (Phase VII) Item No. 68305





SIEMENS SCV-42 CHARGER (TCS DCC WOWSOUND® EQUIPPED)

Performs best on 22" radius curves or greater.



Suggested price: \$499.00

The latest in passenger railroading technology has arrived at VIA Rail Canada[™] with the Siemens SCV-42 Charger. Designed to handle harsh Canadian winters while maintaining efficiency for fast corridor service, the SCV-42 is the new face of passenger transportation between major cities in eastern Canada including Windsor, Toronto, Montreal, and Quebec City. Features include a TCS WOWSound[™] CD-quality 16-bit 44,100Hz decoder with Audio Assist[®] for easy configuration without CVs, and a Keep-Alive[®] device for uninterrupted operation, even over dirty track. The WOWSound[™] diesel-electric locomotive package includes an authentic horn, bell, prime mover, startup/shutdown, compressor, cooling fan, coupler close/release, brake release/application, crew alert, grade crossing quill, station announcements, and more.

Features include:

- Siemens-approved design
- DCC sound-equipped for sound, speed, direction, and lighting control
- TCS true CD-quality audio in 16-bit, 44,100Hz sound
- Keep-Alive⁶ device that keeps your engine running during power interruptions due to dirty track or loss of electrical contact
- voice-guided Audio Assist® programming tool for easy setup of almost all decoder functionality
- · dual-mode NMRA compliant decoder
- · directional headlights and marker lights
- · interior corridor work lights
- steady/alternate flashing ditch lights
- die-cast frame with separately applied windshield wipers, grab irons, and detail parts
- . E-Z Mate® Mark II couplers









VIA RAIL CANADA" #2200 Item No. 69001



YIA RAIL CANADA" #2218

(Lumi scheme; illustration shown) Item No. 69002

Separate-sale Siemens Venture passenger cars are available in the HO rolling stock section as follows:

Item No. 74505 - VIA RAIL CANADA" COACH #2800

Item No. 74506 - VIA RAIL CANADA" COACH #2900

Item No. 74507 - VIA RAIL CANADA" BUSINESS #2600

Item No. 74508 - VIA RAIL CANADA" BUSINESS #2700

Item No. 74509 - VIA RAIL CANADA™ CAB CAR #2300

(with DCC-operated light and sound features)

Item No. 74518 - VIA RAIL CANADA™ "LUMI" COACH #2817 Item No. 74519 - VIA RAIL CANADA™ "LUMI" COACH #2917

Item No. 74519 - VIA RAIL CANADA™ "LUMI" COACH #2917

Item No. 74521 - VIA RAIL CANADA™ "LUMI" BUSINESS #2717

Item No. 74520 - VIA RAIL CANADA™ "LUMI" CAB CAR #2317

(with DCC-operated light and sound features)



SIEMENS SC-44 CHARGER (TCS DCC WOWSOUND® EQUIPPED)

Performs best on 22" radius curves or greater.

Suggested price: \$499.00 each



Bachmann's DCC sound-equipped SC-44 Charger uses Siemens Mobility's original design documentation and prototype field recordings. This model includes a TCS WOWSound® CD-quality 16-bit 44,100Hz decoder with Audio Assist® for easy configuration without programming CVs and a Keep-Alive® device for uninterrupted operation, even over dirty track. The WOWSound® diesel-electric locomotive sound package includes horn, bell, prime mover, start-up/shutdown, compressor, cooling fan, coupler close/release, brake release/application, crew alert, grade-crossing quill, departing and arriving station announcements, and more. Loaded with prototypical features, the Charger brings all the sights and sounds of Siemens' diesel-electric locomotive to your layout.

Features include:

- · Siemens-approved design
- DCC sound-equipped for sound, speed, direction, and lighting control
- TCS true CD-quality audio in 16-bit 44,100Hz sound
- Keep-Alive® device that keeps your engine running during power interruptions due to dirty track or loss of electrical contact
- voice-guided Audio Assist® programming tool for easy setup of almost all decoder functionality
- dual-mode NMRA-compliant decoder

WOWSound

- 10 decoder-controlled lighting functions
- · directional headlights
- · interior corridor work lights
- · roof-mounted white and emergency red strobe lights
- · marker lights
- · steady/alternate flashing ditch lights
- die-cast frame
- separately applied windshield wipers, grab irons and detail parts







AMTRAK CASCADES*
WASHINGTON STATE DEPARTMENT OF
TRANSPORTATION (WSDOT) #1400
Item No. 67904







AMTRAK® PACIFIC SURFLINER® #2121 Item No. 67910

Amtrak, Amtrak Midwest, Amtrak Cascades, Pacific Surfliner

and the respective logos are service marks of the National Railroad

Passenger Corporation, WSDOT mark used with permission.

AMTRAK MIDWEST™ #4623 Item No. 67909



AMTRAK MIDWESTSM #4626 (with streamlined nose; illustration shown) Item No. 67911



GENERAL ELECTRIC DASH 8-40CW (TCS SOUND VALUE-EQUIPPED)

Performs best on 18" radius curves or greater.

Suggested price: \$459.00 each



Entering service in 1989, the Dash 8-40CW was the first in General Electric's line of road diesels to feature the North American Safety Cab (otherwise known as the wide-cab design). It would set the standard for the basic appearance of all GE locomotives for the next two decades, becoming an icon of North American freight railroading. Bachmann's Dash 8-40CW features newly added operating ditch lights, a TCS Sound Value DCC package for sound, speed, direction, and lighting control, and comes ready-to-run on both analog and DCC-equipped layouts.

Additional features include:

- DCC Sound Value-equipped for sound, speed, direction, and lighting control
- Keep-Alive® device that keeps your engine running during power interruptions due to dirty track or loss of electrical contact
- dual-mode NMRA-compliant decoder
- · operating headlight and ditch lights
- · all-wheel drive
- · blackened metal wheels with RP25 contours
- E-Z Mate® Mark II couplers









SANTA FE #856 Item No. 68511



CSX® #7317 - HTM™ (Dark Future) Item No. 68512



NORFOLK SOUTHERN #8314 (Thoroughbred)

(Thoroughbred) Item No. 68513



UNION PACIFIC® #9358 Item No. 68514



GENERAL ELECTRIC C36-7 (SOUNDTRAXX® TSUNAMI2™ DCC EQUIPPED)

PAGEN MODERN

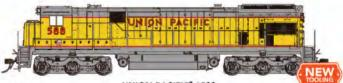
Suggested price: \$499.00 each

Built between 1978 and 1989, the C36-7 was the final locomotive to be offered in General Electric's successful "Dash 7" series. Capable of producing up to 3,750 horsepower, the majority of production C36-7s were purchased by China Railways and other overseas operations, while a number of examples were ordered for use by US, Canadian, and Mexican railroads. Mainline operation in the United States lasted through the mid-2000s, and examples can still be found today running on several short lines. Bachmann is excited to announce the first-ever consumer model of the North American C36-7 in HO scale. Featuring prototypical details, the C36-7 comes equipped with dual-mode DCC and Soundtraxx" Tsunami2" Sound on Board". Sounds featured include an authentic GE FDL16 prime mover, several horn and bell options, startup and shutdown, and air compressor.

Features include:

- Soundtraxx® Tsunami2® DCC equipped for sound, speed, direction, and lighting control
- dual-mode NMRA-compliant decoder for use on digital (DCC) or analog (DC) systems
- LED directional headlights with Rule 17 dimming
- separately applied details such as railings, windshield wipers, and cut levers
- · die-cast chassis
- authentic features specific to North American examples
- magnetically operated E-Z Mate® Mark II couplers







UNION PACIFIC® #588

(illustration shown) Item No. 61301



C\$X° #7138

(Bright Future - illustration shown) Item No. 61302



NORFOLK SOUTHERN #8502 (illustration shown) Item No. 61303

> (illustration shown) Item No. 61304



EMD SD40-2 with ALL WHEEL DRIVE (DCC ECONAMI" SOUND VALUE-EQUIPPED)

Performs best on 18" radius curves or greater.





The dependable, versatile 3,000-HSP SD40-2 was one of EMD's best-selling engines. This DCC sound-equipped version includes our Sound Value Econami[®] SoundTraxx* diesel sound package with prototypical prime mover, 3 air horns, and bell—all in polyphonic 16-bit sound.









CSX° #8013 - DARK FUTURE (HTM") Item No. 67202



KANSAS CITY SOUTHERN #651 Item No. 67203



NORFOLK 50UTHERN #3430 (Thoroughbred) Item No. 67204



UNION PACIFIC® #3450 Item No. 67205



SANTA FE #5077 (SPSF scheme) Item No. 67206



CONRAIL #6365 (Conrail Quality) Item No. 67207



MILWAUKEE ROAD #156 (Bicentennial scheme) Item No. 67208



EMD SD40-2 with ALL-WHEEL DRIVE (DCC EQUIPPED)

Performs best on 18" radius curves or greater.

Suggested price: \$219.00 each



DCC ON BOARD® locomotives feature dual-mode digital command control decoders enabling operation with a standard DC analog power pack or any NMRA-compliant Digital Command Control system. Speed, direction, and lighting control.





EMD SD40-2 with ALL-WHEEL DRIVE (DCC READY)

Performs best on 18" radius curves or greater.

Suggested price: \$195.00 each



DCC ready with a factory-installed 8-pin socket for DCC decoder installation of your choice.



CANADIAN NATIONAL #6023

Item No. 67022



UNION PACIFIC® #3643 Item No. 67026



NORFOLK SOUTHERN #6160 (Thoroughbred)

Item No. 67027



NATIONAL RAILWAYS OF MEXICO #8791 Item No. 67028



CONRAIL #6446

Item No. 67029



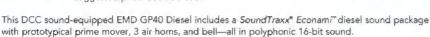
SOO LINE #6601 Item No. 67030



EMD GP40 DIESEL LOCOMOTIVE with ALL-WHEEL DRIVE (DCC ECONAMI" SOUND VALUE-EQUIPPED)

Performs best on 18" radius curves or greater.

Suggested price: \$309.00 each



All-wheel drive and E-Z Mate* Mark II couplers.



Econami

UNION PACIFIC® #858 Item No. 66306





CSX* #6382 - CSX* TRANSPORTATION Item No. 66307



BALTIMORE & OHIO° #3684 Item No. 66308



NORFOLK SOUTHERN #3061 Item No. 66309



READING #3675 Item No. 66310



NEW YORK CENTRAL #3020 Item No. 66311



RIO GRANDE" #3088 Item No. 66312



EMD GP40 with ALL-WHEEL DRIVE (DCC EQUIPPED)

Performs best on 18" radius curves or greater.

Suggested price: \$189.00 each



DCC ON BOARD® locomotives feature dual-mode digital command control decoders enabling operation with a standard DC analog power pack or any NMRA-compliant Digital Command Control system. Speed, direction, and lighting control.





SANTA FE #3508 Item No. 60304



Southern Pacific

SOUTHERN PACIFIC** #3086 (speed lettering) Item No. 60312



BOSTON & MAINE #340 (Guilford) Item No. 60313



CSX° #6062 (Bright Future) Item No. 60314



CANADIAN NATIONAL #4011 Item No. 60315



MILWAUKEE ROAD #2022 Item No. 60316



UNION PACIFIC® #912 (Little Rock block lettering) Item No. 60318



BNSF #3016 (Heritage I) Item No. 60319



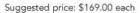
LOUISVILLE & NASHVILLE #3009 (Family Lines System; illustration shown) Item No. 60320





EMD GP40 with ALL-WHEEL DRIVE (DCC READY)

Performs best on 18" radius curves or greater.





DCC ready with a factory-installed 8-pin socket for decoder installation of your choice.





BURLINGTON NORTHERN #3519 Item No. 63503



CONRAIL #3078 Item No. 63516



SANTA FE #2964 Item No. 63526



CSX° #4409 (HTM") (Dark Future) Item No. 63530



BNSF #3012 Item No. 63532



CHESSIE® #4155 Item No. 63533



EMD GP40 with ALL-WHEEL DRIVE (DCC READY; continued)

Performs best on 18" radius curves or greater.

Suggested price: \$169.00 each





NORFOLK SOUTHERN #3053 OPERATION LIFESAVER Item No. 63535



UNION PACIFIC* #652 Item No. 63538



CSX* #9704 - MOW Item No. 63540



WESTERN PACIFIC™ #3508 Item No. 63541



CSX* #6604 (Bright Future) Item No. 63542



PAN AM® RAILWAYS #313

(illustration shown) Item No. 63544

HO

DIESEL LOCOMOTIVES

EMD GP38-2 (SOUNDTRAXX® ECONAMI® DCC SOUND VALUE-EQUIPPED)

Performs best on 18" radius curves or greater.



Price to be announced

Entering service in 1972 as a successor to the GP38, the GP38-2 remained in production until 1986, becoming one of the most popular four-axle road switchers of the "second generation" diesel era. A total of 2,264 examples were constructed, with the majority going to operators in the United States, Canada, and Mexico. Demonstrating efficient performance in lighter duties, the GP38-2 could be found in yards and on local freight jobs, while certain examples were geared for passenger service with commuter operators. The Bachmann GP38-2 returns to our HO Scale line with newly upgraded Soundtraxx® DCC, now featuring Econami* sound, and new paint schemes and road numbers.

Features include:

- Soundtraxx® Econami™ Sound Value® equipped
- Dual-mode NMRA-compliant decoder for DCC and analog operation
- · LED directional headlights with Rule 17 dimming
- · Precision motor
- Die-cast chassis
- · Roadname-specific dynamic brake and non-dynamic brake configurations
- Magnetically operated E-Z Mate® Mark II couplers
- · Blackened metal wheels with RP25 contours



LONG ISLAND RAIL ROAD #250

(Bicentennial logo; without dynamic brakes; illustration shown)



BNSF #2040

(with dynamic brakes; illustration shown)



C5X* #2742

(Bright Future; with dynamic brakes; illustration shown) Item No. 66808





UNION PACIFIC® #358

(without dynamic brakes; illustration shown) Item No. 66809



EMD GP38-2 with ALL-WHEEL DRIVE (DCC READY)

Performs best on 18" radius curves or greater.

Suggested price: \$189.00 each

DCC ready with a factory-installed socket for decoder installation of your choice.







WISCONSIN CENTRAL #2001 Item No. 61712



CANADIAN NATIONAL #4720 Item No. 61717



GMTX #2103 Item No. 61719



CSX° #2640 HTM" (Dark Future) Item No. 61720



NORFOLK SOUTHERN #5314 (Thoroughbred) Item No. 61721



CONRAIL #7889 OPERATION LIFESAVER Item No. 61722



AMTRAK® #726 (Phase V) Item No. 61723



MISSOURI PACIFIC" #959 (without dynamic brakes) Item No. 61724



EMD GP7 DIESEL LOCOMOTIVE (DCC READY with 8-PIN PLUG) Performs best on 18" radius curves or greater.









Suggested price: \$225.00 each

Manufactured between 1949 and 1954, the GP7 was EMD's first successful diesel road switcher. 2,729 units were constructed over a five-year period, with EMD barely managing to keep up with demand. The type would set the stage for EMD to become one of the most successful locomotive manufacturers of the latter half of the 20th century. and despite their age, many remained in service well into the 1980s. Now in their 7th decade, a selection of examples continue to find use on short lines and tourist railroads to this day. Our GP7 comes with directional lighting and a factory-installed 8-pin socket for the DCC decoder installation of your choice.





AMTRAK® #760 - MOW (silver & black) Item No. 69101



CHESAPEAKE & OHIO® #5735 Item No. 69102





SANTA FE #2686 (blue & yellow) Item No. 69104

EMD F UNIT LOCOMOTIVES (DCC READY with NMRA 8-PIN PLUG)

Performs best on 18" radius curves or greater.

Additional features include:

- · operating headlight
- can motor
- · all-wheel drive
- RP25 wheel contours

- · 8-pin socket ready for the DCC decoder installation of your choice
- · E-Z Mate* Mark II couplers





F7-A BOY SCOUTS OF AMERICA® Item No. 63712 • Suggested price: \$199.00



FT-A SANTA FE - BLUE & YELLOW Item No. 69603 • Suggested price: \$189.00



EMD BL2 DIESEL LOCOMOTIVE (DCC EQUIPPED)

Suggested price: \$269.00 each





Standing for "Branch Line Locomotive" the BL2 was EMD's first foray into lighter-duty switching power, with production commencing in 1947. Designed for improved visibility for the engineer during operation, the locomotive was one of the earliest diesels to feature a wide cab and a narrow long hood, allowing for a clearer view when operating reverse movements. With styling cues taken from the streamliners of its time, the BL2 has remained popular with railfans throughout the years. Originally utilized for both freight and passenger duties on secondary lines, examples can still be found in service today, handling excursions and short-line freight runs. The Bachmann BL2 arrives with DCC on Board", featuring new and existing tooling, authentic paint schemes, and directional LED headlights.

Features include:

- · new and existing tooling
- · highly detailed painted bodies with precision graphics
- dual-mode NMRA-compliant DCC decoder
- · directional headlights with Rule 17 dimming
- · magnetically operated E-Z Mate Mark II couplers
- · blackened machined metal wheels with RP25 contours





CHESAPEAKE & OHIO® #85 Item No. 69201



MONON #35 Item No. 69202



ROCK ISLAND #426 Item No. 69203



WESTERN MARYLAND® #82

(Fireball) Item No. 69204



GE 44-TON SWITCHER (SOUNDTRAXX® TSUNAMI2™ DCC SOUND EQUIPPED) Performs best on 18" radius curves or greater.







Suggested price: \$399.00 each

This locomotive is DCC-equipped for sound, speed, direction, and lighting control. It features a *SoundTraxx*** *Tsunami2*** decoder programmed with a choice of 12 prime mover selections, more than 40 horn options, 14 bells, and a wide range of additional effects including true idle, hand brake, sander sounds, and cab chatter.









BALTIMORE & OHIO® #8301 Item No. 68201



SANTA FE #468 Item No. 68202



STRASBURG RR #33 Item No. 68203



UNION PACIFIC® #DS 1399 Item No. 68204



AMTRAK® #1000 Item No. 68205



PAINTED UNLETTERED - BLACK Item No. 68206

MOTIVE POWER

PCC STREETCAR (DCC READY)

Performs best on 15" radius curves or greater.

Suggested price: \$179.00 each













(officially licensed by SEPTA®) Item No. 60511



SEPTA* #2254 (Bicentennial)



GREEN & CREAM

Item No. 60513

RED & CREAM Item No. 60514

CABLE CAR with GRIP MAN

Performs best on 15" radius curves or greater.

Suggested price: \$129.00 each

The Cable Car features an improved drivetrain.



RED & GRAY #25





CHRISTMAS Item No. 60535



GREEN & GRAY Item No. 60536



YELLOW & RED Item No. 60538



"GANDY DANCER" OPERATING HAND CAR

Performs best on 15" radius curves or greater.

Suggested price: \$85.00 each









CHRISTMAS Item No. 46224

ACELA® BUSINESS CLASS CAR with LIGHTED INTERIOR

Performs best on 22" radius curves or greater.

Suggested price: \$139.00 each

Modelers can accurately duplicate Amtrak's standard six car, high-speed Acela® consist by adding these passenger cars to the Acela® train set (Item No. 01205).

Car features include:

- tilting chassis to travel smoothly around curves at high speeds
- flush windows
- · lighted interior
- blackened RP25 wheels
- · photo-etched, blackened brass inserts on air ducts
- · finescale interior detail, including passenger seats and tables
- · performs best on 22" radius or greater

Note: The updated graphics on these cars correspond only with train set No. 01205. See HO train set section for additional information.



ACELA® BUSINESS CLASS CAR #3528

Item No. 89946









ACELA® BUSINESS CLASS CAR #3516 Item No. 89945



ACELA® BUSINESS QUIET CAR® #3538 Item No. 89947

AMTRAK® ACELA® II SEPARATE-SALE CARS with LIGHTED INTERIORS

Suggested price: \$139.00 each

Coach features:

- · fully furnished interiors
- · LED interior lighting
- · prototypical details per car
- · articulated coupling system







SPECTRUM®



BUSINESS CLASS #3902

Item No. 89925



BUSINESS CLASS #3611

Item No. 89927



BUSINESS CLASS #3613 Item No. 89929



BUSINESS CLASS #3610

Item No. 89926



BUSINESS CLASS #3612

Item No. 89928



BUSINESS CLASS #3614 Item No. 89930



AMTRAK MIDWEST™ SIEMENS VENTURE CARS with LIGHTED INTERIORS

Performs best on 22" radius curves or greater.

Suggested price: \$149.00 each

Siemens Venture Cars are the latest car type to operate on state-supported Amtrak® routes in Illinois, Indiana, Michigan, Missouri, and Wisconsin, offering modern amenities and comfort to passengers on various regional services.



Amtrak, Amtrak Midwest, Amtrak San Joaquins and the respective logos are service marks of the National Railroad Passenger Corporation.

Features include:

- · Fully furnished and lighted interiors
- · Separately-applied details
- · Roadname and car-specific exterior configurations



AMTRAK MIDWESTS COACH #4001

Item No. 74501



AMTRAK MIDWEST™ COACH #4008

Item No. 74503



AMTRAK MIDWEST™ COACH #4125

(married pair car "B") Item No. 74510



AMTRAK MIDWEST™ BUSINESS #4203

(married pair car "A") Item No. 74512

- · E-Z Mate* Mark II magnetic knuckle couplers installed
- · Optional close-couplers included
- · Blackened machined metal wheels with RP25 contours



AMTRAK MIDWEST™ COACH #4004

Item No. 74502



AMTRAK MIDWEST™ COACH #4015

Item No. 74504



AMTRAK MIDWEST™ COACH #4130

(married pair car "B") Item No. 74511



AMTRAK MIDWEST™ BUSINESS #4214

(married pair car "A") Item No. 74513

AMTRAK SAN JOAQUINS™ SIEMENS VENTURE CARS with LIGHTED INTERIORS

Performs best on 22" radius curves or greater.

Suggested price: \$149.00 each



AMTRAK® SAN JOAQUINS® COACH #9003

(illustration shown) Item No. 74514



AMTRAK® SAN JOAQUINS® COACH #9006

(illustration shown) Item No. 74516



AMTRAK® SAN JOAQUINS® COACH #9004

(illustration shown) Item No. 74515



AMTRAK® SAN JOAQUINS® COACH #9025

(illustration shown) Item No. 74517



VIA RAIL CANADA™ SIEMENS VENTURE CARS with LIGHTED INTERIORS

Performs best on 22" radius curves or greater.



Running in fixed consists with Siemens SCV-42 Charger locomotives, Siemens Venture Cars are the new face of corridor rail service in eastern Canada, operating between Quebec City, Montreal, Toronto, and Windsor, Ontario.

Features include:

- · Fully furnished and lighted interiors
- · Separately-applied details
- Dual-mode DCC-operated horn, bell, and brake sounds, as
 Optional close-couplers included well as headlight, ditch light, and marker light functionality on the cab car
- Roadname and car-specific exterior configurations
- E-Z Mate[®] Mark II magnetic knuckle couplers installed

 - Blackened machined metal wheels with RP25 contours



VIA RAIL CANADA" COACH #2800

Item No. 74505 • Suggested price: \$149.00



VIA RAIL CANADA" BUSINESS #2600

Item No. 74507 • Suggested price: \$149.00



VIA RAIL CANADA" COACH #2900

Item No. 74506 • Suggested price: \$149.00



VIA RAIL CANADA" BUSINESS #2700

Item No. 74508 • Suggested price: \$149.00



VIA RAIL CANADA" CAB CAR #2300

with dual mode DCC operated light and sound features Item No. 74509 • Suggested price: \$359.00



VIA RAIL CANADA™ COACH #2817

(Lumi scheme; illustration shown) Item No. 74518 • Suggested price: \$149.00



VIA RAIL CANADA™ COACH #2917

(Lumi scheme; illustration shown) Item No. 74519 • Suggested price: \$149.00



VIA RAIL CANADA™ BUSINESS #2617

(Lumi scheme; illustration shown) Item No. 74520 • Suggested price: \$149.00



VIA RAIL CANADA™ BUSINESS #2717

(Lumi scheme: illustration shown) Item No. 74521 • Suggested price: \$149.00



VIA RAIL CANADA™ CAB CAR #2317 with dual mode DCC operated light and sound features

(Lumi scheme; illustration shown) Item No. 74522 • Suggested price: \$359.00





85' BUDD AMFLEET® PASSENGER CARS with LIGHTED INTERIOR

Performs best on 22" radius curves or greater.

Suggested price: \$109.00 each









AMFLEET® I CAFÉ CAR NORTHEAST REGIONALSM PHASE VI #43378

Item No. 13118



AMFLEET® I CAFÉ CAR NORTHEAST REGIONAL^{5M} PHASE VI #43344 Item No. 13124



AMFLEET® I COACH **BUSINESSCLASS PHASE VI #81516**

Item No. 13119



AMFLEET® I COACH **BUSINESSCLASS PHASE VI #81527**

Item No. 13127



AMFLEET® I COACH **COACHCLASS PHASE VI #82526**

Item No. 13120



AMFLEET® I COACH **COACHCLASS PHASE VI #82769**

Item No. 13125



AMFLEET® I COACH **COACHCLASS PHASE VI #82803**

Item No. 13126



85' FULL-DOME PASSENGER CAR with LIGHTED INTERIOR

Performs best on 22" radius curves or greater.





In the mid-1950s, the Budd Company developed a series of full-length bi-level dome cars, offering a panoramic view for all passengers seated on the upper level, while the lower level featured a lounge area. A fleet of 14 "Big Domes" were delivered to the Santa Fe Railway in 1954, while 6 similarly configured "Great Domes" were delivered to the Great Northern Railway the following year. A number continued in revenue use into the 1990s under Amtrak*, with "Ocean View" remaining in service on the railroad until 2019. Others found further use as excursion cars on tourist railroads, while some were converted for use on corporate business trains.







AMTRAK® PHASE VI #10031 Item No. 13001



SANTA FE #507 Item No. 13002



GREAT NORTHERN #1392 "Mountain View" Item No. 13003



AMTRAK® PHASE III #10031
"Ocean View"
(with black roof)
Item No. 13004



WESTERN MARYLAND SCENIC #1391 "Ocean View" Item No. 13009



BNSF #31 "Bay View" Item No. 13010



CANADIAN NATIONAL #119 (executive train; illustration shown) Item No. 13012



AMTRAK* PHASE III #9350 Item No. 13032



72' SMOOTH-SIDE BAGGAGE CAR

Suggested price: \$75.00 each







SOUTHERN PACIFIC** #295 - DAYLIGHT



PAINTED, UNLETTERED - ALUMINUM Item No. 14405



PRR #6707 - FLEET OF MODERNISM Item No. 14406



NEW YORK CENTRAL #5017 (20th Century Limited 1938 scheme) Item No. 14407



NORFOLK & WESTERN #1288 Item No. 14408



PENNSYLVANIA RAILROAD #9275 Item No. 14409



BALTIMORE & OHIO* #761 Item No. 14410



UNION PACIFIC® #5744 Item No. 14411



85' SMOOTH-SIDE COACH with LIGHTED INTERIOR

Performs best on 22" radius curves or greater.





Bachmann's 85' Coach, Dining, and Observation Cars feature lighted interiors so your HO scale passengers can ride in style, day or night. Available in your choice of six roadnames plus painted, unlettered aluminum versions, all cars have E-Z Mates Mark II couplers and metal wheels. Corresponding 72' Baggage Cars are also available.



PENNSYLVANIA RAILROAD

Item No. 14201



UNION PACIFIC®

Item No. 14204



PAINTED, UNLETTERED ALUMINUM

Item No. 14208



PRR #4251 - FLEET OF MODERNISM

Item No. 14212



SOUTHERN PACIFIC" DAYLIGHT #2463

Item No. 14214



(20th Century Limited 1938 scheme)

Item No. 14217



BALTIMORE & OHIO®

Item No. 14203



SOUTHERN PACIFIC" DAYLIGHT #2457 Item No. 14207



PRR #4244 - FLEET OF MODERNISM

Item No. 14211



PRR #4263 - FLEET OF MODERNISM

Item No. 14213



NEW YORK CENTRAL "City of Chicago"

(20th Century Limited 1938 scheme) Item No. 14216



Item No. 14218

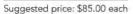


Item No. 14219



85' SMOOTH-SIDE DINING CAR with LIGHTED INTERIOR

Performs best on 22" radius curves or greater.





Based on the iconic lightweight streamlined cars of the 1950s, these stylish "restaurants on wheels" could be found across the United States on some of the most prestigious trains of the 20th Century. Bachmann's 85' Smooth-Side Dining Car features a lighted and detailed interior.

Features include:

- · lighted, detailed interior
- highly detailed painted bodies with precision graphics (where applicable)
- blackened machined metal wheels with RP25 contours
- · magnetically operated E-Z Mate® Mark II couplers





BALTIMORE & OHIO* #1035 Item No. 14801



UNION PACIFIC® #3610 Item No. 14802



PAINTED, UNLETTERED ALUMINUM Item No. 14803



PENNSYLVANIA RAILROAD #4420 FLEET OF MODERNISM Item No. 14804



PENNSYLVANIA RAILROAD #4414 Item No. 14805



SOUTHERN PACIFIC" #10267 - DAYLIGHT Item No. 14806



NEW YORK CENTRAL #685 (20th Century Limited 1938 scheme) Item No. 14809



NORFOLK & WESTERN #491 Item No. 14810



85' SMOOTH-SIDE OBSERVATION CAR with LIGHTED INTERIOR

Performs best on 22" radius curves or greater.

Suggested price: \$85.00 each







BALTIMORE & OHIO* "Washington" Item No. 14303



UNION PACIFIC* #1575 Item No. 14304



PAINTED, UNLETTERED ALUMINUM Item No. 14308



PENNSYLVANIA RAILROAD - FLEET OF MODERNISM "Juniata Narrows" Item No. 14310



SOUTHERN PACIFIC™ #2954 - DAYLIGHT Item No. 14312



NEW YORK CENTRAL "Manhattan Island" (20th Century Limited 1938 scheme) Item No. 14313



NORFOLK & WESTERN #582 Item No. 14314



72' HEAVYWEIGHT COMBINE with LIGHTED INTERIOR

Suggested price: \$109.00 each



Constant amber DC/DCC LED lighting and updated coupler pockets. Die-cast trucks.



SOUTHERN #654 with 2-WINDOW DOOR Item No. 13606



PAINTED, UNLETTERED Item No. 13608

1900s ERA 68' PASSENGER CAR



Longer cars with more amenities began to appear, featuring more robust frames and trucks designed for smoother operation. Today, early 1900s-era cars such as these can be experienced at museums and tourist operations, offering a glimpse into how Americans traveled as the frontier nation industrialized. The Bachmann 1900s Era 68' Passenger Car arrives newly-tooled with prototypical detail, metal wheels, and E-Z Mate® knuckle couplers.

Features include:

- Clear windows
- Detailed underframe
- Magnetically operated E-Z Mate[®] Mark II couplers
- Blackened metal wheels with RP25 contours



PENNSYLVANIA RAILROAD #8169

(illustration shown) Item No.12801



NEW YORK CENTRAL & HUDSON RIVER #610

(illustration shown) Item No. 12803



SOUTHERN PACIFIC™

(illustration shown) Item No. 12805



STRASBURG RAIL ROAD #59 "Grasshopper Level"

(illustration shown) Item No. 12807



PENNSYLVANIA RAILROAD #8177

(illustration shown) Item No. 12802



NEW YORK CENTRAL & HUDSON RIVER #702

(illustration shown) Item No. 12804



SOUTHERN PACIFICTM #1133

(illustration shown) Item No. 12806



STRASBURG RAIL ROAD #65 "Walnut Hollow"

(illustration shown) Item No. 12808



OLD-TIME BAGGAGE CAR with ROUNDED-END CLERESTORY ROOF



Suggested price: \$45.00 each



WESTERN & ATLANTIC RAILROAD #11 Item No. 15301



PENNSYLVANIA RAILROAD #6076 Item No. 15302



B&O* - ROYAL BLUE #820 Item No. 15305



VIRGINIA & TRUCKEE #21 Item No. 15307



SANTA FE #13 Item No. 15304



OLD COLONY RR #90 Item No. 15306



EAST BROAD TOP #29 Item No. 15308





OLD-TIME COMBINE CAR with ROUNDED-END CLERESTORY ROOF



Suggested price: \$45.00 each





PENNSYLVANIA RAILROAD #4239 Item No. 15202



SANTA FE #24 Item No. 15204



B&O° - ROYAL BLUE #1083 Item No. 15205



OLD COLONY RR #97 Item No. 15206



VIRGINIA & TRUCKEE #16 Item No. 15207



EAST BROAD TOP #18 Item No. 15208



NORTH POLE & SOUTHERN® "Partridge" (illustration shown) Item No. 15209



OLD-TIME COACH with ROUNDED-END CLERESTORY ROOF



Suggested price: \$45.00 each



WESTERN & ATLANTIC RAILROAD #63 Item No. 15101



PENNSYLVANIA RAILROAD #8175 Item No. 15102



SANTA FE #93 Item No. 15104



B&O*- ROYAL BLUE #1059 Item No. 15105



OLD COLONY RR #108 Item No. 15106



VIRGINIA & TRUCKEE #18 Item No. 15107



EAST BROAD TOP #8 Item No. 15108



NORTH POLE & SOUTHERN®
"Turtle Dove"
(illustration shown)
Item No. 15109



1860-1880 PASSENGER CARS

Suggested price: \$45.00 each





COMBINE - PAINTED, UNLETTERED - RED Item No. 13502



COACH - PAINTED, UNLETTERED - RED Item No. 13402



COMBINE - PAINTED, UNLETTERED - YELLOW Item No. 13503



COACH - PAINTED, UNLETTERED - YELLOW Item No. 13403



COMBINE - DURANGO & SILVERTON #213 - YELLOW "Home Ranch" Item No. 13504



COACH - DURANGO & SILVERTON #257 - YELLOW "Shenandoah" Item No. 13408



COMBINE - PAINTED, UNLETTERED - GREEN Item No. 13505



COACH - PAINTED, UNLETTERED - GREEN Item No. 13405



COACH - WESTERN & ATLANTIC RAILROAD #58 Item No. 13406



1860-1880 PASSENGER CARS (continued)





COMBINE - DURANGO & SILVERTON #150 - RED "Elk Park" Item No. 13507



COACH - DURANGO & SILVERTON #270 - RED
"Yankee Girl"
Item No. 13409



COMBINE - CENTRAL PACIFIC® #20 Item No. 13509



COACH - UNION PACIFIC* #62 Item No. 13410

OPEN-SIDED EXCURSION CAR with SEATS









EAST BROAD TOP #168 Item No. 17401



ROARING CAMP & BIG TREES Item No. 17402



DURANGO & SILVERTON #410 - RED Item No. 17431



DURANGO & SILVERTON - YELLOW Item No. 17432



CUMBRES & TOLTEC #9619 Item No. 17433



CASS SCENIC RAILROAD Item No. 17445



CANADIAN 4-BAY CYLINDRICAL GRAIN HOPPER with FLASHING END OF TRAIN DEVICE







Suggested price: \$60.00 each

Bachmann's Canadian 4-Bay Cylindrical Grain Hopper features a track-powered flashing red LED light (also known as a Flashing Rear End Device or FRED). Just attach the car to the end of your HO train for a modern finishing touch. The Cylindrical Grain Hopper comes equipped with metal wheels and E-Z Mate® Mark II couplers. Operates on both DC and DCC layouts. Bachmann also offers a separate End of Train Device (Item No. 42907) that you can use to replace the rear truck/coupler on a variety of rolling stock. (See www.bachmanntrains.com for a list of compatible equipment.)







CANADA GRAIN #606902 Item No. 73801



SASKATCHEWAN #397135 Item No. 73802



CANADIAN NATIONAL #377399 Item No. 73803



CANADIAN PACIFIC #386502 Item No. 73804



CANADIAN NATIONAL **DEMONSTRATOR #370709** Item No. 73805



GOVERNMENT OF CANADA #108175 - YELLOW Item No. 73807



CP RAIL #384553 Item No. 73808



CANADIAN 4-BAY CYLINDRICAL GRAIN HOPPER

Suggested price: \$43.00 each





5ANTA FE #314783 Item No. 19102



CANADIAN NATIONAL #377375 OXIDE RED Item No. 19103



SCOULAR #1687 Item No. 19104



GOVERNMENT OF CANADA ORANGE & YELLOW #605580 Item No. 19105



GREAT NORTHERN #170627 Item No. 19111



CANADIAN NATIONAL #382005 Item No. 19113



CP RAIL #388500 Item No. 19129



CANADA GRAIN #606902 Item No. 19131



CN ENVIRONMENTAL MODE #317375 Item No. 19132



CANADIAN NATIONAL -DEMONSTRATOR #370708 Item No. 19133



GOVERNMENT OF CANADA -RED #604301 Item No. 19134



GOYERNMENT OF CANADA -YELLOW #106068 Item No. 19136



ALBERTA/EDMONTON #396444 Item No. 19138



ALBERTA HERITAGE FUND #396400 Item No. 19139



SASKATCHEWAN - WHEAT HERALD #397387 Item No. 19140





POTASH CORPORATION #1455 Item No. 19143



CN - NORTH AMERICAN LOGO #371897 Item No. 19145



TRINITY 5161 3-BAY COVERED HOPPER

Suggested price: \$59.00 each



Standing for 5161 cubic-foot capacity, the Trinity Railcar 5161 is one of the most prevalent covered hoppers currently in operation on North American railroads. Debuting in service in 1995, the type can frequently be found both in unit trains and on mixed freight manifests, with over 27,000 in service. Designed for hauling bulk commodities, the 5161 is commonly used in the transportation of grain, sugar, plastics, and dry chemicals. Bachmann's Trinity 5161 expands on our line of modern-day freight rolling stock and features separately applied components such as roof walks and brake wheels.

Features include:

- · new and existing tooling
- authentic modern-era design
- · highly detailed painted bodies with precision graphics
- · separately-applied details
- · magnetically operated E-Z Mate* Mark II couplers
- · blackened machined metal wheels with RP25 contours



CSX° #265011 (Grain Express) Item No. 70631



BNSF #479363 (Circle Cross) Item No. 70632



CANADIAN PACIFIC #121774 (SOO) Item No. 70633



NORFOLK SOUTHERN #294191 Item No. 70634





C\$X° #265196 (Grain Express) Item No. 70635



BNSF #475172 (Circle Cross) Item No. 70636



CANADIAN PACIFIC #121728 (SOO) Item No. 70637



NORFOLK SOUTHERN #294175 Item No. 70638



GATX 4180 AIRSLIDE HOPPER

Suggested price: \$59.00 each



With a capacity of 4180 cubic feet, the GATX 4180 Airslide Hopper was one of the first hoppers designed to meet a growing demand for larger bulk-transport cars suitable for shipping grain and other organic commodities. Designed and constructed by the General American Transportation Corporation, more than 5000 examples entered service between 1963 and 1980. Today, these uniquely styled cars can still be found in service, with many experiencing a second life as mandated buffer cars between the locomotives and revenue cars on unit oil and ethanol trains, and at the end of the train. The Bachmann GATX 4180 arrives with precision details, blackened metal wheels, and *E-Z Mate®* magnetic knuckle couplers.

Features include:

- · new and existing tooling
- highly detailed painted bodies with precision graphics
- · separately applied details
- · blackened machined metal wheels with RP25 contours
- · magnetically operated E-Z Mate* Mark II couplers



UNION PACIFIC® #20426 Item No. 70615



UNION PACIFIC® #20343 Item No. 70619



BURLINGTON NORTHERN #481419 Item No. 70616



BURLINGTON NORTHERN #481402 Item No. 70620



CSX° #201354 Item No. 70617



C5X* #201661 Item No. 70621



GATX #56131 Item No. 70618



GATX #57231 Item No. 70622



56' ACF CENTER-FLOW HOPPER

Suggested price: \$39.00 each







BNSF #484872 Item No. 17505



CONTINENTAL POLYMERS #3000 Item No. 17510



CP RAIL Item No. 17529



SHELL #5703 Item No. 17534



CONRAIL #892056 Item No. 17560



CSX° #256439 Item No. 17501



GREAT NORTHERN #171304 - GLACIER GREEN Item No. 17509



NEW YORK CENTRAL #892133 - GRAY Item No. 17523



CARGILL SALT #47829 Item No. 17531



CHICAGO & NORTH WESTERN" #46099 Item No. 17559



ORE CAR

Suggested price: \$39.00 each





CP RAIL #375514 (Multimark) Item No. 18602



NORFOLK & WESTERN #21998 Item No. 18603



PENNSYLVANIA #14517 TUSCAN RED Item No. 18605



UNION PACIFIC® #64194 Item No. 18610



DULUTH, MISSABE & IRON RANGE #71323 MINERAL RED Item No. 18611



WESTERN PACIFIC™ #6210 Item No. 18612



UNION PACIFIC* #229683 (illustration shown) Item No. 18613



PENNSYLVANIA #14510 - BLACK Item No. 18614

55-TON 2-BAY USRA OUTSIDE-BRACED HOPPER with REMOVABLE COAL LOAD

Suggested price: \$41.00 each



BALTIMORE & OHIO* #723046 (Capitol Dome) Item No. 19509



INTERSTATE #5612 Item No. 19513



NEW YORK CENTRAL #72721 - BIG FOUR Item No. 19517



WADDELL COAL MINING COURS ?

WADDELL COAL #101 Item No. 19515



BURLINGTON #189301 Item No. 19518











ERIE #159106 Item No. 19516



PENNSYLVANIA #164298 Item No. 19519



BETHLEHEM STEEL 100-TON THREE-BAY HOPPER



Suggested price: \$42.00 each



Features removeable coal or stone load.





UNION PACIFIC® #36255 Item No. 18702



UNION PACIFIC® #36328 Item No. 18717



CSX* #326160 Item No. 18705



CSXº #326123 Item No. 18718



CONRAIL #488506 Item No. 18712



CONRAIL #488733 Item No. 18720



PENNSYLVANIA #226136 - YELLOW BALL Item No. 18713



PENNSYLVANIA #227291 - YELLOW BALL Item No. 18724



PENNSYLVANIA POWER & LIGHT #263 Item No. 18716



PENNSYLVANIA POWER & LIGHT #281 Item No. 18725



BETHLEHEM STEEL 100-TON THREE-BAY HOPPER (continued)

Suggested price: \$42.00 each



DETROIT, TOLEDO & IRONTON

Item No. 18730



DETROIT, TOLEDO & IRONTON #1733

Item No. 18719



WESTERN MARYLAND* #63834 Item No. 18737



WESTERN MARYLAND® #63894 Item No. 18748



NORFOLK SOUTHERN #145275 Item No. 18740



NORFOLK SOUTHERN #146522 Item No. 18728



CHESSIE SYSTEM (C&O*) #142315 Item No. 18744



CHESSIE SYSTEM (C&O*) #142374 Item No. 18729



CSX° #351302 (Ease Up) Item No. 18726



CSX* #351318 (Ease Up) Item No. 18727



WHEELING & LAKE ERIE #621 Item No. 18734



40' QUAD HOPPER

Suggested price: \$35.00 each







PENNSYLVANIA #249907 - BLACK Item No. 17603



SOUTHERN #352450 Item No. 17604



CHESAPEAKE & OHIO° #71511 Item No. 17605



NORFOLK & WESTERN #12986 Item No. 17607



ROCK ISLAND #10468 Item No. 17608



CHRISTMAS - NP&S° CLAUS COAL MINES #401225 Item No. 17609



40' QUAD HOPPER (continued)

Suggested price: \$35.00 each



CSX* #141944 - GRAY & YELLOW Item No. 17615



NICKEL PLATE ROAD #34078 Item No. 17623



BOY SCOUTS OF AMERICA® MERIT BADGE Item No. 17629



CSX* #141948 Item No. 17618



NEW HAVEN #81023 Item No. 17624



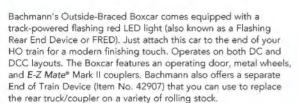
NORFOLK & WESTERN #12988 Item No. 17642





50'6" OUTSIDE-BRACED BOXCAR with FLASHING END OF TRAIN DEVICE

Suggested price: \$65.00 each



(See www.bachmanntrains.com for a list of compatible equipment.)







RAILBOX #32411 Item No. 14901



BURLINGTON NORTHERN #219327 Item No. 14902



CSX*#129782 Item No. 14904



NORFOLK SOUTHERN #400028 Item No. 14906



CONRAIL #166313 Item No. 14907



FRISCO #44213 Item No. 14908



50'6" OUTSIDE-BRACED BOXCAR with FLASHING END OF TRAIN DEVICE (continued)



VALDOSTA SOUTHERN #6006 Item No. 14909



BERLIN MILLS RAILWAY #266 Item No. 14911



BATH & HAMMONDSPORT #25105 Item No. 14910



MONTANA RAIL LINK #20090 Item No. 14912



PAN AM® RAILWAYS #31993 (illustration shown) Item No. 14913

50'6" OUTSIDE-BRACED SLIDING-DOOR BOXCAR

Suggested price: \$49.00 each

Operating sliding doors, 100-ton roller-bearing trucks, metal wheels, detailed underframe, optional tack boards included, and *E-Z Mate*® Mark II couplers.





BNSF #725425 Item No. 19613



UNION PACIFIC® #357006 Item No. 19615



PORT HURON & DETROIT #1021 Item No. 19614





50' PLUG-DOOR BOXCAR







Suggested price: \$40.00 each





Santa To

BOY SCOUTS OF AMERICA* ADVENTURE LANDSCAPE Item No. 18013

SANTA FE #152086 Item No. 18016





NORFOLK SOUTHERN #650012 Item No. 18018

CSX° #198271 Item No. 18019











CHRISTMAS NP&5° -SANTA'S BAKERY #19129

(illustration shown) Item No. 18024

UNION PACIFIC® #499194 Item No. 18038





TRACK-CLEANING 40' BOXCAR

Suggested price: \$62.00 each



Our Track Cleaning Boxcar includes a removable dry pad (dishwasher-safe).

Replacement pads are available.

The Damage Control Car and Impact Car were used in engineer training for the proper handing of cargo. To simulate the prototype, our cars of this style have a clear body shell with a painted screen and printed cargo load.



TRACK CLEANING REPLACEMENT PADS

(2 per pack) Item No. 16949 Suggested price: \$26.00



UNION PACIFIC® #195220

(Damage Control Car) Item No. 16316



MISSOURI PACIFIC™#46960 Item No. 16318



NEW HAVEN - STATE OF MAINE #45062 Item No. 16320



WESTERN PACIFIC™ #19522 - SILVER (Feather Car) Item No. 16322



SANTA FE #14112 (Shock Control) Item No. 16324



LOUISVILLE & NASHVILLE® #40550 (Impact Demo Car)

mpact Demo Car) Item No. 16325





READING #111212 Item No. 16326



40' BOXCAR

Suggested price: \$40.00 each







GREAT NORTHERN #2357 Item No. 16001



CHESAPEAKE & OHIO* #13098 Item No. 16002



BOSTON & MAINE #2109 Item No. 16003



CP RAIL #60026 Item No. 16004



B&O® #466063 - SENTINEL Item No. 16005



D&RGW" #68968 Item No. 16006



DELAWARE & HUDSON #19691 Item No. 16009



NEW YORK CENTRAL #177769 JADE GREEN Item No. 16011



SOUTHERN #260907 Item No. 16013



PRR #92496 - MERCHANDISE SERVICE Item No. 16014



NEW HAVEN #39285 - RED Item No. 16015



SEABOARD® #25255 - BEER CAR Item No. 16017



40' BOXCAR (continued)

Suggested price: \$40.00 each



SOUTHERN PACIFIC** #163231 OVERNIGHTS Item No. 16018



UNION PACIFIC® #107272 Item No. 16019



BOY SCOUTS OF AMERICA® SCOUTS IN ACTION Item No. 16021



OMAHA ROAD" #1672 Item No. 16023



NORTH POLE ORNAMENT ARTISANS Item No. 16024



JERSEY CENTRAL #20529 (Coast Guard red) Item No. 16026



CP RAIL #45011 (Action Yellow; illustration shown) Item No. 16027



UNION PACIFIC® #9149 (Challenger Merchandise Service; illustration shown) Item No. 16028



TOLEDO, PEORIA & WESTERN #610 Item No. 16029



NEW YORK, SUSQUEHANNA & WESTERN #503 (Suzy Q) Item No. 17001



CLAUS CANDY CANE CO. Item No. 17007



MAINE CENTRAL #5527 Item No. 17011



NORTHERN PACIFIC #43099 Item No. 17015



MISSOURI PACIFIC" "HERBIE" Item No. 17022



BANGOR & AROOSTOOK #5226 Item No. 17038



40' SANTA FE MAP BOXCAR

Suggested price: \$36.00 each





In 1940, the Santa Fe Railway began painting freight cars as rolling advertisements. Refrigerator cars, boxcars, and auto cars were decorated with a system map on one side and train name slogans on the other. Bachmann is pleased to present this 40' Boxcar in ATSF map paint schemes with an operating sliding door, prototypical graphics, metal wheels and E-Z Mate[®] Mark II couplers.





GRAND CANYON #145320 Item No. 16503



EL CAPITAN #140271 Item No. 16506



CHIEF #145263 Item No. 16507



(reverse side of all cars)

40' STEAM-ERA BOXCAR

Suggested price: \$35.00 each

These boxcars from the 1930s-1950s feature steam-era prototypical paint schemes.





BALTIMORE & OHIO* #46796 Item No. 15013



DIXIE LINE #18300 Item No. 15014



WESTERN MARYLAND® #28801 Item No. 15015



SANTA FE #136023 Item No. 15016



UNION PACIFIC® #125764 Item No. 15017



HI-CUBE BOXCAR with SLIDING DOOR

Suggested price: \$49.00 each

Features E-Z Mate[®] Mark II couplers, blackened metal wheels, and road-specific opening, sliding doors.







D & R G W , 67422



ATSF #14044 (corrugated door style) Item No. 18202

RIO GRANDE™ #67422 (corrugated door style) Item No. 18204

UNION PACIFIC® #518126 (plug door design) Item No. 18205





BURLINGTON #19826 (corrugated door design) Item No. 18206

NORTHERN PACIFIC #659999 (corrugated door design) Item No. 18207

OLD-TIME BOXCAR

Suggested price: \$37.00 each

This early steam era boxcar looks great with our 4-4-0 American steam locomotives.







CHICAGO & NORTH WESTERN" #113070 Item No. 72306



CANADIAN PACIFIC #147345 Item No. 72313



NEW YORK CENTRAL & HUDSON RIVER #55749 (Grain Line; illustration shown) Item No. 72314



UNION PACIFIC* - FRUIT CAR #40316 Item No. 72315



50' STEEL REEFER

Suggested price: \$36.00 each







UNION PACIFIC® #166817 Item No. 17901



SANTA FE #56252 Item No. 17907



RAILWAY EXPRESS #7763 Item No. 17909



TROPICANA #13088 - BLUE & SILVER Item No. 17910



CONRAIL #359028 Item No. 17911



BURLINGTON #5149 Item No. 17912



TROPICANA #250 - ORANGE Item No. 17946



TROPICANA #742 - WHITE & GREEN Item No. 17947



50' EXPRESS REEFER

Suggested price: \$53.00 each



Refrigerated rail transportation revolutionized the produce industry in North America, allowing fresh commodities from the west to be sold for the first time in the east, and vice-versa. To expedite the delivery of these time-sensitive goods, railroads attached Express Reefers to their priority passenger trains, adding one or more of these specially built cars ahead of the baggage and passenger cars.

Features include:

- · highly detailed painted bodies with precision graphics
- · blackened machined metal wheels with RP25 contours
- magnetically operated E-Z Mate® Mark II couplers
- non-magnetic blackened brass axles with needlepoint bearings
- · Celcon® trucks





CANADIAN PACIFIC #5604 Item No. 75701



NEW YORK CENTRAL #6090 Item No. 75702 Thanks to the New York Central System Historical Society for providing prototype information



PACIFIC FRUIT EXPRESS #726 Item No. 75703



RAILWAY EXPRESS AGENCY #350 Item No. 75704



LEHIGH VALLEY #1175 Item No. 75705



DENVER & RIO GRANDE WESTERN™ #1613 Item No. 75706



TRACK-CLEANING REEFER

Suggested price: \$59.00 each



Includes a removable dry pad. Replacement pads are available.





AGAR PACKING COMPANY #401 Item No. 16331



EVANSVILLE PACKING CO. #63 Item No. 16332



RAMAPO VALLEY #1832 Item No. 16333



MANHATTAN BREWING CO. #9900 Item No. 16334



OPPENHEIMER CASING CO. #8004 Item No. 16335



JELKE GOOD LUCK MARGARINE #10812 Item No. 16336



TRACK CLEANING REPLACEMENT PADS

(2 per pack) Item No. 16949 Suggested price: \$26,00



40' WOOD-SIDE REEFER

Suggested price: \$45.00 each





SONOMA COUNTY WINES #6003 Item No. 19808



BRIGHT'S WINES #101 Item No. 19809



DAIRYMEN'S LEAGUE #776 Item No. 19810



TIPO TABLE WINE #279 Item No. 19811

POULTRY TRANSPORT CAR

Suggested price: \$52.00 each











LIVE POULTRY TRANSIT CO. #682 MUDD with CHICKENS Item No. 15901



LIVE POULTRY TRANSPORTATION CO. #251 with CHICKENS

Item No. 15902



PALACE LIVE POULTRY CAR CO. #4207 - SPEEDY with CHICKENS Item No. 15903



LIVE POULTRY TRANSIT CO. #732 PLOVER with TURKEYS Item No. 15906





PALACE LIVE POULTRY CO. #6834 CLUCK with CHICKENS Item No. 15907



40' ANIMATED STOCK CAR

Suggested price: \$44.00 each

Enjoy the fun action as four animal heads peek through windows on both sides as the car moves around the track. The car also features sliding doors, metal wheels, and E-Z Mate* Mark II couplers.





SOUTHERN #45659 with HORSES Item No. 19702



CHRISTMAS NP&S® #12014 with REINDEER (green and maroon)



CB&Q #52015 with CATTLE Item No. 19710





UNION PACIFIC* #43013 with HORSES Item No. 19701



CHICAGO & NORTH WESTERN" #14305 with HORSES Item No. 19703



CHRISTMAS NP&S* #12040 with REINDEER (green, cream, and maroon) Item No. 19709



FRISCO #47667 with CATTLE Item No. 19712



MKT" #47056 with HORSES Item No. 19713



40' ANIMATED STOCK CAR (continued)

Suggested price: \$44.00 each







PENNSYLVANIA #128079 with CATTLE

Item No. 19715

GREAT NORTHERN #56385 with CATTLE Item No. 19714

40' STOCK CAR

Suggested price: \$37.00 each





SANTA FE #94135 Item No. 18502



PENNSYLVANIA #128781 Item No. 18515



NEW YORK CENTRAL #2038 Item No. 18517



UNION PACIFIC® #47754 Item No. 18519



TEXAS & PACIFIC™ #24046 Item No. 18506



NORTHERN PACIFIC #81761 Item No. 18516



SOUTHERN PACIFIC™#70320 Item No. 18518



CANADIAN NATIONAL #175009 Item No. 18521



CHEMICAL TANK CAR

Suggested price: \$49.00 each







In addition to carrying essential liquids such as water, oil, and gasoline, tank cars also provide a safe and efficient means of transportation for hauling industrial chemicals. Due to the potentially volatile and sometimes corrosive nature of certain chemicals, these tank cars were designed to feature tougher construction and a specialized dome to provide greater protection for both the contents of the cars and those handling them. The Bachmann Chemical Tank Car incorporates new and existing tooling to replicate these cars in HO scale and includes detail differences per prototype, authentic road names, E-Z Mate® couplers, and blackened, machined metal wheels.



DIAMOND CHEMICALS #19419 with SMALL DOME Item No. 75801



GODCHAUX SUGAR #36372 with SMALL DOME Item No. 75802



HOOKER CHEMICALS #15686 with LARGE DOME Item No. 75803



DIAMOND CHEMICALS #19414 with SMALL DOME Item No. 75805



GODCHAUX SUGAR #36373 with SMALL DOME Item No. 75806



HOOKER CHEMICALS #15688 with LARGE DOME Item No. 75807



STAUFFER CHEMICALS #41105 with LARGE DOME Item No. 75804



HAMPSHIRE CHEMICAL #3544 with SMALL DOME Item No. 75809



ALLIED CHEMICAL/ARCADIAN #49506 with LARGE DOME Item No. 75811



STAUFFER CHEMICALS #41101 with LARGE DOME Item No. 75808



HAMPSHIRE CHEMICAL #19223 with SMALL DOME Item No. 75810



ALLIED CHEMICAL/ARCADIAN #49550 WITH LARGE DOME vltem No. 75812



TRACK-CLEANING TANK CAR

Suggested price: \$59.00 each



Includes a removable dry pad (dishwasher-safe) as shown. Replacement pads are available.



MAINTENANCE OF WAY #0017 Item No. 16301



UTLX #17842 Item No. 16302



UNLETTERED - OXIDE RED Item No. 16303



UNION PACIFIC® POTABLE WATER #909971 Item No. 16305



SHELL #1782 Item No. 16306



QUAKER STATE #783 Item No. 16307



SANTA FE #100271 - GASOLINE Item No. 16308



FRISCO #191058 - DIESEL FUEL Item No. 16309



RIO GRANDE" #X-2905 - WATER Item No. 16310





TRACK CLEANING REPLACEMENT PADS

(2 per pack) Item No. 16949 Suggested price: \$26.00



40' SINGLE-DOME TANK CAR

Suggested price: \$40.00 each





NP&S[®] #721 - FLYING REINDEER WATER Item No. 17801





TIDEWATER #1365 Item No. 17802



C. F. SIMONIN'S SONS, INC. #20157 Item No. 17803



GRAMPS #11055 Item No. 17804



STALEY MANUFACTURING CO. #604 Item No. 17805



WARREN PETROLEUM CO. #5030 Item No. 17806



ALASKA RAILROAD #9024 Item No. 17807



SHELL #1758 Item No. 17808



CLARK #9485 Item No. 17809



QUAKER STATE #781 Item No. 17810



EASTMAN CHEMICAL PRODUCTS UTLX #35294 Item No. 17811



BRITISH AMERICAN QIL #358 Item No. 17812



U.S. ARMY #11735 Item No. 17815



STAROLINE GASOLINE #438 Item No. 17817



SOUTHERN PACIFIC** #62820 Item No. 17818



TEXACO #6312 Item No. 17828



40' THREE-DOME TANK CAR

Suggested price: \$41.00 each







PROTEX INDUSTRIES #1054 Item No. 17105



SHELL #1258 Item No. 17107



PENNSYLVANIA #498647 Item No. 17108



UTLX #59814 Item No. 17109



QUAKER STATE #721 Item No. 17110



AMBROSE WINE CO. #7501 Item No. 17111



TEXACO #7518 Item No. 17112



KANOTEX #879 Item No. 17113



L. FOPPIANO WINE CO. #1112 Item No. 17114



GIBSON WINE CO. #459 Item No. 17115



WEST CHEMICAL PRODUCTS #70487 Item No. 17116



MRS. CLAUS' SPICED CIDER #2162 Item No. 17117



TRANSCONTINENTAL OIL CO. #961 Item No. 17142



55' STEEL COIL CAR with COIL LOAD

Suggested price: \$75.00 each



Steel Coil Cars are specialized freight cars designed for carrying rolls of sheet metal for industrial use. Early examples debuted in the 1960s, and today the cars are a common sight on freight trains across North America.

Features include:

- · highly detailed painted bodies
- · removable coil hoods
- · coil load
- precision graphics
- · body-mounted E-Z Mate® Mark II couplers
- non-magnetic blackened brass axles with needlepoint bearings
- Celcon® trucks





BNSF #534005 with ROUNDED HOOD Item No. 71401



CSX® #497582 with ROUNDED HOOD Item No. 71402



NORFOLK SOUTHERN #612084 with ROUNDED HOOD Item No. 71403

о мин

UNION PACIFIC® #249254 with ROUNDED HOOD Item No. 71404



SANTA FE #91921 with ROUNDED HOOD (Super Shock Control) Item No. 71405



BURLINGTON NORTHERN #576234 with ROUNDED HOOD Item No. 71406

BAO

BALTIMORE & OHIO* #8300 with ANGLED HOOD Item No. 71425



MILWAUKEE ROAD #92258 with ANGLED HOOD Item No. 71426



READING #99143 with ANGLED HOOD Item No. 71427



ROCK ISLAND #955019 with ANGLED HOOD (The Rock) Item No. 71428



50'6" DROP-END GONDOLA

Suggested price: \$47.00 each



Drop-End Gondolas feature end doors that can fold down to allow loads that are longer than the length of the car, such as pipes, beams, and rail sections, to be transported. Our Drop-End Gondola includes working posable car end doors, allowing you to recreate this practice on your model railroad.





SANTA FE #169627 Item No. 74801



BALTIMORE & OHIO* #551470 Item No. 74802



UNION PACIFIC® #30294 Item No. 74803



WESTERN MARYLAND® #5452 Item No. 74804



PENNSYLVANIA RAILROAD #371604 Item No. 74805



RIO GRANDE™ #56179 Item No. 74806





40' GONDOLA

Suggested price: \$32.00 each





PENNSYLVANIA #357625 Item No. 17202



78.2

SOUTHERN #1246 Item No. 17204



BETHLEHEM STEEL #46550 Item No. 17205



UNION PACIFIC® #65266 Item No. 17206



NORFOLK & WESTERN #70063 Item No. 17207



GREAT NORTHERN #75733 Item No. 17211



CANADIAN NATIONAL #149958 Item No. 17213



ATSF #64999 Item No. 17217



MONON #3301 Item No. 17218



NEW YORK CENTRAL #605699 Item No. 17219



DELAWARE & HUDSON #13400 Item No. 17221



SEABOARD #90255 Item No. 17222



BOSTON & MAINE #9738 Item No. 17223



CSX° #484151 Item No. 17224



BETHLEHEM STEEL #46631 - GRAY Item No. 17225



LEHIGH VALLEY #33327 - GREEN Item No. 17226



NEW HAVEN #60521 Item No. 17236

ROLLING STOCK



TRACK CLEANING 40' GONDOLA

Suggested price: \$42.00 each



(2 per pack*) Item No. 16949 Suggested price: \$26.00









DELAWARE & HUDSON #13678

Item No. 16340



PENN CENTRAL #509791

Item No. 16341



CHRISTMAS #92022 - NP&S® Item No. 16343



UNION PACIFIC® #908458 MAINTENANCE OF WAY Item No. 16342

LOUISVILLE & NASHVILLE® #40594 (traction motor car; illustration shown) Item No. 16344

OLD TIME GONDOLA

Suggested price: \$34.00 each

With similar cars found both during the Civil War and running through the Wild West, the Old Time Gondola is an essential addition to any late 1800s HO scale railroad.

Features include:

- old-time gondola design
- highly detailed painted bodies with precision graphics
- magnetically operated E-Z Mate® Mark II couplers
- · blackened machined metal wheels with RP25 contours



ATSF #966 Item No. 15401



WESTERN & ATLANTIC #127 Item No. 15403



DELAWARE & HUDSON #13161 Item No. 15405



VIRGINIA & TRUCKEE #101 Item No. 15402



UNION PACIFIC® #305 Item No. 15404



PENNSYLVANIA RAILROAD #8397

Item No. 15406



52' CENTER-BEAM FLATCAR with BULKHEADS

Performs best on 15" radius curves or greater



Center-beam cars are specialty cars designed for carrying building supplies such as cut wood, lumber, or drywall sheets. They are essentially bulkhead flatcars that have been reinforced with additional central supports for the side-loading of bulk materials.





BC RAIL #52423 Item No. 12901 • Suggested price: \$45.00



CANADIAN NATIONAL #604751 Item No. 12902 • Suggested price: \$45.00



BURLINGTON NORTHERN #615816 Item No. 12903 . Suggested price: \$45.00



NORTHERN PACIFIC #67080 Item No. 12904 * Suggested price: \$45.00 Item No. 12905 * Suggested price: \$45.00 Item No. 12906 * Suggested price: \$45.00



BNSF #615818



SOO LINE #5060



CP RAIL #316879 Item No. 12907 • Suggested price: \$45.00



TOMCO CAR #203 Item No. 12908 • Suggested price: \$45.00



BENNETT LUMBER PRODUCTS #316

(with wrapped lumber load; illustration shown) Item No. 12925 • Price to be announced



CANADIAN NATIONAL #604215

(with wrapped lumber load; illustration shown) Item No. 12926 • Price to be announced



NORTHERN PACIFIC #67022

(with wrapped lumber load; illustration shown) Item No. 12927 • Price to be announced



UNION PACIFIC® #15082

(with wrapped lumber load; illustration shown) Item No. 12928 • Price to be announced



52' AUTO CARRIER with SEDAN LOAD

Price to be announced



As the demand for automobiles grew in the postwar era, larger dealer shipments and more efficient delivery processes were required. While it had previously been common practice to deliver vehicles in boxcars, this was a cumbersome routine, as loading involved careful maneuvering, and each car could only hold a couple of vehicles. Flatcars were also used, but while loading was more efficient, space per car was still limited. In the mid-1950s, the Frisco Railroad expanded on the latter format by constructing a second level above the flatcar deck, instantly doubling the per-car capacity. Other railroads soon followed with variations of this first iteration of the "autorack" specialized car carrier.

Features include:

- Newly tooled bi-level auto transport superstructure
- · Detailed simulated wooden deck on the lower level
- Removable era-appropriate load of four sedans
- Detailed underframe
- · Separately applied brake wheel
- Magnetically operated E-Z Mate® Mark II couplers
- Blackened metal wheels with RP25 contours



PENNSYLVANIA RAILROAD #913832

(with sedan load; illustration shown) Item No. 18801



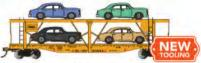
CHESAPEAKE & OHIO® #100499

(with sedan load; illustration shown) Item No. 18803



NEW YORK CENTRAL #2330

(with sedan load; illustration shown) Item No. 18802



FRISCO #95844

(with sedan load; illustration shown) Item No. 18804

52' WHEEL FLATCAR with WHEEL LOAD

Suggested price: \$49.00 each



With the friction created from steel riding on steel, wheels on locomotives and rolling stock periodically need to be replaced for safety and smooth performance. When being delivered by rail, new wheels are typically transported on flatcars that have been built or modified for this specific purpose. The Bachmann 52' Wheel Flatcar represents examples of this car found from the 1950s through the early-2000s, the prototypes of which were modified from earlier general-use flatcars. Features of the model include a newly tooled wheel transport rack and load of separate wheelsets, all finished in an authentic oxide brown.

Features include:

- · new and existing tooling
- · highly detailed painted bodies with precision graphics
- · removable plastic wheel load
- · magnetically operated E-Z Mate* Mark II couplers
- blackened machined metal running wheels with RP25 contours



NEW YORK CENTRAL #X-29499 Item No. 18936



SANTA FE #198234 Item No. 18937



CANADIAN NATIONAL #49435 Item No. 18938



PENNSYLVANIA RAILROAD #491311



52' FLATCAR

Suggested price: \$33.00 each







SANTA FE #90850 Item No. 17302



UNION PACIFIC* #59486 Item No. 17303



ERIE LACKAWANNA #8063 Item No. 17304



GREAT NORTHERN #65226 Item No. 17305



ERIE #8086 Item No. 17307



CHESSIE SYSTEM® #9106 (illustration shown) Item No. 17308



PENNSYLVANIA #469530 Item No. 17314



LOUISVILLE & NASHVILLE® #21757 Item No. 17315



CHESAPEAKE & OHIO® #80488 Item No. 17322



NORTHERN PACIFIC #63847 Item No. 17333



NORFOLK & WESTERN #32800 Item No. 17342



DESERT CAMOUFLAGE with CRATES Item No. 18934



52' CENTER-DEPRESSED FLATCAR













SANTA FE #90000

Item No. 18337 Suggested price: \$36.00



UNION PACIFIC® #50001

Item No. 18338 Suggested price: \$36.00



PENNSYLVANIA RAILROAD #435493

Item No. 18339 Suggested price: \$36.00



DESERT CAMOUFLAGE with MISSILE

Item No. 18340 Suggested price: \$45.00



NEW YORK CENTRAL #498991

Item No. 18341 Suggested price: \$36.00



CONRAIL #766048

Item No. 18342 Suggested price: \$36.00



FRISCO #3900 Item No. 18343 Suggested price: \$36.00



PAINTED UNLETTERED with TRANSFORMER

Item No. 18348 Suggested price: \$39.00



PAINTED UNLETTERED - BLACK

Item No. 18349 Suggested price: \$34.00

ACF 40' DIE-CAST LOG CAR with RESIN LOGS

Suggested price: \$75.00 each













1906-1935 VERSION Item No. 18332



Die-cast car with painted resin logs



1935-1960 VERSION Item No. 18849

ROLLING STOCK



250-TON STEAM CRANE & BOOM TENDER











Suggested price: \$89.00 each





SANTA FE Item No. 16102



DELAWARE & HUDSON Item No. 16103



CANADIAN NATIONAL Item No. 16104



READING Item No. 16110



PENNSYLVANIA RAILROAD Item No. 16114



CHESAPEAKE & OHIO® Item No. 16122



MAINTENANCE OF WAY Item No. 16138



PAINTED, UNLETTERED Item No. 16149

ROLLING STOCK



TEST WEIGHT CAR with DIE-CAST BODY

Suggested price: \$45.00 each

could be precisely calibrated. Vital for ensuring accurate railroad operations, the scales were used to check axle load limits and to determine the billing of customers for cargo loads.

















BURLINGTON NORTHERN #979006 Item No. 74402

CANADIAN NATIONAL #52257 Item No. 74403

UNION PACIFIC® #903145 Item No. 74404









PAINTED UNLETTERED - BLACK (with customizable detail parts) Item No. 74405

SANTA FE #199915 Item No. 74406

NEW YORK CENTRAL #X855W Item No. 74408

BRITISH RAILWAYS BRAKE VAN TRACK CLEANING CAR

with international style hook-and-loop couplers

Suggested price: \$67.00 each



Brake Vans are the British equivalent of the North American Caboose. Much like their stateside counterparts, they could frequently be found at the rear of freight trains through much of the 20th Century. As technology advanced, many found a second career in maintenance-of-way operations, helping to keep the rail network moving. The Bachmann British Railways Brake Van can do exactly this for your railroad. The car's exclusive dry cleaning system features a reusable track cleaning pad to keep your rails shining and your operation trouble-free.

Features include:

- · detailed body shell
- · reusable and replaceable track cleaning pad
- · all-metal wheels
- · factory-installed international-style hook-and-loop couplers
- · runs on all popular brands of HO track



SIGNAL & TELEGRAPH #KDB955094 Item No. 74901

LONDON TRANSPORT #B9550423 Item No. 74903

TRACK CLEANING REPLACEMENT PADS (2 per pack) Item No. 16949 Suggested price: \$26.00





NETWORK SOUTHEAST #ADB955009 Item No. 74902



DEPARTMENTAL #LDB952490 (electrification) Item No. 74904



SHORT BODY BAY WINDOW TRANSFER CABOOSE

Suggested price: \$79.00 each



Designed for the Missouri Pacific™ in the late 1970s, the Short Body Bay Window Caboose was one of the very last caboose styles to be built for class-one operation. With End-of-Train Devices fast replacing cabooses on the rear of road trains, the Short Body Bay Window Caboose was constructed with a design that could easily be adapted for shoving or "transfer" movements, featuring a longer platform on each end of the body for external riding. The basic design was adopted by several other railroads, including the Louisville & Nashville® (ultimately continuing in service under CSX® ownership) and Southern Pacific™, while many of the original MoPac cars continued in operation long after the Missouri Pacific™ merged into the Union Pacific® system.

Features include:

- · new and existing tooling
- · highly detailed painted bodies with precision graphics
- magnetically operated E-Z Mate® Mark II couplers
- blackened machined metal wheels with RP25 contours



C5X* #16624 Item No. 76401



SOUTHERN PACIFIC** #1



LOUISVILLE & NASHVILLE* #6600 (Family Lines System; illustration shown) Item No. 76405





MISSOURI PACIFIC" #13061 Item No. 76402



UNION PACIFIC® #13737 Item No. 76404



UNION PACIFIC® #MP 7504 (maintenance of way; illustration shown) Item No. 76406



BAY-WINDOW CABOOSE

Suggested price: \$72.00 each

Features include see-through roofwalk and ladders (except as noted), three different bay window styles per prototype, metal wheels, and E-Z Mate® Mark II couplers.







NEW YORK CENTRAL #20387 Item No. 73201



ERIE #C326 Item No. 73203



SANTA FE #999653 Item No. 73206



B&O* #C-3025 Item No. 73210



NICKEL PLATE ROAD #425 (High Speed Service)



UNION PACIFIC® #24565



DELAWARE & HUDSON #35720 Item No. 73207



SOUTHERN #X427 (without roofwalk or ladder) Item No. 73211



CSX* #904094 (illustration shown) Item No. 73212

ROLLING STOCK



NORTHEAST STEEL CABOOSE

Suggested price: \$59.00 each











PAINTED, UNLETTERED - CABOOSE RED

Item No. 16806

BOSTON & MAINE #C-120

Item No. 16818



JERSEY CENTRAL #91529

Item No. 16824



CHESSIE SYSTEM® #1879

Item No. 16826



NORFOLK and WESTERN - RED #500825

Item No. 16817



CONRAIL #18619 - BLUE

Item No. 16822



LACKAWANNA #889

Item No. 16825



WESTERN MARYLAND* #1810

(Circus scheme) Item No. 16827



NEW HAVEN #C-701

(McGinnis black & white scheme) Item No. 16828

ROLLING STOCK



36' WIDE-VISION CABOOSE

Suggested price: \$39.00 each





UNION PACIFIC® #25743

Item No. 17701



SANTA FE #999771 - RED Item No. 17704



CHESAPEAKE & OHIO® #3260 Item No. 17705



RIO GRANDE" #1511 Item No. 17706



CHESSIE® - YELLOW #C-3966 Item No. 17709



MILWAUKEE ROAD #993200 (illustration shown) Item No. 17713



NORFOLK SOUTHERN #555635

(illustration shown) Item No. 17714



CSX® #903282 Item No. 17722

STREAMLINED CABOOSE

Suggested price: \$39.00 each



BOY SCOUTS OF AMERICA® PREPARED. FOR LIFE.® Item No. 14007



SANTA FE #999628 Item No. 14008





OFF-SET CUPOLA CABOOSE

Suggested price: \$48.00 each



Featuring newly tooled window glass and added details, blackened metal wheels with RP25 contours, and E-Z Mate® Mark II couplers.





BURLINGTON #13530 Item No. 14001



WABASH #2824 Item No. 14002



NORFOLK & WESTERN #562832 Item No. 14003



GRAND TRUNK #122 Item No. 14004



BURLINGTON NORTHERN #10420 Item No. 14005



NORFOLK & WESTERN #1776 (Bicentennial) Item No. 14006



ANN ARBOR #2834 Item No. 14009



GREAT NORTHERN #X-9 Item No. 14010



OLD-TIME BOBBER CABOOSE

Suggested price: \$35.00 each





PENNSYLVANIA #476087 Item No. 18402



DURANGO & SILVERTON #0505 - YELLOW Item No. 18403



BALTIMORE & OHIO® #C-1775 Item No. 18404



LEHIGH VALLEY #2606 Item No. 18405



DENVER & RIO GRANDE" #49 Item No. 18407



SOUTHERN #209 Item No. 18408



EAST BROAD TOP #28 Item No. 18409



NORTH POLE & SOUTHERN° #12 (illustration shown) Item No. 18410



EAST BROAD TOP #27 (acorn logo; illustration shown) Item No. 18411



CASS SCENIC R.R. Item No. 18445



PAINTED, UNLETTERED - RED Item No. 18449





Magnetically Operated Knuckle Couplers

E-Z Mate® couplers make use of precision molding techniques to allow the molding of springs as an integral part of the knuckle coupler; E-Z Mate® Mark II couplers include an integrated metal coil spring. E-Z Mate® and E-Z Mate® Mark II couplers eliminate the problems and expense associated with separate coil springs.

To install E-Z Mate® and E-Z Mate® Mark II couplers, just remove the coupler pocket cover, drop in the coupler, and replace the cover. Operation is simple as well; E-Z Mate® and E-Z Mate® Mark II couplers operate with a standard metal "glad hand" and under-track magnet, and they are completely compatible with all magnetically operated knuckle couplers currently on the market. (Our under-track magnet comes with a trackside brakeman figure to indicate the magnet's position.) Coupling, uncoupling, and other yard operations are all performed with ease.



E-Z MATE® Magnetic Knuckle Couplers

12 coupler pairs per card • Suggested price: \$26.00 each card Item No. 78005

Center Shank - Medium



E-Z MATE® Magnetic Knuckle Couplers - Economy Pack

25 coupler pairs per card • Suggested price: \$43.00 each card Item No. 78105 Center Shank - Medium



E-Z MATE® MARK II Magnetic Knuckle Couplers with Metal Coil Springs

12 coupler pairs per card . Suggested price: \$33.00 each card

Item No. 78021	Over Shank - Long
Item No. 78022	Over Shank - Medium
Item No. 78024	Center Shank - Long
Item No. 78025	Center Shank - Medium
Item No. 78026	Center Shank - Short
Item No. 78027	Under Shank - Long
Item No. 78028	Under Shank - Medium
Item No. 78029	Under Shank - Short



E-Z MATE® MARK II Magnetic Knuckle Couplers with Metal Coil Springs - Economy Pack

25 coupler pairs per card • Suggested price: \$55.00 each card Item No. 78125

Center Shank - Medium

NEM COUPLER (E-Z MATE® MARK II) with Metal Coil Springs

12 coupler pairs per card • Suggested price: \$33.00 each card

This NEM Mark II coupler fits into standard European coupler pockets for simple conversion to *E-Z Mate** operation.

Item No. 78035 Center Shank - Medium





MAGNET with BRAKEMAN (1 per card)

Item No. 78999 • Suggested price: \$12.00

When placed underneath the desired location on your track setup, the E-Z Mate® magnet will activate magnetic knuckle couplers for hands-free uncoupling of rolling stock. Works with E-Z Mate® couplers and magnetic coupler systems from other manufacturers.



HOOK-AND-LOOP COUPLERS (3 pairs per pack)

Item No. 78979 • Suggested price: \$16.00

These couplers are compatible with most of our Thomas & Friends™ products and many European prototype models.





NICKEL SILVER E-Z TRACK® with CONCRETE TIES

Our Concrete Tie Track with Nickel Silver Rails will look the part on any modern era mainline railroad from the BNSF Transcon to the Amtrak® Northeast Corridor.



Concrete Tie E-Z Track®



18" RADIUS CURVED TRACK

Item No. 44701 • (4/card) Suggested price: \$21.00



22" RADIUS CURVED TRACK

Item No. 44703 • (4/card) Suggested price: \$24.50



9" STRAIGHT TERMINAL REPAILER with WIRE

Item No. 44710 • (1/card) Suggested price: \$17.00



9" STRAIGHT TRACK

Item No. 44711 • (4/card) Suggested price: \$21.00




#4 TURNOUT - LEFT

Item No. 44757 • (1/card) Suggested price: \$65.00



Item No. 44758 • (1/card) Suggested price: \$65.00





HAYES BUMPERS

Item No. 44791 • (2/card) Suggested price: \$20.00

36" CODE 100 NICKEL SILVER FLEX TRACK

Item No. 44371 • Suggested price: \$225.00 for 25 pieces (\$9.00 per individual piece of track)

Our nickel silver Code 100 Flex Track features American-style finescale ABS plastic wood-grained ties. Offered in 36" sections, this track conforms to NMRA standards.

Features include:

- · Code 100 nickel silver rail
- · American-style finescale black ABS plastic wood-grained ties
- · low-profile ties with tie plates and spike heads
- conforms to NMRA standards



36" CODE 100 NICKEL SILVER FLEX TRACK (25 pieces per box)



RAIL JOINERS (36 per card) Item No. 44499



DECODER-EQUIPPED HO SCALE NICKEL SILVER E-Z TRACK® TURNOUTS

1 per box (suggested prices shown)

Includes addressable DCC decoder compatible with all NMRA-compliant DCC controllers.







E-Z COMMAND® DCC TURNOUT - LEFT Item No. 44130 • \$83.00



E-Z COMMAND® DCC TURNOUT - RIGHT Item No. 44131 • \$83.00



E-Z COMMAND® DCC #4 TURNOUT - LEFT Item No. 44139 • \$99.00



E-Z COMMAND® DCC #4 TURNOUT - RIGHT Item No. 44140 • \$99.00



E-Z COMMAND® DCC #5 TURNOUT - LEFT Item No. 44132 • \$99.00



E-Z COMMAND® DCC #5 TURNOUT - RIGHT Item No. 44133 • \$99.00



E-Z COMMAND® DCC #5 WYE TURNOUT Item No. 44134 • \$99.00



E-Z COMMAND* DCC #6 TURNOUT - LEFT Item No. 44135 • \$109,00



E-Z COMMAND® DCC #6 TURNOUT - RIGHT Item No. 44136 • \$109.00



#6 SINGLE CROSSOVER TURNOUT - LEFT Item No. 44137 • \$135.00



E-Z COMMAND® DCC #6 SINGLE CROSSOVER TURNOUT - RIGHT Item No. 44138 • \$135.00



Bachmann's exclusive snap-fit E-Z Track® System makes set-up quick and fun!

Code 100 rail. See following pages for product photos. All analog turnouts (non-DCC) require 16V AC or DC accessory power supply for operation. Item No. 44219 16V DC Multi-Accessory Power Supply (shown in the Power Pack section) is recommended.

	AY ROADBED E-Z TRACK® by the card	Suggested price:
Item No. 44501	18" RADIUS CURVED TRACK (4/card)	\$20.00
Item No. 44502	18" RADIUS CURVED TERMINAL REPAILER with WIRE (1/card)	\$14.50
Item No. 44503	22" RADIUS CURVED TRACK (4/card)	\$25.00
Item No. 44504	33.25" RADIUS 18 DEGREE CURVED TRACK (5/card)	\$32.50
Item No. 44505	15" RADIUS CURVED TRACK (4/card)	\$22.00
Item No. 44506	28" RADIUS 18 DEGREE CURVED TRACK (5/card)	\$34.00
Item No. 44507	35.50" RADIUS 18 DEGREE CURVED TRACK (5/card)	\$34.00
Item No. 44508	33.25" RADIUS 6 DEGREE CURVED TRACK (4/card)	\$23.50
Item No. 44509	33.25" RADIUS 12 DEGREE CURVED TRACK (4/card)	\$23.50
Item No. 44510	9" STRAIGHT TERMINAL RERAILER with WIRE (1/card)	\$14.50
Item No. 44511	9" STRAIGHT TRACK (4/card)	\$20.00
Item No. 44512	3" STRAIGHT TRACK (4/card)	\$16.00
Item No. 44513	2.25" STRAIGHT TRACK (4/card)	\$17.00
Item No. 44514	4.50" STRAIGHT TRACK (4/card)	\$16.00
Item No. 44519	26" RADIUS CURVED TRACK (5/card)	\$34.00
	9" STRAIGHT RERAILER (2/card)	\$14.50
Item No. 44528		
Item No. 44529	18" RADIUS CURVED RERAILER (2/card)	\$16.50
Item No. 44530	ONE-THIRD SECTION 18" RADIUS CURVED TRACK (4/card)	\$16.00
Item No. 44531	HALF SECTION 18" RADIUS CURVED TRACK (4/card)	\$16.00
Item No. 44532	HALF SECTION 22" RADIUS CURVED TRACK (4/card)	\$21.00
Item No. 44540	30 DEGREE CROSSING (1/card)	\$23.00
Item No. 44541	90 DEGREE CROSSING (1/card)	\$28.00
Item No. 44542	60 DEGREE CROSSING (1/card)	\$23.00
Item No. 44543	45 DEGREE CROSSING (1/card)	\$23.00
Item No. 44551	NICKEL SILVER E-Z TRACK® OVAL with SPEED CONTROLLER	\$159.00
Item No. 44557	#4 TURNOUT - LEFT (1/card)	\$66.00
Item No. 44558	#4 TURNOUT - RIGHT (1/card)	\$66.00
Item No. 44559	#6 TURNOUT - LEFT (1/card)	\$75.00
Item No. 44560	#6 TURNOUT - RIGHT (1/card)	\$75.00
Item No. 44561	REMOTE TURNOUT - LEFT (1/card)	\$52.00
Item No. 44562	REMOTE TURNOUT - RIGHT (1/card)	\$52.00
Item No. 44565	#5 TURNOUT - LEFT (1/card)	\$67.00
Item No. 44566	#5 TURNOUT - RIGHT (1/card)	\$67.00
Item No. 44569	#5 WYE TURNOUT (1/card)	\$67.00
Item No. 44575	#6 REMOTE CROSSOVER TURNOUT - LEFT (1/box)	\$129.00
Item No. 44576	#6 REMOTE CROSSOVER TURNOUT - RIGHT (1/box)	\$129.00
Item No. 44591	HAYES BUMPERS (2/card)	\$20.50
Item No. 44592	TRACK CONNECTOR ASSORTMENT (2 each .75", 1", 1.25", 1.5" and 2" straight pieces per card)	\$33.00
Item No. 44593	NICKEL SILVER TRACK-POWERED FLASHING LED BUMPER	\$34.00
Item No. 44594	NICKEL SILVER E-Z TRACK® LAYOUT EXPANDER SET	\$152.00
Item No. 44596	WORLD'S GREATEST HOBBYSM TRACK PACK	\$359.00
Item No. 44597	9" POWER TERMINAL with INSULATED GAP (2/card)	\$49.00
BULK NICKEL SILVE	ER/GRAY ROADBED E-Z TRACK® by the carton	Suggested price:
Item No. 44580	18" RADIUS CURVED TRACK - BULK (50 pieces per carton)	\$199.00
Janes Nie 44E01	O" CTRAIGHT TRACK PILLY (FO signal or costs)	¢100.00

BULK PACK 36" LONG STRAIGHT (25/box) Item No. 44584

Item No. 44547

Item No. 44548 Item No. 44549

\$199.00 \$195.00 \$275.00 \$485.00 \$229.00	9" STRAIGHT TRACK - BULK (50 pieces per carton) 22" RADIUS CURVED TRACK - BULK (50 pieces per carton) 36" STRAIGHT TRACK - BULK (50 pieces per carton) 18" STRAIGHT TRACK - BULK (25 pieces per carton)	Item No. 44580 Item No. 44581 Item No. 44583 Item No. 44584 Item No. 44588
Suggested price	D NICKEL SILVER E-Z TRACK® TURNOUTS	DECODER-EQUIPPE
\$83.00	E-Z COMMAND® DCC TURNOUT - LEFT (1/box)	Item No. 44130
\$83.00	E-Z COMMAND® DCC TURNOUT - RIGHT (1/box)	Item No. 44131
\$99.00	E-Z COMMAND® DCC #5 TURNOUT - LEFT (1/box)	Item No. 44132
\$99.00	E-Z COMMAND® DCC #5 TURNOUT - RIGHT (1/box)	Item No. 44133
\$99.00	E-Z COMMAND® DCC #5 WYE TURNOUT (1/box)	Item No. 44134
ON EINAEL \$109.00	E-Z COMMAND® DCC #6 TURNOUT - LEFT (1/box)	Item No. 44135
\$109.00	E-Z COMMAND® DCC #6 TURNOUT - RIGHT (1/box)	Item No. 44136
	E-Z COMMAND® DCC #6 SINGLE CROSSOVER	Item No. 44137
\$135.00	TURNOUT - LEFT (1/box)	
	E-Z COMMAND® DCC #6 SINGLE CROSSOVER	Item No. 44138
\$135.00	TURNOUT - RIGHT (1/box)	
\$99.00	E-Z COMMAND® DCC #4 TURNOUT - LEFT (1/box)	Item No. 44139
\$99.00	E-Z COMMAND® DCC #4 TURNOUT - RIGHT (1/box)	Item No. 44140

NICKEL SILVER E-Z TRACK® REVERSING SYSTEM For auto-reversing sets only: 9" STRAIGHT TRACK (4/card) For auto-reversing sets only: 18" RADIUS CURVED TRACK (4/card)

ELECTRONIC AUTO-REVERSING NICKEL SILVER E-Z TRACK®

Suggested price:

\$238.00

\$52.50

\$52.50



Bachmann's exclusive snap-fit *E-Z Track*® System makes set-up quick and fun!

Code 100 rail. See following pages for product photos (shown in nickel silver/gray roadbed only for illustrative purpose). All analog turnouts (non-DCC) require 16V AC or DC accessory power supply for operation. Item No. 44219 16V DC Multi-Accessory Power Supply (shown in the Power Pack section) is recommended.

STEEL AL	LLOY/BLACK	ROADBED E-Z TRACK® by the card	Suggested price:
Item No.	44401	18" RADIUS CURVED TRACK (4/card)	\$16.00
Item No.	44402	18" RADIUS CURVED TERMINAL RERAILER with WIRE (1/card)	\$14.50
Item No.	44403	22" RADIUS CURVED TRACK (4/card) 9" STRAIGHT TERMINAL RERAILER with WIRE (1/card) 9" STRAIGHT TRACK (4/card) 3" STRAIGHT TRACK (4/card) 9" STRAIGHT RERAILER (2/card) 18" RADIUS CURVED RERAILER (2/card) 30 DEGREE CROSSING (1/card)	\$17.50 \$14.50 \$16.00 \$14.50 \$11.50 \$11.50
Item No.	44410		
Item No.	44411		
Item No.	44412		
Item No.	44428		
Item No.			
Item No.	Item No. 44440		
Item No. 44441	90 DEGREE CROSSING (1/card)	\$21.00	
Item No.		REMOTE TURNOUT - LEFT (1/card) REMOTE TURNOUT - RIGHT (1/card) MANUALLY OPERATED EUROPEAN UNCOUPLING TRACK (1/card)	\$47.00 \$47.00
Item No.			
Item No.			
Item No.		STEEL ALLOY TRACK-POWERED FLASHING LED BUMPER	\$31.50
Item No.		HAYES BUMPERS (2/card)	\$20.00
Item No.		STEEL ALLOY E-Z TRACK® LAYOUT EXPANDER SET	\$109.00
Item No.		STEEL ALLOY WORLD'S GREATEST HOBBY TRACK PACK	\$275.00
Item No. Item No. Item No. Item No.	44481 44483	18" RADIUS CURVED TRACK - BULK (50 pieces per carton) 9" STRAIGHT TRACK - BULK (50 pieces per carton) 22" RADIUS CURVED TRACK - BULK (50 pieces per carton) 36" STRAIGHT TRACK - BULK (25 pieces per carton)	\$129.00 \$129.00 \$179.00 \$325.00
		SORY ITEMS	Suggested price:
Item No.	42901	HO/On30 E-Z RIDERS® with BALL-BEARING ROLLERS (4 per pack)	\$95.00
Item No.	42003	36" FLAT BACK WHEEL SETS (12 per card)	\$26.00
Item No.		33" FLAT BACK WHEEL SETS (12 per card)	\$26.00
Item No.		14-PIECE E-Z TRACK®GRADUATED PIER SET	\$38.00
Item No.		8-PIECE E-Z TRACK "TALL PIER SET	\$31.50
Item No.		E-Z TRACK TRUSS BRIDGE - BLACK with TRACK-POWERED BLINK	
Item No.		STEEL ALLOY OVER-UNDER FIGURE 8 TRACK PACK	\$115.00
Item No.		PLUG-IN 3' POWER WIRE - RED	\$10.00
		E-Z TRACK*TRUSS BRIDGE - SILVER with TRACK-POWERED BLINKI	NG LIGHT \$33.50
Item No.		E-Z TRACK*TRUSS BRIDGE - SILVER WITH TRACK-POWERED BLINKI	NO LIGHT \$33.50
item No.	444/7	OXIDE RED with TRACK-POWERED BLINKING LIGHT	\$33.50
Item No.	44487	STEEL ALLOY E-Z TRACK® FIGURE 8 TRACK PACK	\$99.00
Item No.		E-Z®RAILER	\$5.00
Item No.		PLUG-IN 10' POWER EXTENSION WIRE - RED (1/card)	\$15.00
	44470	PAUL TOWNERS (2)	644.00

\$15.00 Item No. 44499 RAIL JOINERS (36/card) \$11.00 E-Z TRACK® CROSSING GATE 18-PIECE E-Z TRACK® GRADUATED PIER SET Item No. 44579 \$63.00 Item No. 44595 (for higher HO elevation & On30 clearances) \$50.00 PLUG-IN 10' REMOTE SWITCH EXTENSION WIRE - GREEN (1/card) Item No. 44598 \$19.00 Item No. 44599 SAND BUMPERS with SILVER NICKEL RAILS \$23.00 Item No. 44371 36" CODE 100 NICKEL SILVER FLEX TRACK (25 per box) Note: This item is not part of the E-Z Track® system (it does not have attached roadbed with clips). \$225.00

PLUG-IN 3' POWER WIRE RED Item No. 44477 • (1/card)

Connects Bachmann speed controller to E-Z Tracks terminal track section.



PLUG-IN 10' POWER **EXTENSION WIRE RED** Item No. 44498 (1/card)



PLUG-IN 10' REMOTE SWITCH **EXTENSION WIRE - GREEN**



15" RADIUS CURVED TRACK Item No. 44505 • (4/card)

(120%)

of a 30'

diameter

circle.



ONE-THIRD SECTION 18" RADIUS CURVED TRACK Item No. 44530 • (4/card)







HALF SECTION 18"
RADIUS CURVED TRACK
Item No. 44531 • (4/card)



18" RADIUS CURVED TRACK Item No. 44501 • (4/card)



4 pieces of track make up one third (120") of a 36" diameter circle.

18" RADIUS CURVED RERAILER



18" RADIUS CURVED TERMINAL RERAILER with WIRE



HALF SECTION 22" RADIUS CURVED TRACK

Item No. 44532 • (4/card)



22" RADIUS CURVED TRACK Item No. 44503 • (4/card)



4 pieces of track make up one quarter (90°) of a 44" diameter circle.

26" RADIUS CURVED TRACK Item No. 44519 • (5/card)



5 pieces of track make up one quarter (90°) of a 52" diameter circle.

28" RADIUS 18 DEGREE CURVED TRACK Item No. 44506 • (5/card)



5 pieces of track make up one quarter (90") of a 56" diameter circle.

33.25" RADIUS 6 DEGREE CURVED TRACK Item No. 44508 • (4/card)



33.25" RADIUS 12 DEGREE CURVED TRACK Item No. 44509 • (4/card)



33.25" RADIUS 18 DEGREE CURVED TRACK Item No. 44504 • (5/card)



5 pieces of track make up one quarter (90") of a 66.50" diameter circle.





5 pieces of track make up one quarter (90°) of a 71" diameter circle.



CONNECTOR ASSORTMENT Item No. 44592 • (10/card)



2 each .75", 1", 1.25", 1.5", and 2" straight pieces per card.

2.25" STRAIGHT TRACK Item No. 44513 • (4/card)



3" STRAIGHT TRACK Item No. 44512 • (4/card)



4.50" STRAIGHT TRACK Item No. 44514 • (4/card)



9" STRAIGHT TRACK Item No. 44511 • (4/card)



9" STRAIGHT RERAILER Item No. 44528 • (2/card)



9" STRAIGHT TERMINAL RERAILER with WIRE

Item No. 44510 • (1/card)



9" POWER TERMINAL with **INSULATED GAP** Item No. 44597 • (2/card)



For under track power connection and reverse loop operation.

30 DEGREE CROSSING Item No. 44540 • (1/card)



This 30 Degree Crossing is the centerpiece of a basic "Figure 8" track configuration. To make a 76" x 39" Figure 8 you also need: 21 pieces of 18"

> Track and 1 piece 18"

> > Terminal Rerailer.



45 DEGREE CROSSING Item No. 44543 • (1/card)



60 DEGREE CROSSING Item No. 44542 • (1/card)



90 DEGREE CROSSING Item No. 44541 • (1/card)



This 90 Degree Crossing has many useful applications in railroad design. However, if your goal is to make a "Figure 8" layout, you should start with a 30 Degree Crossing.



#4 TURNOUT - LEFT Item No. 44557 • (1/card)



#4 TURNOUT - RIGHT Item No. 44558 • (1/card)



REMOTE TURNOUT - LEFT Item No. 44561 • (1/card)



REMOTE TURNOUT - RIGHT Item No. 44562 • (1/card)



#5 TURNOUT - LEFT Item No. 44565 • (1/card)



#5 TURNOUT - RIGHT Item No. 44566 • (1/card)



#5 WYE TURNOUT Item No. 44569 • (1/card)



#6 TURNOUT - LEFT Item No. 44559 • (1/card)



#6 TURNOUT - RIGHT Item No. 44560 • (1/card)



#6 REMOTE CROSSOVER TURNOUT - LEFT Item No. 44575 • (1/box)



#6 REMOTE CROSSOVER TURNOUT - RIGHT Item No. 44576 • (1/box)



HAYES BUMPERS

Item No. 44591 • (2/card)





NICKEL SILVER E-Z TRACK® AUTO-REVERSING TRACK SYSTEM

Item No. 44547 • Suggested price: \$238.00

Featuring our electronic auto-reversing *E-Z Track**, this track set is the perfect solution for point-to-point passenger and freight transit on your layout. With a variable speed controller, you can determine the rate of travel and bring your town or city to life! Add-on track sections are also available separately (Item Nos. 44548 & 44549).

- 4 pieces of 9" straight auto-reversing E-Z Track*
- 4 pieces of 18" radius curved auto-reversing E-Z Track*
- 2 pieces of 9" straight E-Z Track*
- 2 Hayes bumpers
- · power pack and variable speed controller
- · illustrated instructions



ELECTRONIC AUTO-REVERSING NICKEL SILVER E-Z TRACK®

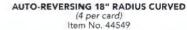
Suggested price: \$52.50 each

You can expand your autoreversing train set or track system with Electronic Auto-Reversing Nickel Silver *E-Z Track*[®] sections. Available in 9" straight and 18" radius curved sections, this electronically equipped track is specifically designed for the open-end track configuration of our auto-reversing track system, allowing you to go virtually anywhere on your layout.



AUTO-REVERSING 9" STRAIGHT (4 per card) Item No. 44548

Note: this track will not operate as reversing track unless it is used in conjunction with train set numbers 00401, 00402, 25016, 25017, 25100, or with our autoreversing track system, Item No. 44547.



RACHMANN

FIVE-BAY ROUNDHOUSE with NICKEL SILVER E-Z TRACK®

Item No. 45020 . Suggested price: \$229.00

Designed to add to #46298 DCC-equipped Turntable. See *E-Z Command®* DCC section for more details.

Features include:

- 5 locomotive stalls
- 5 pieces of 9" straight track
- 5 track ends
- · assembly required





DCC CONTROL BOX with TURNOUT DECODER

Item No. 44949 • Suggested price: \$39.00

· compatible with N, HO, On30, and O scales





This control box with turnout decoder allows you to upgrade your electrically operated analog turnouts to DCC quickly and easily. To upgrade, simply replace your analog switch box with this decoder-equipped control box. Once connected, you can assign a decoder address and operate the turnout through your DCC system. Compatible with N, HO, On30, and O scales.

HO TRACKSIDE TURNOUT DECODER

Item No. 44950 • Suggested price: \$48.00






This HO scale trackside turnout decoder lets you upgrade your electrically operated analog turnouts to DCC quickly and easily. With a decoder installed inside the trackside structure, this flexible design can be used in two ways; plug-and-play use with Bachmann's E-Z Track® system is available by snapping off break-away tabs at the bottom of the structure and plugging into the structure the appropriate wires from your track power source and turnout section. Alternatively, you can make the same connections by soldering to easily hide the wires through a hole under your layout. Once connected, you can assign a decoder address and operate the turnout through your DCC system.

DCC-EQUIPPED TURNTABLE

Item No. 46298 • Suggested price: \$319.00





This DCC-equipped motorized turntable features:

- DCC-equipped with dual-mode NMRA-compliant decoder
- track powered from track position number 4 (separate power supply not required for DCC operation)
- 16 nickel silver track positions
- gear drive
- turntable indexed to each track section for accurate alignment

- · painted maintenance building
- prototypical operator's cabin
- · designed for use with Bachmann's E-Z Track®
- · easily adaptable to other popular track systems
- spring-loaded direction switch and wires provided for DC (analog) operation, if desired

Greatest Hobby



WORLD'S GREATEST HOBBY™ FIRST RAILROAD TRACK PACK

It's never been easier to get started in model railroading! Our World's Greatest Hobby⁵¹⁶ First Railroad Track Pack contains all the track you need to build the 4' x 8' layout (shown below) featured in the included DVD, Building Your First Model Railroad. Hosted by actor and model railroad enthusiast Michael Gross, the easy-to-follow video will quickly get you on track for fun with the World's Greatest Hobby⁵¹⁶!

45-piece World's Greatest Hobby™ Your First Railroad Track Pack includes:

- World's Greatest Hobby Building Your First Model Railroad DVD, hosted by actor and model railroad enthusiast Michael Gross
- nine 9" straights
- one 9" terminal/rerailer
- one 9" rerailer
- twenty 18" radius curves
- two 3" straights
- two remote turnouts left
- two remote turnouts right
- two Hayes bumpers
- · four switch wires (green)
- one terminal wire (red)

Bachmann HO scale E-Z Track[®] features:

- clear tie spacing
- low-profile spike heads
- modeled from AAR track engineering dimensions





with STEEL ALLOY HO SCALE E-Z TRACK® Item No. 44497 • Suggested price: \$275.00



with NICKEL SILVER HO SCALE E-Z TRACK® Item No. 44596 • Suggested price: \$359.00

NICKEL SILVER E-Z TRACK® OVAL with SPEED CONTROLLER

Item No. 44551 • Suggested price: \$159.00

Get started in the snap-fit *E-Z Track*® system with the Nickel Silver *E-Z Track*® *Oval*. Comes with 12 pieces of 18® radius curved track, three pieces of straight track, one straight terminal rerailer, and a standard DC speed controller. All you need now is the HO scale train of your choice (sold separately).



STEEL ALLOY E-Z TRACK® CIRCLE

with SPEED CONTROLLER

Item No. 44214 • Suggested price: \$105.00



Locomotive not included

E-Z TRACK® AND ACCESSORIES



STEEL ALLOY F-Z TRACK® OVER-UNDER FIGURE 8 TRACK PACK

Item No. 44475 • Suggested price: \$115.00

Railroading fun gets bigger and better with our steel alloy *E-Z Track®* Over-Under Figure 8 Track Pack! Create a giant 78" x 36" over-under "Figure 8" with the 14-piece graduated pier set, 20 pieces of 18" radius curved and 4 pieces of 9" straight *E-Z Track®* included in this track pack.

Set contains:

- 19 pieces 18" radius curved track
- 1 piece 18" radius curved terminal rerailer
- · 4 pieces 9" straight track
- 14-piece graduated pier set (3.125" vertical clearance under the tallest pier)
- · power wire



STEEL ALLOY E-Z TRACK® FIGURE 8 TRACK PACK

Item No. 44487 • Suggested price: \$99.00

Includes all the steel alloy *E-Z Track*^e you need to create a complete 76" x 39" Figure 8.

Set contains:

- · 30 degree crossing track
- 21 pieces of 18" radius curved track
- 18" radius curved terminal rerailer

RACHMANN II DON ET TRACK PROBE S TRACK PACK AND IN THIS MUTT THACK WITH MASS MARKET COMMENT TO A STATE OF THE STATE OF

BACHMANN

E-Z TRACK' OVER-UNDER FIGURE 8 TRACK PACK

E-Z TRACK® LAYOUT EXPANDER SETS

With the E-Z Track® Expander Set, you can add to the track included with our train sets or create new configurations of turnouts, branchlines, and double-track mainlines on your existing railroad. Offered in steel alloy (with black roadbed) or nickel silver (with gray roadbed) versions.



STEEL ALLOY Item No. 44494 • Suggested price: \$109.00

12 pieces of snap-fit E-Z Track*, including 4 pieces of 9" straight, 4 pieces 18" radius curved track, 1 manual turnout-left, 1 manual turnout-right, and 2 bumpers



NICKEL SILVER
Item No. 44594 • Suggested price: \$152.00

12 pieces of snap-fit E-Z Track*, including 4 pieces of 9" straight, 4 pieces 18" radius curved track, 1 remote turnout-left, 1 remote turnout-right, and 2 bumpers

E-Z TRACK® AND ACCESSORIES



STEEL ALLOY E-Z TRACK® MANUALLY OPERATED EUROPEAN UNCOUPLING TRACK

Item No. 44470 • Suggested price: \$20.00

Easily uncouple your Thomas & Friends[™] trains or any European-style HO/OO rolling stock with our new European Uncoupling Track, designed specifically for our *E-Z Track*® system.



E-Z TRACK® TRUSS BRIDGE with NICKEL SILVER RAILS and TRACK-POWERED BLINKING LIGHT

Suggested price: \$33.50 each

- nickel silver rails
- 10.5" L x 4" H x 2.375" D



BLACK Item No. 44473



Item No. 44478



OXIDE RED Item No. 44479

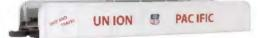


GIRDER BRIDGE with NICKEL SILVER RAILS



BLACK

Item No. 44474 • Suggested price: \$31.00



UNION PACIFIC®

Item No. 44602 • Suggested price: \$36.00



TAKE THE TRAIN

Item No. 44604 • Suggested price: \$36.00



CSX[®]

Item No. 44606 • Suggested price: \$36.00



SANTA FE

Item No. 44601 • Suggested price: \$36.00



PRR

Item No. 44603 • Suggested price: \$36.00



AMTRAK*

Item No. 44605 • Suggested price: \$36.00



NORFOLK SOUTHERN

Item No. 44607 • Suggested price: \$36.00

E-Z TRACK® TRACK-POWERED FLASHING LED BUMPER



STEEL ALLOY Item No. 44476

Suggested price: \$31.50



NICKEL SILVER Item No. 44593

Item No. 44593 Suggested price: \$34.00

E-Z TRACK® SAND BUMPERS with NICKEL SILVER RAILS (2 per card)

Item No. 44599 • Suggested price: \$23.00

Sand bumpers were typically used in the early days of railroading to provide more robust end-of-track protection than a simple wooden track bumper. In the case of some rural branch lines, they remained in use through much of the 20th century



E-Z TRACK® AND ACCESSORIES



E-Z TRACK® CROSSING GATE

Item No. 44579 • Suggested price: \$63.00

· gates automatically lower as train passes



E-Z TRACK® PIER SETS



14-PIECE GRADUATED PIER SET (3.125" vertical clearance under the tallest pier) Item No. 44471 • Suggested price: \$38.00



8-PIECE ALL-TALL PIER SET (3.125" vertical clearance) Item No. 44472 • Suggested price: \$31.50



18-PIECE GRADUATED PIER SET

(appropriate for higher HO elevations and On30 clearances; 3.875" vertical clearance under the tallest pier) Item No. 44595 • Suggested price: \$50.00

E-Zº RAILER

Item No. 44492 • Suggested price: \$5.00 Lets you simply slide your HO and On30 trains onto the track.




E-Z° MODEL RAILROADS The E-Z Track° Planning Guide & Layout Book

Item No. 99978 • Suggested price: \$31.00

With E-Z* Model Railroads, beginning and advanced modelers can learn how to set up and run a railroad using Bachmann's snap-fit E-Z Track* system. From choosing a layout style to wiring and track planning techniques, readers are walked through virtually every step of the design and construction process.

- six in-depth layouts, plus
 20 additional layout designs
- tips for beginning to advanced modelers, including weathering and scenery chapters
- 124 color pages





END OF TRAIN DEVICE with TRACK-POWERED FLASHING LED

Item No. 42907 • Suggested price: \$29.00

Replace one truck/coupler on your Bachmann freight car with this End of Train Device to finish the end of your freight train. Track powered; no wiring required. Operates on both DC and DCC layouts. This End of Train Device installs on the following HO Bachmann rolling stock with E-Z Mate* couplers and may also be compatible with some other popular brands: 50' Plug-Door Boxcar, 56' ACF Center-Flow Hopper, 50' Steel Reefer, 52'6" Flatcar with 35' Piggyback Trailer, Evans All-Door Boxcar, 27' Ore Car, Canadian 4-Bay Cylindrical Grain Hopper, and 50'6" ACF Outside Braced Sliding Door Boxcar. (See www.bachmanntrains.com for an updated list of compatible rolling stock.)



TRUCK SETS with METAL WHEELS

Suggested price: \$16.00 each



BARBER-BETTENDORF 33" FRICTION-BEARING TRUCKS with METAL WHEELS (one pair)

Item No. 42908



ANDREWS LEAF-SPRING 36" TRUCKS with METAL WHEELS

(one pair) Item No. 42910



BARBER S2 70-TON 33" ROLLER-BEARING TRUCKS with METAL WHEELS

(one pair) Item No. 42909



OLD-TIME ARCH-BAR 33" TRUCKS with METAL WHEELS

(one pair) Item No. 42911

HO/On30 E-Z RIDER5° with BALL-BEARING ROLLERS (4 per pack)

Item No. 42901 • Suggested price: \$95.00

· full electrical pick-up



WHEEL SETS

Suggested price: \$26.00 each



36" FLAT BACK WHEEL SETS (blackened metal; 12 per card)

ltem No. 42903



33" FLAT BACK WHEEL SETS

(blackened metal; 12 per card) Item No. 42904

HO NARROW GAUGE



HO SCALE NARROW GAUGE FLETCHER, JENNINGS & CO. 0-4-2ST TALYLLYN LOCOMOTIVE

Runs on N Scale track; equipped with international-style hook-and-loop couplers



Suggested price: \$179.00 each

Opened in 1866, the 2'3" gauge Talyllyn Railway was the first narrow gauge line in the UK to operate steam-powered locomotives from the start, with predecessors having their origins in the horse-drawn wagon era. Construction of the 0-4-2ST "Talyllyn" locomotive preceded its namesake railway by two years, and the engine has spent its entire working life on the line. Initially designed for hauling slate, and later revenue passenger service, the Talyllyn locomotive today hauls tourists along its 7.25-mile railway, now recognized as one of the UK's premier narrow gauge heritage lines. The Bachmann Talyllyn locomotive comes available in three prototypical paint variations, reflecting the strikingly different schemes worn over the course of its life. Scaled to HO/OO dimensions, the Talyllyn will operate on standard N Scale or HOn30/OO9 narrow gauge track, and features die-cast metal construction with operating metal drivers.

Features include:

- die-cast metal construction
- · highly detailed painted body with precision graphics
- · international-style hook-and-loop couplers
- · blackened machined metal wheels with metal drivers











TALYLLYN - BLACK Item No. 59101

TALYLLYN - RED Item No. 59102

TALYLLYN - GREEN Item No. 59103

HO SCALE NARROW GAUGE HUGHES'S LOCOMOTIVE & TRAMWAY ENGINE WORKS 0-4-25T SIR HAYDN LOCOMOTIVE

Runs on N Scale track; equipped with international-style hook-and-loop couplers



Price to be announced

Built in 1878 for the Corris Railway in Wales, Sir Haydn was employed in passenger and goods service until the line's closure in 1948, operating as Corris No. 3 under both independent ownership and as part of the Great Western Railway. In 1951, No. 3 was purchased by the newly formed Talyllyn Railway Preservation Society and was relocated to the nearby operation. It was here that the name "Sir Haydn" was given in recognition of the former owner of the Corris Railway. Today, Sir Haydn operates alongside the Talyllyn locomotive in excursion service and occasionally returns as a visiting locomotive to the Corris Railway, which has since reopened as a heritage operation.

Features include:

- · die-cast metal construction
- highly detailed painted body with precision graphics
- NARROW GAUGE

SIR HAYDN - RED (illustration shown) Item No. 59105

- international-style hook-and-loop couplers
- blackened machined metal wheels with metal drivers



SIR HAYDN - GREEN (illustration shown) Item No. 59106

HO NARROW GAUGE



HO SCALE NARROW GAUGE TALYLLYN RAILWAY COACHES

Runs on N Scale track; equipped with international-style hook-and-loop couplers



NARROW GAUGE

Suggested price: \$47.00 each

Talyllyn carriages #1 and #2 were built by Brown, Marshalls & Co of Birmingham, England, in 1866 and 1867. Both were constructed with an open interior and compartmentalized seating for each door. Carriage #4 was delivered in 1867 by the Lancaster Wagon Co. and featured a more cost-effective design than its predecessors. All three coaches remain in operation on the Talyllyn Railway today, and while none are officially named, Carriage #4 is known to railway staff as "Lulu."



TALYLLYN RAILWAY CARRIAGE #1 Item No. 77502



TALYLLYN RAILWAY CARRIAGE #2 Item No. 77503



TALYLLYN RAILWAY CARRIAGE #4
Item No. 77504



HO SCALE NARROW GAUGE FFESTINIOG RAILWAY COAL WAGGON

Runs on N Scale track; equipped with international-style hook-and-loop couplers





Price to be announced

Built in the late 1800s to carry a variety of loads, four-wheeled waggons such as these were predominantly used by the Ffestiniog Railway to haul locomotive coal for delivery. Today, they remain in pristine condition and are found on recreation goods trains during special events. This model represents Ffestiniog Railway #22, which was renumbered #26 until regaining its original designation in 2024.



FFESTINIOG RAILWAY #26 (illustration shown)

(illustration shown) Item No. 77505



FFESTINIOG RAILWAY #22

(illustration shown) Item No. 77506



N Scale Thomas & Friends™

From the Island of Sodor right to your railroad, fun adventures begin with our N scale Thomas & Friends™ line with Rapido-style couplers.

N SCALE THOMAS & FRIENDS" LOCOMOTIVES



THOMAS the TANK ENGINETM - LBSC 70 (HO model shown for illustrative purposes) Item No. 58789 • Price to be announced



ORIGIN JAMES

(HO model shown for illustrative purposes) Item No. 58791 • Suggested price: \$133.00 Item No. 58790 • Price to be announced



THOMAS the TANK ENGINE™



PERCY the SMALL ENGINE Item No. 58792 • Suggested price: \$133.00



JAMES the RED ENGINE Item No. 58793 • Suggested price: \$169.00



TOBY the TRAM ENGINE Item No. 58794 Suggested price: \$129.00



EMILY
Item No. 58795 • Suggested price: \$189.00



GORDON the EXPRESS ENGINE Item No. 58796 • Suggested price: \$199.00



PAXTON
(HO model shown for illustrative purposes)
Item No. 58797 • Suggested price: \$169.00



(HO model shown for illustrative purposes) Item No. 58798 • Suggested price: \$169.00



HENRY

(HO model shown for illustrative purposes) Item No. 58799 • Price to be announced





N SCALE THOMAS & FRIENDS™ ROLLING STOCK



HANNAH Item No. 76088 • Suggested price: \$47.00



GORDON'S EXPRESS COMPOSITE COACH (HO model shown for illustrative purposes) Item No. 76089 • Suggested price: \$56.00



GORDON'S EXPRESS BRAKE COACH (HO model shown for illustrative purposes) Item No. 76090 • Suggested price: \$56.00



HENRIETTA Item No. 76091 • Suggested price: \$45.00



EMILY'S COACH



EMILY'S BRAKE COACH Item No. 76092 • Suggested price: \$41.00 Item No. 76093 • Suggested price: \$41.00



ANNIE COACH Item No. 76094 • Suggested price: \$31.00



CLARABEL COACH Item No. 76095 • Suggested price: \$31.00



SODOR SCRAP CO. WAGON (HO model shown for illustrative purposes) Item No. 77085 • Price to be announced



OPEN WAGON - RED (HO model shown for illustrative purposes) Item No. 77086 • Price to be announced





N SCALE THOMAS & FRIENDS" ROLLING STOCK (continued)



20-TON BRAKE VAN
(illustration shown)
Item No. 77087 • Price to be annnounced



BOX VAN - GREAT WESTERN Item No. 77088 Suggested price: \$36.00



BOX VAN - SODOR FRUIT & VEGETABLE CO. Item No. 77089 Suggested price: \$36.00



BOX VAN – ICE CREAM Item No. 77090 Suggested price: \$36.00



TOAD BRAKE VAN Item No. 77091 Suggested Price: \$37.00

Emily's Passenger Set NEW

an E-Z Track® set

Item No. 24031 • Suggested price: \$325.00

Emily is a cheerful and confident locomotive with shiny decoration and gleaming brass fittings. After bravely rescuing two of her railway friends, Sir Topham Hatt rewarded Emily with a brand new pair of matching coaches. Now, you can ride along with Emily as she proudly displays her splendid passenger cars in N scale on the included 34" x 24" oval of snap-fit nickel silver E-Z Track*.

This ready-to-run train set includes:

- · Emily locomotive with coal tender
- · Emily's Coach with Rapido-style couplers
- · Emily's Brake Coach with Rapido-style couplers
- 34" x 24" oval of snap-fit nickel silver E-Z Track®, including 11 pieces of curved track,
 4 pieces of straight track, and 1 plug-in terminal rerailer
- · power pack and speed controller
- · illustrated instruction manual







N SCALE THOMAS & FRIENDS" ROLLING STOCK (continued)



S.C. RUFFEY Item No. 77092 Suggested price: \$36.00



WATER TANK Item No. 77095 Suggested price; \$40.00



OIL TANK Item No. 77093 Suggested price: \$40.00



TROUBLESOME TRUCK #1 Item No. 77096 Suggested price: \$28.00



FUEL TANK Item No. 77094 Suggested price: \$40.00



TROUBLESOME TRUCK #2 Item No. 77097 Suggested price: \$28.00





Speed Controller with Plug-In Wiring









Thomas with Annie & Clarabel

an E-Z Track® set

Item No. 24028 • Suggested price: \$275.00

Thomas and his loyal companions, Annie and Clarabel, have the task of carrying some very important passengers. Eager to please Sir Topham Hatt, they can now depart and glide down the track with ease for another on-time arrival. This electric train set is the perfect start to your N scale adventures.



This ready-to-run train set includes:

- Thomas the Tank Engine™
- · Annie coach with Rapido-style couplers
- · Clarabel coach with Rapido-style couplers
- 24" circle of snap-fit nickel silver E-Z Track^e, including 11 pieces of curved track and 1 curved plug-in terminal rerailer
- · power pack and speed controller
- · illustrated instruction manual



Percy and the Troublesome Trucks

an E-Z Track® set

Item No. 24030 • Suggested price: \$275.00

The Troublesome Trucks are needed for a hauling job, and Percy is there to make sure the work gets done without the trucks causing too much mischief! This ready-to-run electric train set comes complete with Percy the Small Engine, Troublesome Truck #1, Troublesome Truck #2, and a 24" circle of nickel silver E-Z Track*.

This ready-to-run train set includes:

- . Percy the Small Engine
- Troublesome Truck #1 with Rapido-style couplers
- Troublesome Truck #2 with Rapido-style couplers
 Troublesome Truck #2 with Rapido-style couplers
- 24" circle of snap-fit nickel silver E-Z Track*, including 11 pieces of curved track and 1 curved plug-in terminal rerailer
- · power pack and speed controller
- · illustrated instruction manual



















Roaring Rails with Digital Sound

an E-Z Track® set

Item No. 24132 • Suggested price: \$499.00

The Roaring Rails' powerful locomotive sounds its hom and rings its bell to warn everyone along the line that nothing can deter this train from finishing its route. The Roaring Rails features a DCC sound-equipped GP40 with a diesel sound package that includes a prototypical prime mover, three air horns, and bell-all in polyphonic 16-bit sound that you control with our E-Z Command® Plus digital control system.

((//SOUND VALUE))



E-Z Command* Plus Control Center with wall pack and plug-in wiring



Simultaneous control of sound, speed, direction, and lighting for realistic ACTION and FUN!

This digitally controlled train set with sound features:

- DCC sound-equipped EMD GP40 diesel locomotive with operating headlight
- boxcar
- · gondola
- · wide-vision caboose
- E-Z Command® Plus Control Center with wall pack and plug-in wiring
- · body-mounted E-Z Mate* couplers
- 34" x 24" oval of snap-fit nickel silver E-Z Track^e including 11 pieces of curved track, 4 pieces of straight track, and 1 plug-in terminal rerailer
- · illustrated instruction manual



Whistle-Stop Special with Digital Sound

an E-Z Track® set

Item No. 24133 • Suggested price: \$539.00

With a rousing whistle blast, the eagerly awaited Whistle-Stop Special announces its arrival in the station. After a blowdown and brief rest, the classic 4-6-0 is ready to chuff into the countryside for its next special delivery. This set features a DCC sound-equipped 4-6-0 with a steam sound package that includes authentic prototypical chuff, short and long whistles, bell, air compressor, and blower-all in polyphonic 16-bit sound that you control with our E-Z Command* Plus digital control system.



E-Z Command * Plus Control Center with wall pack and plug-in wiring



Simultaneous control of sound, speed, direction, and lighting for realistic ACTION and FUN!

This digitally controlled train set with sound features:

- DCC sound-equipped 4-6-0 steam locomotive with tender and operating headlight
- boxcar
- single-dome tank car
- off-set cupola caboose
- E-Z Command[®] Plus Control Center with wall pack and plug-in wiring
- · body-mounted E-Z Mate® couplers
- 34" x 24" oval of snap-fit nickel silver E-Z Track^e including 11 pieces of curved track, 4 pieces of straight track, and 1 plug-in terminal rerailer
- · illustrated instruction manual



E-Z COMMAND® SOUND VALUE TRAIN SETS









Spirit of Christmas

an E-Z Track® set

Item No. 24017 • Suggested price: \$279.00

Good things come in small packages. This is certainly true when it comes to the *Spirit of Christmas* N scale set. Perfect for under-the-tree in a small space and festively decorated for a very Merry Christmas, this ready-to-run set features:

- 0-6-0 steam locomotive and tender
- old-time combine
- · two old-time coaches
- 34" x 24" oval of snap-fit nickel silver
 E-Z Track® including 11 pieces curved track,
 4 pieces straight track, and 1 curved plug-in terminal rerailer
- · power pack and speed controller
- · illustrated instruction manual







Merry Christmas Express

an E-Z Track® set

Item No. 24027 • Suggested price: \$279.00

Ready to deliver Yuletide joy is the Merry Christmas Express. Decked out for the holidays, the train features a red North Pole & Southern® 0-6-0 steam locomotive, bow-wrapped boxcar, garland-festooned hopper, and wreath-decorated caboose. Bursting with holiday cheer in N scale, this set is ideal for a table-top display, around a miniature tree, or anywhere you want to wish one and all a very Merry Christmas.

This ready-to-run train set includes:

- USRA 0-6-0 locomotive with tender
- boxcar
- hopper
- bobber caboose
- 24" circle of snap-fit nickel silver E-Z Track*, including
 11 pieces curved track and 1 curved plug-in terminal rerailer
- · power pack and speed controller
- · illustrated instruction manual







ELECTRIC TRAIN SETS

























The Keystone

an E-Z Track® set

Item No. 24029 · Suggested price: \$279.00



Once heralded as the standard railroad of the world, the Pennsylvania Railroad was known throughout the country for its quality and reliability; its keystone emblem being synonymous with speed and efficiency in both freight and passenger transportation. With a powerful 2-6-2 Prairie steam locomotive, classic refrigerated boxcar, coal gondola, and off-set cupola caboose, this freight set is ready to make its deliveries, swiftly traversing the small towns and countryside of the eastern United States - right on time.



This ready-to-run train set includes:

- 2-6-2 Prairie steam locomotive
- 40' wood-side refrigerated boxcar
- 40' gondola
- off-set cupola caboose
- · 24" circle of snap-fit nickel silver E-Z Track* including 11 pieces of curved track and 1 curved plug-in terminal rerailer
- · power pack and speed controller
- · illustrated instruction manual



Durango & Silverton

Item No. 24020 • Suggested price: \$263.00

an E-Z Track® set

Once part of a vast network of Colorado narrow gauge railroads, the Durango & Silverton today offers one of the most spectacular steam-powered excursions in the United States, transporting passengers through the majestic canyons, forests, and pioneer towns of the Rocky Mountains. Our Durango & Silverton set pays tribute to this iconic railroad, allowing you to recreate the excitement of steam-hauled passenger railroading in N scale.



- 0-6-0 steam locomotive and tender
- old-time combine
- two old-time coaches
- 34" x 24" oval of snap-fit nickel silver E-Z Track® including 11 pieces curved track, 4 pieces straight track, and 1 curved plug-in terminal rerailer
- power pack and speed controller
- illustrated instruction manual



ELECTRIC TRAIN SETS





















Thunder Valley

an E-Z Track® set

Item No. 24013 • Suggested price: \$219.00

The rails rumble and the engine roars as the mighty Thunder Valley rounds the bend, hauling freight to destinations far and wide. This train set comes complete with Bachmann's exclusive E-Z Track* snap-fit track and roadbed system, plus:



- · an EMD GP40 diesel locomotive with operating headlight
- · steel reefer
- · three-dome tank car
- wide-vision caboose
- 24" circle of snap-fit nickel silver E-Z Track*, including 11 pieces curved track and 1 curved plug-in terminal rerailer
- · power pack and speed controller
- illustrated instruction manual







Super Chief

an E-Z Track® set

Item No. 24021 • Suggested price: \$219.00





With the pride and power of a born leader, the mighty Super Chief thunders along the rails. Spearheading the charge is an F7-A diesel locomotive with the Santa Fe's distinctive red and silver "Warbonnet" paint scheme. The N scale Super Chief ready-to-run set comes complete with:

- F7-A locomotive with operating headlight
- boxcar
- · steel gondola
- off-set cupola caboose
- · 24" circle of snap-fit nickel silver E-Z Track*, including 11 pieces curved track and 1 curved plug-in terminal rerailer
- · power pack and speed controller
- · illustrated instruction manual

































Empire Builder

an E-Z Track® set

Item No. 24009 • Suggested price: \$399.00



American railroads helped build great fortunes and the wealth of the Nation. Doing its part with a large 4-8-4 locomotive and eight cars, our Empire Builder train set comes complete with Bachmann's exclusive E-Z Track® snap-fit track and roadbed system, plus:



- a Northern 4-8-4 steam locomotive and tender with operating headlight
- · wood reefer
- · single-dome tank car
- · center-flow hopper
- plug-door boxcar · wood stock car
- · wood braced gondola
- · open quad hopper
- · off-set cupola caboose

- 44" x 24" oval of snap-fit nickel silver E-Z Track* including 11 pieces curved track, 8 pieces straight track, and
 - 1 curved plug-in terminal rerailer
- 12 telephone poles
- · 24 railroad and street signs
- power pack and speed controller
- · illustrated instruction manual





The Yard Boss

an E-Z Track® set

Item No. 24014 • Suggested price: \$259.00

When there's freight to be moved, there's nothing like the raw power of a steam locomotive to get the job done. Our Yard Boss train set comes complete with Bachmann's exclusive E-Z Track® snap-fit track and roadbed system, plus:

- 0-6-0 steam locomotive and tender
- boxcar
- quad hopper
- wide-vision caboose
- 24" circle of snap-fit nickel silver E-Z Track* including 11 pieces curved track and 1 curved plug-in terminal rerailer
- · power pack and speed controller
- illustrated instruction manual





























Speed Controller 12 Telephone Poli with Plug-In Wiring



















N SCALE

Freightmaster

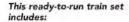
an E-Z Track® set

Item No. 24022 • Suggested price: \$295.00

With a 3,000-horsepower engine and plenty of pulling muscle, the EMD GP40 diesel locomotive ensures that the Freightmaster delivers its goods on time. This 60-piece set includes a station, signs, and telephone poles to make you the master of your own freight empire!

60 Piece Set





- EMD GP40 diesel locomotive with operating headlight
- · flatcar with container load
- · gondola
- plug-door boxcar
- wide-vision caboose
- 34" x 24" oval of snap-fit nickel silver E-Z Track*, including 11 pieces curved track, 4 pieces straight track, and 1 curved plug-in terminal rerailer
- · freight station
- · 24 railroad and street signs
- 12 telephone poles
- power pack and speed controller
- · illustrated instruction manual



Trailblazer

an E-Z Track® set

Item No. 24024 Suggested price: \$359.00

As the West developed from desolate wilderness to bustling cities, it was trains such as the Trailblazer that led America's explosive growth from coast to coast. Our 60-piece Trailblazer set with its 4-6-0 locomotive lets you experience all the excitement of the Iron Horse's journeys through the crossroads of railroading history!

This ready-to-run train set includes:

- 4-6-0 steam locomotive and tender with operating headlight
- boxcar
- · gondola
- · single-dome tank car
- old-time caboose
- 34" x 24" oval of snap-fit nickel silver E-Z Track® including 11 pieces curved track, 4 pieces straight track, and 1 curved plug-in terminal rerailer
- · train station
- 24 railroad and street signs
- 12 telephone poles
- power pack and speed controller
- illustrated instruction manual





The Stallion

an E-Z Track® set

Item No. 24025 Suggested price: \$219.00

Galloping down the rails, *The Stallion* shows its sleek lines as it races to the finish line. This spirited steed will be the champion of your N scale stable!

This ready-to-run train set includes:

- F7-A diesel locomotive with operating headlight
- gondola
- · single-dome tank car
- wide-vision caboose
- 24" circle of snap-fit nickel silver E-Z Track® including 11 pieces curved track and 1 curved plug-in terminal rerailer
- power pack and speed controller
- · illustrated instruction manual

















with Plug-In Wiring





Freight Station







Train Station













Street Signs







STREAMLINED K4 4-6-2 PACIFIC (DCC ECONAMI" SOUND VALUE EQUIPPED)

Performs best on 11.25" radius curves or greater.

Suggested price: \$479.00 each



Conceived by legendary Art-Deco designer Raymond Loewy, the Streamlined K4 was the Pennsylvania Railroad's answer to the stylish locomotive design trends of the 1940s. Rebuilt from four standard K4 locomotives for use on express passenger services such as the Jeffersonian and South Wind, the Streamlined K4s would eventually find their way onto all long-distance trains operated by the PRR. Our N Scale Streamlined K4 comes equipped with Econami™ Sound Value DCC featuring the Soundtraxx® steam package. Factory set for realism, the steam package offers a choice of 16 whistles, 6 bell types, 4 prototypical chuffs, 5 air pumps, and 5 dynamos, plus cylinder cocks, grade crossing quill, blowdown, brake squeal/ release, coupling/uncoupling, water stop, and "all aboard" announcements with coach door operation effects - all in 16-bit

polyphonic sound. Features include:

- DCC sound-equipped with Econami™ Sound Value package
- · precision motor
- · operating headlight and reverse light
- · directional Rule 17 lighting
- · die-cast boiler and chassis
- · blackened metal wheels and side rods
- separately applied details
- . E-Z Mate® Mark II couplers









PRR #1120 Item No. 53951





PRR #2665 Item No. 53952



PRR #3678 Item No. 53953



PRR #5338 Item No. 53954

STEAM LOCOMOTIVES



BALDWIN EM-1 2-8-8-4 STEAM LOCOMOTIVE (DCC ECONAMI" SOUND VALUE-EQUIPPED)

Performs best on 12.5" radius curves or greater.

Suggested price: \$529.00 each



An articulated engine that provided tremendous power at high speeds, the EM-1 was ideal for hauling passengers and heavy loads of coal up and down the Appalachian Mountains. It joins our N scale *Spectrum*® line equipped with an *Econami** SoundTraxx® steam package. Factory-set for EM-1 realism, the steam package offers a choice of 16 whistles, multiple variations of 6 bell types, 4 prototypical chuffs, 5 airpumps, and 4 dynamos plus cylinder cocks, grade crossing signal, blowdown, brake squeal/release, coupling/uncoupling, and water stop-all in 16-bit polyphonic sound.

Features include:

- DCC sound-equipped with Econami™ Sound Value package
- · dual-mode NMRA-compliant decoder
- · die-cast boiler and frame
- · twin brass flywheels
- · all-wheel pickup in engine and tender
- · soft white LED headlight and backup light
- · separately applied handrails and stanchions
- detailed backhead
- · traction-tire equipped
- · chemically blackened wheels
- · E-Z Mate Mark II couplers







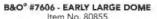


B&O* #7623 - LATER SMALL DOME Item No. 80853



B&O* #7628 - LATER SMALL DOME Item No. 80854









B&O° #7618 - EARLY LARGE DOME Item No. 80856

SCALE

4-6-4 J-3a HUDSON STEAM LOCOMOTIVE (DCC ECONAMI" SOUND VALUE-EQUIPPED)

Performs best on 11.25" radius curves or greater



Suggested price: \$469.00 each

As the 1920s progressed, the need for faster, more powerful locomotives to pull the 20th Century Limited and other famous trains along the New York Central's Water Level Route from New York to Chicago became clear. The answer was delivered by the American Locomotive Company in 1927, as the 4-6-4 Hudson type entered service along its namesake Hudson River. The Hudson became an iconic symbol of both the New York Central and fast, luxury rail travel. Factory-set for maximum realism and equipped with an Econami'' SoundTraxx® steam package, the locomotive offers a choice of 16 whistles, multiple variations of 6 bell types, 4 prototypical chuffs, 5 air pumps and 4 dynamos, plus cylinder cocks, grade-crossing signal, blowdown, brake squeal/release, coupling/uncoupling, water stop, and "all-aboard" announcements with coach door operation—all in 16-bit polyphonic sound.

Additional features include:

- DCC sound-equipped with Econami[™] Sound Value package
- · dual-mode NMRA-compliant decoder
- precision motor
- · authentic Boxpok-style drivers
- · operating headlight and tender backup light
- · completely hidden drive train
- gear drive
- separate detail parts, including bell, whistle, pop valves, and handrails
- · die-cast chassis
- metal driver axle bearings
- E-Z Mate* Mark II couplers, front and rear; extra front dummy coupler in down position included











NEW YORK CENTRAL #5405 (later, Gothic lettering)







NEW YORK CENTRAL #5420 (as delivered, Roman lettering) Item No. 53652

NEW YORK CENTRAL #5426 (as delivered, Roman lettering) Item No. 53653



STEAM LOCOMOTIVES



NORFOLK & WESTERN CLASS J 4-8-4 (DCC ECONAMI" SOUND VALUE-EQUIPPED)

Performs best on 12.5" radius curves or greater.





The "J" was the last mainline steam engine to run in the United States and continues to wow railfans in preservation today. Our N scale Class J is equipped with a *SoundTraxx® Econami*" steam package. Factory-set for Class J 4-8-4 realism, the steam package offers a choice of 16 whistles, multiple variations of 6 bell types, 4 prototypical chuffs, 5 airpumps, and 4 dynamos plus cylinder cocks, grade crossing signal, blowdown, brake squeal/release, coupling/uncoupling, water stop, and "All aboard"/coach doors—all in 16-bit polyphonic sound.

Features include:

- DCC sound-equipped with Econami" Sound Value package
- · precision motor
- · die-cast boiler, underframe, and tender frame
- · separately applied detail parts and laser-cut exterior detailing
- · die-cast finescale driver spokes
- . E-Z Mate® Mark II coupler, rear







N&W #602 Item No. 53251



N&W #608 Item No. 53252





N&W #611 Item No. 53253



STEAM LOCOMOTIVES



4-8-2 LIGHT MOUNTAIN LOCOMOTIVE (DCC ECONAMI" SOUND VALUE-EQUIPPED)

Performs best on 12.5" radius curves or greater.









Suggested price: \$399.00 each

Bachmann is delighted to offer this N scale 4-8-2 Light Mountain equipped with an Econami" SoundTraxx® steam package. Factory-set for 4-8-2 realism, the steam package offers a choice of 16 whistles, multiple variations of 6 bell types, 4 prototypical chuffs, 5 airpumps, and 4 dynamos plus cylinder cocks, grade-crossing signal, blowdown, brake squeal/release, coupling/uncoupling, water stop, and "All aboard"/coach doors—all in 16-bit polyphonic sound.

Features include:

- · DCC Econami™ sound-equipped
- dual-mode NMRA-compliant decoder
- · precision motor
- · operating headlight
- · completely hidden drive train
- · gear drive
- separate detail parts, including bell, whistle, pop valves, and handrails
- · builder's plate
- E-Z Mate[®] Mark II coupler, rear; dummy coupler, front
- · traction tires
- · die-cast chassis
- · metal driver axle bearings









SOUTHERN #1489 Item No. 53451



NEW YORK, ONTARIO & WESTERN #405 Item No. 53455



FRISCO #1501 Item No. 53456



BALDWIN 2-8-0 CONSOLIDATION LOCOMOTIVE (DCC ECONAMI" SOUND VALUE-EQUIPPED)

Performs best on 11,25" radius curves or greater.









Suggested price: \$459.00 each

The 2-8-0 was created to haul heavy coal loads over the mountains of western Pennsylvania. It went on to become a popular heavy freight locomotive across the country and around the world. N scale modelers can enjoy the sounds of this workhorse with this DCC sound-equipped Consolidation. It comes equipped with the Econami" SoundTraxx® steam package. Factory set for Baldwin 2-8-0 realism, the steam package also offers a choice of 16 whistles, multiple variations of 6 bell types, 4 prototypical chuffs, 5 airpumps, and 4 dynamos plus cylinder cocks, grade crossing signal, blowdown, brake squeal/release, coupling/uncoupling, water stop, and "All aboard"/coach doors—all in 16-bit polyphonic sound. Die-cast construction.

Features include:

- DCC sound-equipped with Econami™ Sound Value package
- · precision motor
- · operating headlight
- · completely hidden drive train
- · separate sanding lines

- · separate detail parts, including bell, whistle, pop valves, and handrails
- · builder's plate
- E-Z Mate® Mark II coupler, rear; dummy coupler, front









WESTERN PACIFIC" #35







SOUTHERN #630 Item No. 51357

NEW YORK CENTRAL #1144 Item No. 51358

BALDWIN 2-8-0 CONSOLIDATION LOCOMOTIVE (DCC READY)

Performs best on 11.25" radius curves or greater.





Suggested price: \$359.00 each



BALTIMORE & OHIO* #2810 Item No. 54151





ERIE #1679 Item No. 54152



FRISCO #1345 Item No. 54153

PENNSYLVANIA RAILROAD #7974 Item No. 54154

19TH CENTURY 4-6-0 (SOUNDTRAXX® TSUNAMI2™ DCC SOUND EQUIPPED)

Suggested price: \$399.00 each

1345



The first steam locomotive to operate in North America with the 4-6-0 wheel arrangement entered service with the Philadelphia and Reading in 1847. More railroads would come to adopt the wheel arrangement in the following decades, finding greater tractive effort in the 4-6-0 than in the 4-4-0 predecessor. The Bachmann 19th Century 4-6-0 replicates these ornate early examples, coming equipped with Soundtraxx® Tsunami2™ DCC Sound on board.

Features include:

- Soundtraxx® Tsunami2™ DCC equipped for sound, speed, direction, and lighting control
- Dual-mode NMRA-compliant decoder for use on digital (DCC) or analog (DC) systems
- · LED headlight with era-appropriate warm glow
- Die-cast chassis
- · Wood or coal tender load per prototype
- Metal side rods
- . Magnetically operated E-Z Mate Mark II couplers



Prototype shown for illustrative purposes.





CENTRAL PACIFIC #57 "Bison" with WOOD LOAD (not shown) Item No. 51470





BALTIMORE & OHIO® #147 "Thatcher Perkins" with COAL LOAD

(not shown) Item No. 51472





UNION PACIFIC® #1010 with COAL LOAD (not shown) Item No. 51471



PENNSYLVANIA RAILROAD #417 with COAL LOAD (not shown) Item No. 51473

PRAIRIE 2-6-2 & TENDER

Performs best on 11.25" radius curves or greater.

Suggested price: \$145.00 each

· E-Z Mate® Mark II couplers, front and rear.





PENNSYLVANIA RAILROAD #2765 Item No. 51553





CB&Q #2090 Item No. 51556

SANTA FE #2129 Item No. 51555



BOSTON & MAINE #1504

Item No. 51559

UNION PACIFIC® #1840 Item No. 51558



NEW YORK CENTRAL #1920 Item No. 51561



BALTIMORE & OHIO® #2451 Item No. 51560



SOUTHERN Item No. 51572

STEAM LOCOMOTIVES

N SCALE

USRA 0-6-0 SWITCHER & TENDER

Performs best on 11.25" radius curves or greater.

Suggested price: \$125.00 each





PRR #5281 Item No. 50553



BALTIMORE & OHIO® #1138 Item No. 50555



UNION PACIFIC*#4425 Item No. 50561



SANTA FE #2039 Item No. 50566





BALDWIN LOCOMOTIVE WORKS #26 Item No. 50554



NP&S° #25 - CHRISTMAS Item No. 50556



JERSEY CENTRAL #106 Item No. 50565



PAINTED, UNLETTERED - BLACK Item No. 50598

ELECTRIC LOCOMOTIVES

SCALE

GG-1 ELECTRIC (DCC SOUND VALUE-EQUIPPED)

Performs best on 11.25" radius curves or greater.

Suggested price: \$399.00 each



This DCC sound-equipped model with die-cast frame includes our Sound Value SoundTraxx® sound package with prototypical motors with blowers, pantograph extension and retraction, air compressors, short and long horns, and bell-all in 16-bit polyphonic sound.





PRR #4807 – BRUNSWICK GREEN SINGLE STRIPE



PRR #4872 – SILVER with RED STRIPE "CONGRESSIONAL" Item No. 65354

PENN CENTRAL #4853 - BLACK with WHITE LETTERING Item No. 65355

GG-1 ELECTRIC (DCC READY)

Performs best on 11.25" radius curves or greater.

Suggested price: \$349.00 each

This DCC-ready model with die-cast frame has space for DCC decoder installation of your choice.



PRR #4912 - BRUNSWICK GREEN SINGLE STRIPE Item No. 65251





PRR #4866 - SILVER with RED STRIPE "CONGRESSIONAL" Item No. 65254



PENN CENTRAL #4882 – BLACK with WHITE LETTERING Item No. 65255



SIEMENS ALC-42 DIESEL LOCOMOTIVE (TCS WOWSOUND® DCC EQUIPPED)

Performs best on 11.25" radius curves or greater.

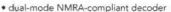
Suggested price: \$469.00 each



The future of long-distance passenger railroading is heading to N Scale. Based on the highly successful medium-distance SC-44 Charger, the ALC-42 displays a range of new features for cross-country service on America's most scenic and storied routes, including a unique nose design and cab door configuration. Bachmann's ALC-42 Charger has been developed in collaboration with Siemens Mobility, using original design documentation and prototype field recordings for maximum realism. Features include a TCS WOWSound® CD-quality 16-bit 44,100Hz decoder with Audio Assist® for easy configuration without CVs, and a Keep-Alive® device for uninterrupted operation, even over dirty track. The WOWSound® diesel-electric locomotive package includes an authentic horn, bell, prime mover, startup/shutdown, compressor, cooling fan, coupler close/release, brake release/application, crew alert, grade crossing quill, station announcements, and more.

Features include:

- Siemens-approved design
- DCC sound-equipped for sound, speed, direction, and lighting control
- true CD-quality audio in 16-bit 44,100Hz sound
- Keep-Alive® device that keeps your engine running during power interruptions due to dirty track or loss of electrical contact
- voice-guided Audio Assist^e programming tool for easy set-up of almost all decoder functionality



- · directional headlights and marker lights
- · interior corridor work lights
- · steady/alternate flashing ditch lights
- die-cast frame with separately applied windshield wipers, grab irons and detail parts

W/DW Samo

· E-Z Mate Mark II couplers



AMTRAK® #301 50th Anniversary "Day 1" Item No. 68351







AMTRAK® #300 Phase VI Item No. 68352



AMTRAK® #309 Phase VII Item No. 68353





AMTRAK® #304 Phase VI Item No. 68355





DIESEL LOCOMOTIVES



SIEMENS SCV-42 CHARGER (TCS DCC WOWSOUND® EQUIPPED)

Suggested price: \$469.00 each



The latest in passenger railroading has arrived at VIA Rail Canada" with the Siemens SCV-42 Charger. Designed to handle harsh Canadian winters while maintaining efficiency for fast corridor service, the SCV-42 is the new face of passenger transportation between major cities in eastern Canada including Windsor, Toronto, Montreal, and Quebec City. Features include a TCS WOWSound® decoder with Audio Assist® for easy configuration without CVs, and a Keep Alive® device for uninterrupted operation, even over dirty track. The WOWSound® diesel-electric locomotive package includes an authentic horn, bell, prime mover, startup/shutdown, Canadian station announcements, compressor, cooling fan, coupler close/release, brake release/application, crew alert, grade crossing quill, and more.

Features include:

- Siemens-approved design
- DCC sound-equipped for sound, speed, direction, and lighting control
- TCS true CD-quality audio in 16-bit 44,100Hz sound
- Keep-Alive* device that keeps your engine running during power interruptions due to dirty track or loss of electrical contact
- voice-guided Audio Assist® programming tool for easy setup of almost all decoder functionality
- dual-mode NMRA-compliant decoder for use on analog (DC) or digital (DCC) systems
- · LED directional headlights and marker lights
- · interior corridor work lights
- · steady/alternate flashing ditch lights
- prototypical English/French passenger announcements
- die-cast frame with separately applied windshield wipers, grab irons, and detail parts
- · E-Z Mate* Mark II couplers









VIA RAIL CANADA™ #2201 Item No. 69051

Separate-sale Siemens Venture passenger cars are available in the N rolling stock section as follows:

Item No. 74556 - VIA Rail Canada™ Coach #2801 Item No. 74557 - VIA Rail Canada™ Coach #2901

Item No. 74558 - VIA Rail Canada™ Business #2601 Item No. 74559 - VIA Rail Canada™ Business #2701

Item No. 74560 - VIA Rail Canada™ Cab Car #2301 (with DCC-operated light and sound features)

N SCALE

SIEMENS SC-44 CHARGER (TCS WOWSOUND® EQUIPPED)

Performs best on 11.25" radius curves or greater.



Suggested price: \$469.00 each

Bachmann's DCC sound-equipped SC-44 Charger is arriving in N scale! Developed in collaboration with Siemens Mobility, our model uses original design documentation and prototype field recordings for maximum realism. The model includes a TCS WOWSound® decoder featuring Audio Assist® for easy configuration without programming CVs, and a Keep-Alive® device for uninterrupted operation, even over dirty track. The WOWSound® diesel-electric locomotive sound package includes an authentic horn, bell, prime mover, start-up/shutdown, compressor, cooling fan, coupler close/release, brake release/application, crew alert, grade crossing quill, departing and arriving station announcements, and more.

Features include:

- · Siemens-approved design
- DCC sound-equipped for sound, speed, direction, and lighting control
- Keep-Alive® device that keeps your engine running during power interruptions due to dirty track or loss of electrical contact
- voice-guided Audio Assist® programming tool for easy set-up of almost all decoder functionality
- · dual-mode NMRA-compliant decoder
- · directional headlights









AMTRAK MIDWESTSM #4623 Item No. 67951



AMTRAK MIDWEST™ #4632 Item No. 67952



AMTRAK® PACIFIC SURFLINER® #2116 Item No. 67953



AMTRAK CASCADES* (WSDOT) #1403 Item No. 67954



ALTAMONT CORRIDOR EXPRESS (ACE*) #3111 Item No. 67955

ACE+>



NORTH COUNTY TRANSIT DISTRICT COASTER #5008 Item No. 67956

Amtrak, Amtrak Midwest, Amtrak Cascades, Pacific Surfliner and the respective logos are service marks of the National Railroad Passenger Corporation, WSDOT, ACE, and COASTER marks used with permission.



EMD SD40-2 (DCC ECONAMI" SOUND VALUE EQUIPPED) Performs best on 11.25" radius curves or greater.



Suggested price: \$359.00 each

Constructed from 1972 to 1989, the SD40-2 was by far the most successful of EMD's "Dash 2" series of road switchers. More than 4000 were produced, mostly for use within North America, although they have also seen use in Australia, South America, and elsewhere internationally. Their ability to handle both road freight and local switching operations ensures that they remain an essential locomotive for most major freight railroads to this day. The Bachmann SD40-2 returns to our N scale line with allnew tooling, DCC Econami™ Sound Value On Board, and a range of authentic paint schemes for the modern era.

Features include:

- DCC sound-equipped with Econami^{**} Sound Value package
- · dual-mode NMRA-compliant decoder
- · directional headlights with Rule 17 dimming
- · precision motor

- · flywheel
- die-cast frame
- separately applied detail parts
 E-Z Mate® Mark II couplers







SANTA FE #5020 Item No. 67074





CSX* #8013 (Dark Future "HTM"") Item No. 67075



NORFOLK SOUTHERN #6160

(Thoroughbred) Item No. 67076



UNION PACIFIC® #3450 Item No. 67077

DIESELLOCOMOTIVES



GP40 DIESEL LOCOMOTIVE (DCC ECONAMI SOUND VALUE-EQUIPPED)

Performs best on 11.25" radius curves or greater





The GP40 was considered the top of EMD's four-axle line when first offered in the 1960s. It was visually distinguished from earlier GPs by three radiator fans along its long hood. Bachmann's N scale Sound Value model is SoundTraxx® Econami® equipped. Factory-set for GP40 realism, the diesel package offers a choice of 5 prime movers, 16 airhorns, multiple variations of 7 bell types, 2 air compressors, and 3 couplers plus a function-activated grade-crossing signal—all in 16-bit polyphonic sound. Econami® includes adjustable auto-notching sensitivity for prototypical operation, adjustable master volume and individual sound effect volume levels, advanced consisting, and more.

Features include:

- DCC sound-equipped with Econami™ Sound Value package
- · dual-mode NMRA-compliant decoder
- · directional headlights with Rule 17 dimming
- precision motor
- flywheel
- die-cast frame
- · fine-scale handrails
- illuminated number boards
- · separately applied detail parts
- · E-Z Mate® Mark II couplers, front and rear









NORFOLK SOUTHERN #3057 Item No. 66355



UNION PACIFIC® #678 Item No. 66357



BNSF #3013 Item No. 66358



CSX* #6007 (HTM**) Item No. 66359



BURLINGTON NORTHERN #3030 Item No. 66360



CSX^a #6059 (Bright Future) Item No. 66361

DIESEL LOCOMOTIVES

N SCALE

EMD GP40 with OPERATING HEADLIGHTS

Performs best on 11.25" radius curves or greater.

Suggested price: \$145.00 each



- · directional headlights
- · all wheel drive





CSX° #4451 (HTM") (with dynamic brakes) Item No. 63560



SANTA FE #3808 (with dynamic brakes) Item No. 63563



NORFOLK SOUTHERN #3053 OPERATION LIFESAVER (with dynamic brakes) Item No. 63565



ALASKA #3009 (with dynamic brakes) Item No. 63569



BALTIMORE & OHIO* #3688 (with dynamic brakes) Item No. 63571



UNION PACIFIC* #508 (without dynamic brakes) Item No. 63562



BOSTON & MAINE #313 (without dynamic brakes) Item No. 63564



CONRAIL #3056 (with dynamic brakes) Item No. 63566



MKT™ #231 (with dynamic brakes) Item No. 63570



CANADIAN NATIONAL #6425 (GTW; without dynamic brakes) Item No. 63572

DIESEL LOCOMOTIVES



EMD GP38-2 DIESEL LOCOMOTIVE (DCC READY)

Performs best on 11.25" radius curves or greater.

Suggested price: \$179.00 each







BNSF #2273

(with dynamic brakes) Item No. 61751



CHESSIE SYSTEM® #4806

(with dynamic brakes) Item No. 61752



MILWAUKEE ROAD #355

(without dynamic brake) Item No. 61753

NORFOLK SOUTHERN #5612

(with dynamic brakes) Item No. 61754

GE 44-TON SWITCHER (DCC EQUIPPED)

Price to be announced



Built between 1940 and 1956, the General Electric 44-Ton Switcher was designed to replace steam locomotives in light freight duties, primarily finding use as yard switchers for class one railroads and industrial complexes. Among only a handful of locomotives permitted to operate with a single-person crew under common carrier regulations, the 44-Ton was also an appealing choice for shortlines. The reliability of the type ensured their longevity, and some can still be found in operation today, both on tourist railroads and in revenue service. The Bachmann N Scale 44-Ton Switcher returns with new road numbers and paint schemes never before offered in this scale.

Features include:

- Dual-mode NMRA-compliant decoder for DCC and analog operation
- LED directional headlights with Rule 17 dimming
- · Precision motor

- · Die-cast chassis
- · Separately applied handrails and single chime horn
- Magnetically operated E-Z Mate[®] Mark II couplers
- Blackened metal wheels with RP25 contours



BURLINGTON #9103

(illustration shown) Item No. 68251



SANTA FE #462

(illustration shown) Item No. 68253



PENNSYLVANIA RAILROAD #9339

(illustration shown) Item No. 68252



WESTERN MARYLAND® #75

(illustration shown) Item No. 68254



BRILL TROLLEY with OPERATING HEADLIGHT and 8-WHEEL DRIVE

Performs best on 11.25" radius curves or greater.

Suggested price: \$79.00 each











CHRISTMAS Item No. 61085



NEW ORLEANS (Desire St.) Item No. 61086



LOWELL #4131 Item No. 61088



ORANGE, CREAM & GRAY Item No. 61089



CHICAGO Item No. 61091



GREEN Item No. 61093



SIEMENS VENTURE PASSENGER CARS with LIGHTED INTERIORS



The Siemens Venture is the latest generation of medium-distance passenger railcars for North America. Constructed by Siemens Mobility in California, the Venture cars currently see use on Amtrak® state-supported services in the midwest and California, while VIA Rail Canada" has introduced the series on corridor services in eastern Canada. The Bachmann Venture Cars have been developed in collaboration with Siemens, using original design documentation to ensure prototypical accuracy. Features include fully furnished and lighted interiors, authentic road-specific details, and E-Z Mate" Mark II knuckle couplers.

Features include:

- · all-new tooling
- highly detailed painted bodies with precision graphics
- · fully furnished and lighted interiors
- · road-specific exterior configurations
- · separately-applied details



VIA RAIL CANADA" COACH #2801

(illustration shown) Item No. 74556 • Suggested price: \$139.00



VIA RAIL CANADA" COACH #2901

(illustration shown) Item No. 74557 • Suggested price: \$139.00



VIA RAIL CANADA" BUSINESS #2601

(illustration shown) Item No. 74558 • Suggested price: \$139.00





VIA RAIL CANADA" CAB CAR #2301

(with dual-mode DCC-operated light and sound features; illustration shown) Item No. 74560 • Suggested price: \$299.00



VIA RAIL CANADA" BUSINESS #2701

(illustration shown) Item No. 74559 • Suggested price: \$139.00



SIEMENS VENTURE PASSENGER CARS with LIGHTED INTERIORS (continued)







AMTRAK MIDWEST™ COACH #4002

(illustration shown) Item No. • 74561 Suggested price: \$139.00



AMTRAK MIDWEST™ COACH #4009

(illustration shown) Item No. 74563 • Suggested price: \$139.00

(illustration shown) Item No. 74562 • Suggested price: \$139.00

AMTRAK MIDWESTSM COACH #4005

AMTRAK MIDWESTSM COACH #4016

(illustration shown)

Item No. 74564 • Suggested price: \$139.00

Amtrak, Amtrak Midwest, and the respective logos are service marks of the National Railroad Passenger Corporation.

AMFLEET® I CAR with LIGHTED INTERIOR

Performs best on 12.5" radius curves or greater.

Suggested price: \$85.00 each

Developed by the Budd Company in the mid-1970s, the Amfleet[®] I was the first single-level passenger car designed exclusively for Amtrak®. With over 350 still in service across the United States today, it remains the backbone of Amtrak's single-level passenger car fleet and can be found on regional and intercity trains from coast to coast. Bachmann's N scale Amfleet[®] I features a fully detailed and lighted interior, all-metal wheels, and body-mounted E-Z Mate® Mark II couplers.









CAFÉ CAR #48177 - Phase VI Item No. 14168



COACH CLASS #82526 - Phase VI Item No. 14170



COACH CLASS #82560 - Phase VI Item No. 14172



BUSINESS CLASS #81516 - Phase VI Item No. 14169



COACH CLASS #82803 - Phase VI Item No. 14171



COACH CLASS #82568 - Phase VI Item No. 14173



85' SMOOTH-SIDE COACH with INTERIOR LIGHTING

Suggested price: \$63.00 each





BALTIMORE & OHIO®

(Avoldale)



II THE REAL PROPERTY AND IN THE

UNION PACIFIC® #5430 Item No. 14254

Item No. 14253



PRR #4292

Item No. 14256



NORFOLK & WESTERN #1728

Item No. 14257



PENNSYLVANIA #4264

(Fleet of Modernism) Item No. 14258



PENNSYLVANIA #4269

(Fleet of Modernism) Item No. 14259



PENNSYLVANIA #4296

(Fleet of Modernism) Item No. 14260



ROLLING STOCK



85' SMOOTH-SIDE OBSERVATION CAR with INTERIOR LIGHTING

Suggested price: \$63.00 each









BALTIMORE & OHIO®

(Washington) Item No. 14353



NEW YORK CENTRAL #10633

Item No. 14355



PENNSYLVANIA "Metropolitan View" (Fleet of Modernism)

Item No. 14356



UNION PACIFIC® #1576

Item No. 14357

85' STREAMLINE FLUTED COACH with LIGHTED INTERIOR

Suggested price: \$63.00 each







BALTIMORE & OHIO® Item No. 14753



SANTA FE #3083 Item No. 14755



PENNSYLVANIA RAILROAD #1572 (Oriole)

Item No. 14756



OLD-TIME PASSENGER CARS

Price to be announced

In the late 1800s, railroads were spreading fast across North America. Trips that took days by stagecoach could now be completed in a few hours with far more relative comfort. Coach Cars were designed exclusively for passengers, while Baggage Cars were configured for transporting goods and mail. Other cars known as "Combines" were built to transport both passengers and cargo.

Features include:

- 19th-century design
- Separately applied end platform handrails and truss rods underneath the car

Item No. 13453

- Magnetically operated body-mounted E-Z Mate[®] Mark II couplers
- Blackened metal wheels with RP25 contours

BAGGAGE CARS



COMBINE CARS







Item No. 13454



ACF 56' 4-BAY CENTER-FLOW HOPPER

Suggested price: \$39.00 each





KANSAS CITY SOUTHERN #286476



CSKT 256435

Item No. 17556

CSX° #256436 Item No. 17557



GREAT NORTHERN #171304 - GLACIER GREEN Item No. 17561



CONTINENTAL POLYMERS #3000 Item No. 17562



HAMMOND PLASTICS #58468 Item No. 17563



SANTA FE #101414 Item No. 17564



CP RAIL #388511 Item No. 17565



CONRAIL #892056 Item No. 17566



CHICAGO & NORTH WESTERN" #49043 Item No. 17567



CANADIAN 4-BAY CYLINDRICAL GRAIN HOPPER

Suggested price: \$37.00 each



In the second se



CANADIAN NATIONAL - DEMONSTRATOR #370708 | Item No. 19151



SANTA FE #314783 Item No. 19152



SASKATCHEWAN WHEAT HERALD #397387 Item No. 19153



GOVERNMENT OF CANADA #604301 - RED Item No. 19154



ALBERTA - EDMONTON #396444 Item No. 19155



POTASH #1455 Item No. 19156



ALBERTA - VERMILLION RIVER #396329 Item No. 19158



CANADIAN NÁTIONÁL NORTH AMERICAN LOGO #371897 Item No. 19159



CANADIAN 4-BAY CYLINDRICAL GRAIN HOPPER (continued)



SCOULAR #1687 Item No. 19160



CANADIAN NATIONAL #377375 - OXIDE RED Item No. 19161



CANADIAN NATIONAL #382005 Item No. 19163



GREAT NORTHERN #171021 Item No. 19164



CANADIAN PACIFIC #386538 Item No. 19165



GOVERNMENT OF CANADA ORANGE & YELLOW #605580 Item No. 19166



CP RAIL #388500 Item No. 19177



CANADA GRAIN #606902 Item No. 19181



GOVERNMENT OF CANADA #106068 Item No. 19184



ALBERTA - HERITAGE FUND #396400 Item No. 19189



BETHLEHEM STEEL 100-TON 3-BAY HOPPER with REMOVABLE LOAD

Suggested price: \$50.00 each



Featuring blackened metal wheels with RP25 contours and E-Z Mate® Mark II couplers.





NORFOLK SOUTHERN #145275 Item No. 18754



PENNSYLVANIA POWER & LIGHT #286 Item No. 18755



CSX° #326162 Item No. 18756



WESTERN MARYLAND* #63894 Item No. 18757

40' QUAD HOPPER

Suggested price: \$38.00 each

Designed primarily for hauling coal in bulk-unit consists, the 40' Quad Hopper could also be found frequently on mixed freights. Coming in several paint schemes, the Bachmann 40' Quad Hopper will make a great addition to any N scale freight car collection.



Features include:

- · all metal wheels
- body-mounted E-Z Mate Mark II couplers
- precision graphics





CSX* #141946 (gray & yellow) Item No. 73351



NORFOLK & WESTERN #12989 Item No. 73353



PENNSYLVANIA RAILROAD #175799 Item No. 73352



PEABODY COAL COMPANY #6687 Item No. 73354



USRA 55-TON 2-BAY HOPPER with REMOVABLE COAL LOAD

Suggested price: \$39.00 each











CLINCHFIELD® #44257 Item No. 19554



CHESAPEAKE & OHIO* #62700 Item No. 19555



BALTIMORE & OHIO® #723046 Item No. 19556



PENNSYLVANIA #705934 (Tuscan red) Item No. 19558



WADDELL COAL #103 Item No. 19561



ERIE #159100 Item No. 19562



NICKEL PLATE ROAD #99027 Item No. 19563



WESTERN MARYLAND®#10911 (speed lettering) Item No. 19564



READING #78847 Item No. 19565



WESTERN MARYLAND® #10956 (fast freight) Item No. 19566



ORE CAR

Suggested price: \$39.00 each





ALL PRODUCTS ON THESE PAGES EQUIPPED WITH BODY-MOUNTED E-Z MATE® MARK II COUPLERS





UNION PACIFIC® #64190 Item No. 18651



CP RAIL #375514 (Multimark) Item No. 18652



DULUTH, MISSABE & IRON RANGE MINERAL RED #71302 Item No. 18653



PENNSYLVANIA #14517 - TUSCAN RED Item No. 18654



SOUTHERN PACIFIC™ #345047 OXIDE RED Item No. 18656



PENNSYLVANIA #14515 - BLACK Item No. 18657



NORFOLK & WESTERN #21996 Item No. 18658



CONRAIL #500625 Item No. 18659

ROLLING STOCK



ANIMATED STOCK CAR

Suggested price: \$49.00 each





Enjoy the fun action as four animal heads peek back and forth through windows on both sides of the car as it moves down the track. The car features blackened metal wheels and body-mounted E-Z Mate* knuckle couplers.





CB&Q #52105 with CATTLE Item No. 19751

UNION PACIFIC* #43013 with HORSES



RIO GRANDE™ #34210 with CATTLE Item No. 19753

NP&S° CHRISTMAS #12040 with REINDEER Item No. 19754

STOCK CAR

Suggested price: \$45.00 each





Stock Cars, also referred to as Cattle Cars, are a type of rolling stock used to transport livestock and larger animals between farms and other destinations. They were a common sight on railroads across North America from the late 1800s right up until the mid-1950s when trucking became more economical. The Bachmann Stock Car rekindles the heyday of these fascinating railcars with a selection of attractive and authentic paint schemes.



BALTIMORE & OHIO® #46110 Item No. 71563



NEW YORK CENTRAL #2038 Item No. 71565



CANADIAN NATIONAL #175019 Item No. 71564



PENNSYLVANIA RAILROAD #128781 Item No. 71566

N SCALE

TRACK-CLEANING 50' PLUG-DOOR BOXCAR

Suggested price: \$52.00 each



This Track-Cleaning 50th Plug Door Boxcar provides an efficient and economical way to clean your track. The car's exclusive dry cleaning system features a reusable track cleaning pad. Replacement pads are also available.

• E-Z Mate® Mark II couplers



UNION PACIFIC® #499191

Item No. 16366



B&O° #478554

(blue & yellow) Item No. 16368



CSX° #198271

Item No. 16370



(left side)

CANADIAN NATIONAL #401527

(Newsprint) Item No. 16372



GREAT NORTHERN #36871

(cushioned ride) Item No. 16373





WESTERN PACIFIC" #56057

Item No. 16367



CONRAIL #229657

Item No. 16369



NORFOLK SOUTHERN #650012

Item No. 16371



(right side)



SANTA FE #6157

(Ship and Travel Santa Fe; illustration shown) Item No. 16374



N SCALE TRACK CLEANING

REPLACEMENT PADS (2 per pack) Item No. 16999 • Suggested price: \$18.50



HI-CUBE BOXCAR

Suggested price: \$43.00 each

Featuring blackened metal wheels with RP25 contours, E-Z Mate* Mark II couplers, and prototype-specific body and door styles.



ATSF #14044 (outside braced design) Item No. 18251



RIO GRANDE™ #67422 - BROWN (outside braced design) Item No. 18253



NORTHERN PACIFIC #659997 (outside braced design) Item No. 18256



NORTH POLE & SOUTHERN® #112158 - TOYS (riveted design with plug door; illustration shown) Item No. 18258







BURLINGTON NORTHERN #281460 (outside braced design) Item No. 18252



MILWAUKEE ROAD #4603 (outside braced design) Item No. 18255



UNION PACIFIC® #518169 (riveted design with plug door) Item No. 18257



ACF 50'6" OUTSIDE-BRACED SLIDING-DOOR BOXCAR

Suggested price: \$43.00 each

Operating sliding doors, 100-ton roller-bearing trucks, and metal wheels.







MIDDLETOWN & NEW JERSEY #120682 Item No. 19653



PORT ST. JOE ROUTE (APALACHICOLA NORTHERN) #5219 Item No. 19666



NORFOLK SOUTHERN (ORIGINAL) #2227 Item No. 19668



RAILBOX #32482 Item No. 19670



PAN AM® RAILWAYS #31995 (illustration shown) Item No. 19672



CSX° #129782 Item No. 19665



(ATLANTA & ST. ANDREWS BAY) #7107 Item No. 19667



CANADIAN NATIONAL #419097 Item No. 19669



DETROIT & MACKINAC #2463 (Yes Michigan) Item No. 19671



FLORIDA EAST COAST #23113 (illustration shown) Item No. 19673



AAR 40' STEEL BOXCAR

Suggested price: \$43.00 each





UP* - AUTOMATED RAILWAY #108848

Item No. 17053



BANGOR & AROOSTOOK #5227

Item No. 17056



GREAT NORTHERN #39398 Item No. 17059



PRR #92419 - MERCHANDISE SERVICE



CHRISTMAS NP&S* NORTH STAR PRESENT EXPRESS #212253 Item No. 17071





NEW YORK, SUSQUEHANNA & WESTERN #503 (Suzy Q) Item No. 17058



MISSOURI PACIFIC™ "HERBIE" Item No. 17060



BALTIMORE & OHIO® TIMESAVER #467603 Item No. 17064



WESTERN PACIFIC™ #19507 (Feather Car) Item No. 17072



OLD-TIME BOXCAR

Suggested price: \$35.00 each





CHICAGO & NORTHWESTERN" #113070 Item No. 15655



UNION LINE #5737 Item No. 15657



ROME, WATERTOWN and OGDENSBURG RR #5829 Item No. 15658



ACF 50' STEEL REEFER

Suggested price: \$37.00 each





TROPICANA #742 - WHITE & GREEN Item No. 17954



AMERICAN REFRIGERATOR TRANSIT CO.™ #3313 Item No. 17955



TROPICANA #250 - ORANGE Item No. 17956



TROPICANA #13063 BLUE & SILVER Item No. 17960



NEW YORK CENTRAL #1006 Item No. 17961



FRUIT GROWERS EXPRESS #12109 (Solid Cold) Item No. 17962



CANADIAN NATIONAL #235091

(Canadian beef) Item No. 17963



OLD-TIME WATER TANK CAR

Suggested price: \$36.00 each









WESTERN & ATLANTIC #138 Item No. 15551

CENTRAL PACIFIC #213

Item No. 15552

UNION PACIFIC® #503 Item No. 15553





U.S. MILITARY RAILROAD #110 Item No. 15554

GREAT NORTHERN #647 Item No. 15555

ROCK ISLAND #481 Item No. 15556

CHEMICAL TANK CAR

Suggested price: \$45.00 each



In addition to carrying essential liquids such as water, oil, and gasoline, tank cars also provide a safe and efficient means of transportation for hauling industrial chemicals. Due to the potentially volatile and sometimes corrosive nature of certain chemicals, these tank cars were designed to feature tougher construction and a specialized dome to provide greater protection for both the contents of the cars and those handling them. The Bachmann Chemical Tank Car incorporates new and existing tooling to replicate these cars in N Scale and includes different dome styles per prototype, authentic paint schemes, E-Z Mate® Mark II couplers, and blackened, machined metal wheels.

Features include:

- · new and existing tooling
- · highly detailed painted bodies with precision graphics
- · small or large dome style per prototype
- · magnetically operated E-Z Mate* Mark II couplers
- · blackened machined metal wheels with RP25 contours





DIAMOND CHEMICALS #19418 with SMALL DOME Item No. 75851

PENN SALT #237 with SMALL DOME Item No. 75852





HOOKER CHEMICALS #15684 with LARGE DOME Item No. 75853



3-DOME TANK CAR

Suggested price: \$37.00 each









ALL PRODUCTS ON THESE PAGES EQUIPPED WITH BODY-MOUNTED E-Z MATE® MARK II COUPLERS





PHILADELPHIA QUARTZ CO. #606 Item No. 17151



CHEMCELL #54442 Item No. 17152



NORTHERN CALIFORNIA WINERIES #6302 Item No. 17153



TRANSCONTINENTAL OIL CO. #961 Item No. 17154



CARBIDE AND CARBON CHEMICALS #307 Item No. 17155



PROTEX INDUSTRIES #1055 (illustration shown) Item No. 17160



DESOTO CHEMICAL COATINGS #3448 (illustration shown) Item No. 17161



CHRISTMAS NP&S* - NORTH POLE EGGNOG CO. #4126 (illustration shown) Item No. 17162

ROLLING STOCK



ACF 36'6" 10,000-GALLON SINGLE-DOME TANK CAR

Suggested price: \$36.00 each

SCARRO STAN



Features include:

- separate handrails and ladders
- · detailed brake rigging, air cylinders, and brake wheel



CLARK #9489 Item No. 17857



QUAKER STATE #746 Item No. 17858



ALLEGHENY REFINING #1800 Item No. 17861



UNION PACIFIC* - POTABLE WATER #909971 Item No. 17864



TEXACO #6301 Item No. 17865



C. F. SIMONIN'S SONS #20003 Item No. 17866



BELL #20389 Item No. 17867



HARTOL #407 Item No. 17868



BEEHIVE CORN SYRUP #49101

(illustration shown) Item No. 17869



40' GONDOLA with REMOVABLE COAL LOAD

Suggested price: \$32.00 each







ATSF #64999 (red oxide) Item No. 17251



BURLINGTON NORTHERN #500043 (black) Item No. 17252



PRR #390252 (Tuscan red) Item No. 17253



DENVER & RIO GRANDE WESTERN** #50435 (black) Item No. 17254



CSX° #484155 Item No. 17255



BETHLEHEM STEEL #46636 Item No. 17256



CANADIAN NATIONAL #149930 Item No. 17257



SOUTHERN #1227 Item No. 17258

ROLLING STOCK



52'6" DROP-END GONDOLA

Suggested price: \$42.00 each





First appearing in the 1920s, the Drop-End Gondola allowed for increased loading flexibility. The ends of the car would fold inwards, allowing loads that were longer than the length of the car to be carried, such as pipes or rails. The Bachmann 52'6" Drop-End Gondola comes in a variety of authentic paint schemes. Each car arrives fully assembled, featuring a highly detailed painted body with posable drop-end gates for realistic operation, blackened machined metal wheels with RP25 contours, magnetically operated *E-Z Mate** couplers, and added weight for optimum tracking performance.



FRISCO #61678 Item No. 73970



NEW YORK CENTRAL #501884 Item No. 73972



GREAT NORTHERN #72826 Item No. 73971



UNION PACIFIC® #30868 Item No. 73973

OLD-TIME GONDOLA

Suggested price: \$32.00 each







WESTERN & ATLANTIC #121 Item No. 15451



VIRGINIA & TRUCKEE #105 Item No. 15453



BALTIMORE & OHIO® #1324 Item No. 15452



LAKE SHORE & MICHIGAN SOUTHERN #13111 Item No. 15455



NEW YORK CENTRAL #47463 Item No. 15456



55' STEEL COIL CAR with COIL LOAD

Suggested price: \$59.00 each



Steel Coil Cars are specialized freight cars designed to carry rolls of sheet metal for industrial use. Early examples debuted in the 1960s, and today the cars are a common sight on freight trains across North America. These new additions to our N Scale line feature a newly tooled chassis, two prototypical hood styles replicating both early and more recent designs, and a load of six removable "steel" coils that can be placed in the prototypical cradles within the cars.

Features include:

- · new and existing tooling
- · highly detailed painted bodies with precision graphics
- · two prototypical styles of removable hoods
- · load of six removable coils
- · magnetically operated E-Z Mate® Mark II couplers
- · blackened machined metal wheels with RP25 contours





BNSF #534157 with ROUNDED HOOD Item No. 71451



CONRAIL #628021 with ANGLED HOOD Item No. 71453



CSX® #496172 with ROUNDED HOOD Item No. 71452



NORFOLK & WESTERN #169796 with ANGLED HOOD Item No. 71454

ACF 40' DIE-CAST LOG CAR

Suggested price: \$43.00 each







1906 - 1935 VERSION Item No. 18351



1935 - 1960 VERSION Item No. 18352



52' CENTER-DEPRESSED FLATCAR with SHERIDAN TANK

Suggested price: \$51.00 each



Featuring blackened metal wheels with RP25 contours and E-Z Mate* Mark II couplers.



BLACK with GREEN SHERIDAN TANK

Item No. 71386



DESERT CAMO with SHERIDAN TANK

Item No. 71387



GREEN CAMO with SHERIDAN TANK

Item No. 71388

52' CENTER-DEPRESSED FLATCAR



FRISCO #3900 Item No. 71389 • Suggested price: \$30.00



NEW YORK CENTRAL #498991 Item No. 71390 • Suggested price: \$30.00



L&N® #113202 with MISSILE Item No. 71391 • Suggested price: \$40.00



PAINTED UNLETTERED with BOILER Item No. 71395 • Suggested price: \$33.00



OLIVE DRAB MILITARY with MISSILE Item No. 71396 • Suggested price: \$40.00



DESERT MILITARY with MISSILE Item No. 71397 • Suggested price: \$40.00



PAINTED UNLETTERED - BLACK Item No. 71399 • Suggested price: \$29.00



52' FLATCAR

Suggested price: \$35.00 each







Used to haul oversized loads such as vehicles, industrial materials, or railroad maintenance equipment, 52' Flatcars were a common sight on mid-to-late 20th Century freight consists throughout North America. The Bachmann 52' Flatcar comes ready-to-run with metal wheels and body-mounted E-Z Mate® Mark II couplers.





ATSF #90852 Item No. 17351



C5X° #602360 Item No. 17352



PENNSYLVANIA RAILROAD #475465 Item No. 17353



UNION PACIFIC® #58259



CP RAIL #301565 Item No. 17355



Item No. 17354

NORFOLK & WESTERN #32804 Item No. 17356



BURLINGTON NORTHERN #612779 (illustration shown)

Item No. 17357



250-TON CRANE & BOOM TENDER

Price to be announced

Critical to the maintenance departments of most major 20th century railroads, steam-powered Crane Cars and Boom Tenders provided the means to lift and maneuver heavy equipment, from track and bridge sections to railcars being recovered from a derailment. Returning to our N Scale line with new paint schemes and road numbers. Bachmann's Crane and Boom Tender feature a fully assembled 250-ton steam crane & separate car with boom tender. The crane can swivel 360 degrees for complete prototypical action and be raised and lowered to suit your scene.

Crane car features:

- Detailed painted chassis, cab, and boom arm. with precision graphics
- Crane swivels 360 degrees
- · Removable knob adjusts the boom position and raises/lowers the hook
- Detailed underframe
- · Magnetically operated body-mounted E-Z Mate® Mark II couplers
- · Blackened metal wheels with RP25 contours

Boom Tender features:

- · Lowered body height for improved appearance
- · Separately applied brake wheel, chimney, and railroad tie load
- · Detailed underframe with separately applied truss rods
- · Magnetically operated body-mounted E-Z Mate® Mark II couplers
- · Blackened metal wheels with RP25 contours



Item No. 16153



UNION PACIFIC*

(black and green; illustration shown) Item No. 16154



36' WIDE-VISION CABOOSE

Suggested price: \$34.00 each





ATP () OFFICE OF A PARTY OF A PA

SANTA FE #999771 Item No. 70754



CSX° #3180 Item No. 70755



NORFOLK SOUTHERN #X501 Item No. 70756



CHESSIE SYSTEM® #903237 Item No. 70758



CHESAPEAKE & OHIO® #3260 Item No. 70762



RIO GRANDE" #1511 Item No. 70763



CP RAIL #434109 Item No. 70764



ALASKA #1093 Item No. 70769



CONRAIL #22138 Item No. 70770



MKT™ #127 Item No. 70771



NORTHEAST STEEL CABOOSE

Suggested price: \$45.00 each







PAINTED, UNLETTERED - CABOOSE RED Item No. 16856



WESTERN MARYLAND® #1863 (speed lettering) Item No. 16859



LEHIGH VALLEY #95002 Item No. 16867



LACKAWANNA #889 Item No. 16868



CONRAIL #18726 Item No. 16869



JERSEY CENTRAL LINES #91515 Item No. 16870

OLD-TIME BOBBER CABOOSE

Suggested price: \$32.00 each



UNION PACIFIC® Item No. 15751 SANTA FE Item No. 15753









WESTERN MARYLAND® #1200 Item No. 15755



DURANGO & SILVERTON #0505 Item No. 15757



PAINTED, UNLETTERED - RED Item No. 15758



DENVER & RIO GRANDE™ #49 Item No. 15759



E-Z TRACK® with CONCRETE TIES

Now available in N Scale, our Concrete Tie Track with Nickel Silver Rails will look the part on any modern-era mainline railroad or commuter transit system.



11.25" RADIUS CURVED TRACK

Item No. 44001 • (6/card) Suggested price: \$18.50



10" STRAIGHT TRACK Item No. 44015 • (6/card)

Suggested price: \$18.50



10" STRAIGHT TERMINAL REPAILER with WIRE

Item No. 44020 • (1/card) Suggested price: \$15.00



REMOTE TURNOUT - LEFT

Item No. 44061 • (1/card) Suggested price: \$60.00



REMOTE TURNOUT - RIGHT Item No. 44062 • (1/card)

Suggested price: \$60.00





Concrete Tie E-Z Track®

All N Scale E-Z Track on these pages feature code 80 rails.

PLUG-IN 3' POWER WIRE RED

Item No. 44477 Suggested price: \$10.00 (1/card)

Connects Bachmann speed controller to E-Z Track* terminal track section.



PLUG-IN 10' POWER **EXTENSION WIRE - RED** Item No. 44498

Suggested price: \$15.00 (1/card)



PLUG-IN 10' REMOTE SWITCH EXTENSION WIRE - GREEN

Item No. 44598 Suggested price: \$19.00 (1/card)



QUARTER SECTION 11.25" RADIUS CURVED TRACK

Item No. 44831 Suggested price: \$15.00 (6/card)



HALF SECTION 11.25" RADIUS **CURVED TRACK**

Item No. 44821 Suggested price: \$18.50 (6/card)



11.25" RADIUS **CURVED TRACK**

Item No. 44801 Suggested price: \$18.50 (6/card)

> make up one half (180") of an 11.25" radius circle.



11.25" RADIUS TERMINAL RERAILER with WIRE

Item No. 44802 Suggested price: \$14.00 (1/card)



QUARTER SECTION 12.50" RADIUS CURVED TRACK

Item No. 44832 Suggested price: \$14.00 (6/card)



HALF SECTION 12.50" RADIUS CURVED TRACK Item No. 44822

Suggested price: \$18.50 (6/card)



12.50" RADIUS CURVED TRACK

Item No. 44852 Suggested price: \$24.00 (6/card)



14" RADIUS **CURVED TRACK**

Item No. 44853 Suggested price: \$25.50 (6/card)



QUARTER SECTION 15.50" RADIUS **CURVED TRACK**

Item No. 44834 Suggested price: \$18.00 (6/card)



15.50" RADIUS CURVED TRACK

Item No. 44854 Suggested price: \$25.50 (6/card)



QUARTER SECTION 17.50" RADIUS CURVED TRACK

Item No. 44835 Suggested price: \$17.00 (6/card)



HALF SECTION 17.50" RADIUS CURVED TRACK

Item No. 44825 Suggested price: \$18.50 (6/card)



17.50" RADIUS CURVED TRACK Item No. 44855

Suggested price: \$21.50 (6/card)



QUARTER SECTION 19" RADIUS CURVED TRACK Item No. 44836

Suggested price: \$13.00 (6/card)



HALF SECTION 19" RADIUS CURVED TRACK

Item No. 44856 Suggested price: \$17.00 (6/card)



19" RADIUS CURVED TRACK

Item No. 44804 Suggested price: \$25.00 (6/card)



6 pieces of track make up one quarter (90°) of a 19"

radius circle.

ASSORTED SHORT CONNECTOR SECTIONS (two each .75", .875", 1.125", and 1.5" per card) Item No. 44899

Suggested price: \$26.00



ASSORTED SECTIONS STRAIGHT TRACK

(two each 4.50", 2.25" and 1.125" per card) Item No. 44829 Suggested price: \$31.50



5" STRAIGHT TRACK Item No. 44811 Suggested price: \$18.50 (6/card)



10" STRAIGHT TRACK Item No. 44815 Suggested price: \$29.00 (6/card)

10" STRAIGHT TERMINAL REPAILER with WIRE

Item No. 44820 Suggested price: \$14.50 (1/card)



10" STRAIGHT with UNDER-TRACK TERMINAL

Item No. 44897 Suggested price: \$17.00 (1/card)



30 DEGREE CROSSING Item No. 44840

Suggested price: \$27.00 (1/card)

This 30 Degree Crossing can be used to create a "Figure 8" track configuration. To make a 46.5" x 24" Figure 8 21 pieces of 11.25" Radius



you also need:

Curved Track, 1 piece 11.25 Radius Curved Rerailer

and 4 pieces 2.25" Straight Track.

45 DEGREE CROSSING Item No. 44843 Suggested price: \$27.00 (1/card)





All N Scale E-Z Track® on these pages feature code 80 rails. The analog turnouts shown (non-DCC) require 16V AC or DC accessory power supply for operation. Item No. 44219 16V DC Multi-Accessory Power Supply (found in the Power Pack section) is recommended for operation. You can also upgrade to DCC turnout operation with Item No. 44949 as shown in this section.

60 DEGREE CROSSING Item No. 44842 Suggested price: \$27.00 (1/card)



90 DEGREE CROSSING Item No. 44841 Suggested price: \$27.00 (1/card)



Degree Crossing can be used to create a basic Figure 8. To make a 54" x 23.5" Figure 8 you also need: 17 nieres 11 25 radius curved track 1 niero 11.25" radius curried ferminal rerailer, and 4 pieces 10" straight

track.

REMOTE **TURNOUT - LEFT** Item No. 44861 Suggested price: \$59.00 (1/card)



REMOTE **TURNOUT - RIGHT** Item No. 44862 Suggested price: \$59.00 (1/card)



#4 TURNOUT - LEFT Item No. 44863 Suggested price: \$67.00 (1/card)



#4 TURNOUT - RIGHT Item No. 44864 Suggested price: \$67.00 (1/card)



#6 TURNOUT - LEFT Item No. 44859 Suggested price: \$68.00 (1/card)



#6 TURNOUT - RIGHT Item No. 44860 Suggested price: \$68.00 (1/card)



TURNOUT - LEFT Item No. 44875 Suggested price: \$120.00

(1/card)



#6 SINGLE CROSSOVER #6 SINGLE CROSSOVER TURNOUT - RIGHT Item No. 44876 Suggested price: \$120.00 (1/card)



Suggested price: \$125.00 \$125.00 \$195.00

\$132.00

\$415.00

HAYES BUMPERS Item No. 44891 Suggested price: \$20.50 (2/card)



E-Zº RAILER	
Item No. 44887	30" STRAIGHT TRACK - BULK (25 pieces per carton)
Item No. 44884	19" RADIUS CURVED TRACK - BULK (50 pieces per carton)
Item No. 44882	10" STRAIGHT TRACK - BULK (50 pieces per carton)
Item No. 44881	5" STRAIGHT TRACK - BULK (50 pieces per carton)
Item No. 44880	11.25" RADIUS CURVED TRACK - BULK (50 pieces per carton)
BULK NICKEL SILVER/GRAY ROADBED E-Z TRACK® by the carton	

E

Item No. 44892 • Suggested price: \$5.25

Lets you simply slide your N scale trains onto the track. Compatible with all N scale track systems.





DCC CONTROL BOX with TURNOUT DECODER

Item No. 44949 • Suggested price: \$39.00

This control box with turnout decoder allows you to upgrade your electrically operated analog turnouts to DCC quickly and easily. To upgrade, simply replace your analog switch box with this decoder-equipped control box. Once connected, you can assign a decoder address and operate the turnout through your DCC system. Compatible with N. HO. On30, and O scales.





(compatible with N, HO, On30, and O scales)

NICKEL SILVER E-Z TRACK® EXPANDER SET

Item No. 44893 • Suggested price: \$167.00

With the E-Z Track* Expander Set, you can add to the track included with our train sets or create new configurations of turnouts, branchlines, and double-track mainlines on your existing railroad. E-Z Track* lets you enjoy quick assembly on floors, tables, and carpets without the need for special tools or fasteners.

Set contains:

- 4 pieces 11.25" radius curved track
- · 4 pieces 5" straight track
- 1 remote tumout-left

- 1 remote turnout-right
- 2 Hayes bumpers
- power wire



NICKEL SILVER E-Z TRACK® FIGURE 8 TRACK PACK

Item No. 44878 • Suggested price: \$102.00

Includes all the *E-Z Track*° you need to create a complete 54" x 23.5" Figure 8.

Set contains:

- 17 pieces 11.25" radius curved track
- 1 piece 11.25" radius curved terminal rerailer
- 4 pieces 10" straight track
- 90 degree crossing
- · power wire



NICKEL SILVER E-Z TRACK® OVER-UNDER FIGURE 8 TRACK PACK

Item No. 44877 • Suggested price: \$102.00

Take your N scale layout to new heights with the *E-Z Track*[®] Over-Under Figure 8 Track Pack! This pack includes all you need to create 47.25" x 22.5" over-under "figure 8" with its 16-piece graduated pier set, 20 pieces of 11.25" radius curved, and two pieces of 10" straight *E-Z Track*[®].

Set contains:

- 19 pieces 11.25" radius curved track
- 1 piece 11.25" radius curved terminal rerailer
- · 2 pieces 10" straight track
- 16-piece graduated pier set (1.875" vertical clearance under the tallest pier)
- power wire



NICKEL SILVER WORLD'S GREATEST HORBYSM FIRST RAILROAD TRACK PACK

Item No. 44896 . Suggested price: \$299.00

It's never been easier to get started in model railroading! Our World's Greatest HobbySM First Railroad Track Pack contains all the track you need to build a 56" x 28" N scale track layout (shown at right). Also included is a copy of the DVD, Building Your First Model Railroad. Hosted by actor and model railroad enthusiast Michael Gross, this video features the construction of an HO scale model railroad with hints and tips that apply to every scale. Get on track for fun with the World's Greatest Hobby^{5M}!



This 47-piece First Railroad Track Pack includes:

- · Building Your First Model Railroad DVD, hosted by actor and model railroad enthusiast Michael Gross. (This video features the construction of an HO model railroad with hints and tips that apply to every scale.)
- twenty 11.25" radius curves
- nine 5" straights
- · one 10" straight terminal rerailer
- · four turnout controllers
- two Hayes bumpers
- two remote turnouts left
- two remote turnouts right
- · four switch extension wires
- one red 10' extension wire
- · two red power connection wires





NICKEL SILVER E-Z TRACK® AUTO-REVERSING SYSTEM

Item No. 44847 • Suggested price: \$209.00

Featuring our electronic auto-reversing E-Z Track®, this track set is the perfect solution for point-to-point passenger and freight transit on your layout. With a variable speed controller, you can determine the rate of travel and bring your town or city to life! Add-on track sections are also available separately (Item Nos. 44848 & 44849).

The Nickel Silver E-Z Track® Auto-Reversing Track System includes:

- 4 pieces of 5" straight auto-reversing E-Z Track*
- 4 pieces of 11.25" radius curved auto-reversing E-Z Track®

· 2 pieces of 5" straight E-Z Track

2 Haves bumpers

 power pack and variable speed controller

illustrated instructions



ELECTRONIC AUTO-REVERSING NICKEL SILVER E-Z TRACK®

You can expand your point-to-point rail system with Electronic Auto-Reversing Nickel Silver E-Z Track®. Available in 5" straight sections and 11.25" radius curved sections, this electronically equipped track is specifically designed for the open-end track configuration of our auto-reversing track system, allowing you to go virtually anywhere in your layout.



AUTO-REVERSING 5" STRAIGHT

(6 per card) Item No. 44848 Suggested price: \$53.00



AUTO-REVERSING 11.25" RADIUS CURVED

(6 per card) Item No. 44849 Suggested price: \$53.00

Note: this track will not operate as reversing track unless it is used in conjunction with our N scale auto-reversing track system, Item No. 44847.

E-Z TRACK® AND ACCESSORIES



ROUNDHOUSE

Item No. 46701 . Price to be announced

Developed in the steam era as an efficient means for storing and maintaining locomotives, roundhouses continue to be used today in both steam preservation and, in some cases, to house modern diesel locomotives. No matter which era you model, a roundhouse is the perfect setting to show off the locomotive roster on your railroad. Bachmann is pleased to introduce the Roundhouse to our N Scale accessory line, designed to work seamlessly with our Motorized Turntable (item no. 46799).



(HO model shown for illustrative purposes)

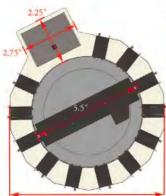
MOTORIZED TURNTABLE

Item No. 46799 • Suggested price: \$183.00

This DCC-ready N scale motorized turntable includes 12 indexed track positions, slow-speed gear drive, and direction control switch for easy operation on your railroad.

Features:

- 12 nickel silver track positions
- . DCC-ready with 8-pin dummy plug
- · slow-speed gear drive
- · spring-loaded direction switch
- turntable indexed to each track section for accurate alignment
- painted maintenance building
- · prototypical operator's cabin
- designed for use with Bachmann's E-Z Track^e
- easily adaptable to other popular track systems





E-Z TRACK® AND ACCESSORIES



E-Z TRACK® TRACK-POWERED BLINKING BRIDGE

Suggested price: \$31.50 each





BLACK Item No. 44873



E-Z TRACK® TRUSS BRIDGE Item No. 44874 Suggested price: \$22.00

E-Z TRACK® GIRDER BRIDGE with NICKEL SILVER RAILS

Suggested price: \$25.00 each

Send your N Scale trains over roads, rivers, or other rail lines with our new E-Z Track* Girder Bridge, painted and lettered in five attractive schemes.



UNLETTERED - OXIDE RED Item No. 44651





TAKE THE TRAIN Item No. 44653



UNION PACIFIC® Item No. 44654



NORFOLK SOUTHERN Item No. 44655



MAGNET with BRAKEMAN FIGURE

Item No. 78998 • Suggested price: \$11.00
Undertrack magnet for operation of *E-Z Mate*® and similar couplers with a metal "glad hand."



E-Z TRACK® CROSSING GATE

Item No. 44879 • Suggested price: \$47.00

· gates automatically lower as train passes



(HO scale model shown for illustrative purposes)



16-PIECE E-Z TRACK® GRADUATED PIER SET (1.875" vertical clearance under the tallest pier) Item No. 44871 • Suggested price: \$31.50



8-PIECE E-Z TRACK® ALL-TALL PIER SET (1.875" vertical clearance) Item No. 44872 • Suggested price: \$28.00

E-Z TRACK® TRACK-POWERED FLASHING LED BUMPER

Item No. 44858 • Suggested price: \$31.00

The Track-Powered Flashing LED Bumper brings an extra degree of realism to your N scale *E-Z Track** layout. Watch this prototypically detailed bumper come to life simply by adding power to your railroad.





MAGNETICALLY OPERATED E-Z MATE® MARK II COUPLERS with METAL COIL SPRINGS





MAGNETICALLY OPERATED E-Z MATE® MARK II COUPLERS - LONG

(12 coupler pairs per card) Item No. 78501 • Suggested price: \$38.00



MAGNETICALLY OPERATED

E-Z MATE® MARK II COUPLERS - MEDIUM

(12 coupler pairs per card) Item No. 78502 • Suggested price: \$38.00



MAGNETICALLY OPERATED E-Z MATE® MARK II COUPLERS - SHORT

(12 coupler pairs per card) Item No. 78503 • Suggested price: \$38.00

FREIGHT TRUCKS



FRICTION BEARING FREIGHT TRUCKS

(without wheels)
12 truck pairs per card
Item No. 42534 • Suggested price: \$62.00



FRICTION BEARING FREIGHT TRUCKS with WHEELS

6 truck pairs per card Item No. 42536 • Suggested price: \$67.00



ROLLER BEARING FREIGHT TRUCKS

(without wheels)
12 truck pairs per card
Item No. 42535 • Suggested price: \$62.00



ROLLER BEARING FREIGHT TRUCKS with WHEELS

6 truck pairs per card Item No. 42537 • Suggested price: \$67.00



East Broad Top - The Rockhill Limited (NEW)

an E-Z Track® set with E-Z Mate® couplers

Item No. 25026 . Suggested price: \$499.00

Commencing operations in 1872 to transport coal from the rich mountain deposits of central Pennsylvania, the East Broad Top Railroad also played an important role as a common carrier for passengers and carload freight. Following closure in 1956, the railroad was reopened as a tourist passenger operation which lasted until 2011 when the rails fell silent once again. In 2021, the railroad returned to service for a second time, with steam returning in 2023. Today, the line operates as the oldest and most complete surviving narrow gauge railroad east of the Mississippi. The Rockhill Limited pays tribute to both the history of the line and its role as a tourist railroad, featuring a 2-6-0 steam locomotive with operating headlight, a combine car and coach car in the railroad's current scheme, a 56" x 38" oval of snap-fit nickel silver E-Z Track⁶, and a power pack, speed controller, and illustrated instruction manual.



East Broad Top - Freight

an E-Z Track® set with E-Z Mate® couplers

Item No. 25025 • Suggested price: \$499.00

Celebrating the East Broad Top Railroad's historic return to steam in 2023, the East Broad Top - Freight set is inspired by both the revenue-service mixed freights operated until the closure of the railroad as a common-carrier in the 1950s, and the recreation freights and photographer specials put on by the EBT Foundation on the reopened line today. The set features freight rolling stock based on cars original to the railroad that can still be found in the preserved collection, arriving complete with a 2-6-0 steam locomotive with operating headlight and tender with coal load, tank car, two-bay steel hopper, and caboose. Also included is a 56" x 38" oval of snap-fit E-Z Track®, magnetically operated E-Z Mate⁶ couplers on all cars, power pack and speed controller, and an illustrated instruction manual.





ELECTRIC TRAIN SETS

















White Pass & Yukon

an E-Z Track® set with E-Z Mate® couplers

Item No. 25024 • Suggested price: \$499.00

Born out of the Klondike Gold Rush of the 19th century, the White Pass & Yukon line has ably handled freight and passenger traffic for more than 100 years. Today, the White Pass & Yukon thrives as a heritage railway, affording tourists close-up views of the spectacular scenery of Alaska and British Columbia.

The ready-to-run White Pass &

Yukon comes complete with a 2-6-0 locomotive with operating headlight and tender with coal load, lighted combine, coach, and observation cars, 56" x 38" oval of snap-fit nickel silver E-Z Tracke, magnetically operated E-Z Mate[®] couplers on all cars, power pack and speed controller, and illustrated instruction manual.







Village Streetcar Set - Christmas

with electronic auto-reversing nickel silver E-Z Track^a Performs best on 15" radius curves or greater.

Item No. 25017 • Suggested price: \$339.00



Our Village Streetcar Set features an electronic auto-reversing E-Z Track* system that's the perfect solution for point-to-point passenger transit on your layout. With a variable speed controller to determine the rate of travel, you can enjoy the ride while your town or city comes to life!

Features include:

- streetcar with headlights and lighted interior
- · variable speed controller
- 4 pieces of 18" radius curved, auto-reversing E-Z Track®
- 3 pieces of 9" straight, auto-reversing E-Z Track®
- 1 piece of straight E-Z Track* with attached station house
- 1 Hayes bumper
- · illustrated instruction manual



ELECTRIC TRAIN SETS











The Rogers 2-6-0 arrives with metal gears and railroad-specific configurations, representing a classic narrow gauge

On30

ROGERS 2-6-0 with METAL GEARS (DCC SOUND READY with NMRA 21-PIN PLUG)

Performs best on 18" radius curves or greater.



Features include:

- DCC ready with NMRA 21-pin plug
- · Speaker-equipped for upgrading to DCC and sound
- · Operating headlight

steam locomotive design.

- · Completely hidden drivetrain
- · See-through clearance under boiler
- · Precision motor (with hardened carbon brushes)
- · Metal detail parts
- · Finescale pilot
- · Sprung center axle for superior performance and electrical pickup
- · Blackened machined metal wheels with metal drivers
- · Close-coupled tender with coal load
- . E-Z Mate Mark II couplers





COLORADO & SOUTHERN #13

Item No. 25201



PAINTED UNLETTERED - BLACK Item No. 25202



DENVER, SOUTH PARK, & PACIFIC #112

(illustration shown) Item No. 25203



CHRISTMAS - NP&S* #25 (illustration shown) Item No. 25204

On30

0-6-0 STEAM LOCOMOTIVE with METAL GEARS and TENDER (DCC-EQUIPPED AND SOUND READY)

Performs best on 18" radius curves or greater.

Suggested price: \$419.00 each



Our DCC-equipped model features metal gears and is ready for the addition of 16-bit Tsunami* plug-and-play prototypical sound. (Separate-sale Item No. 44959, 0-6-0 Plug-and-Play Sound Module, required for sound-on-board performance.)

Features include:

- · sound ready with factory-installed speaker
- DCC-equipped for speed, direction, and lighting control
- · operating headlight
- · completely hidden drive train
- · see-through clearance under boiler
- · precision motor (with hardened carbon brushes)
- numerous metal detail parts
- · finescale pilot
- . sprung center axle for superior tracking performance and electrical pickup
- short-coupled tender with coal load
- . E-Z Mate* Mark II couplers









THREE RIVERS STEEL Item No. 29401





14-TON TWO-TRUCK STEARNS-HEISLER (SOUNDTRAXX® TSUNAMI2" DCC SOUND EQUIPPED)



Price to be announced

First manufactured in the late 1890s, the 14-Ton Steams-Heisler was an early adaptation of the design and one of the smallest to be manufactured. Like other geared steam locomotives, the Heisler was well-received among industrial operators. The geared design allowed the locomotive to haul loads on steeper-than-average grades, and the short length of the 14-Ton Steams variation allowed for extremely tight turning radiuses, making them particularly popular with logging companies. The Bachmann 14-Ton Two-Truck Heisler returns to our On30 Narrow Gauge line with newly added Soundtraxx® Tsunami2th DCC, new road names, and never-before-offered paint schemes.

Features include:

- · Soundtraxx* Tsunami2" DCC sound-equipped
- Dual-mode NMRA-compliant decoder for DCC and analog operation
- Soft-white LED directional headlight and tender backup light
- Coreless motor

- All-gear drive
- Enclosed gearbox
- Separately applied handrails, stanchions, piping, whistle, and more
- Magnetically operated E-Z Mate[®] Mark II couplers
- · Blackened metal wheels with RP25 contours









A.W. STEVENS LUMBER CO. #1

(illustration shown) Item No. 28807



GLEN UNION LUMBER CO. #2

(illustration shown) Item No. 28808



PACIFIC COAST BORAX CO. #2 "FRANCIS"

(illustration shown) Item No. 28809



PAINTED UNLETTERED - BLACK

(illustration shown) Item No. 28810



CLOSED STREETCAR

(with headlights and lighted interior)

Performs best on 15" radius curves or greater.

Suggested price: \$159.00 each

















SEASON'S GREETINGS Item No. 25127

MERRY CHRISTMAS Item No. 25129

ELECTRONIC AUTO-REVERSING NICKEL SILVER E-Z TRACK®

Suggested price: See E-Z Track* listings in the HO section of this catalog.

You can expand your auto-reversing train set or track system with Electronic Auto-Reversing Nickel Silver E-Z Track® sections. Available in 9-inch straight or 18-inch radius curved sections, this electronically equipped track is specifically designed for the open-end track configuration of our auto-reversing track system, allowing you to go virtually anywhere in your layout. Perfect for On30 streetcar operation.



AUTO-REVERSING 9" STRAIGHT (4 per card) Item No. 44548



AUTO-REVERSING 18" RADIUS CURVED (4 per card) Item No. 44549

Note: this track will not operate as reversing track unless it is used in conjunction with train set numbers 00401, 00402, 25016, 25017, 25100, or with our auto-reversing track system, Item No. 44547

On30

GONDOLA STYLE EXCURSION CAR

Suggested price: \$79.00 each











CUMBRES & TOLTEC



EAST BROAD TOP Item No. 26033



DURANGO & SILVERTON





WHITE PASS & YUKON Item No. 26034

3-BAY HOPPER with REMOVABLE LOAD

Suggested price: \$85.00 each

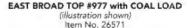


Designed and manufactured by the East Broad Top Railroad in their Orbisonia shops, the 3-Bay Hopper was built to enable the railroad to efficiently haul more tonnage of coal than was possible in their existing 2-Bay Hoppers. Today, many examples remain on the East Broad Top, seeing use on demonstration freights or maintenance trains, while a large number have found a second life further afield. From Colorado to Alaska, and even as far as Hawaii, the EBT 3-Bay Hopper can be found primarily in ballast service, helping to restore and maintain the right of way on numerous historic narrow gauge lines.

Features include:

- · new and existing tooling
- · highly detailed painted bodies with precision graphics
- separately applied details
- · magnetically operated E-Z Mate® Mark II couplers
- blackened machined metal wheels with RP25 contours







DURANGO & SILVERTON #9328 with BALLAST LOAD (illustration shown) Item No. 26572



PAINTED UNLETTERED - OXIDE RED with COAL LOAD

(illustration shown) Item No. 26574



WHITE PASS & YUKON #680 with BALLAST LOAD (illustration shown) Item No. 26573

2-BAY STEEL HOPPER (2 per box)

Suggested price: \$149.00 per box















EAST BROAD TOP #802 & #805

(no logo) Item No. 27901





EAST BROAD TOP #807 & #808 with ACORN LOGO Item No. 27902





CONSOLIDATED NARROW GAUGE RR #3008 & #3074

Item No. 27903





PAINTED UNLETTERED - OXIDE RED

(with black trucks) Item No. 27904



18' BOXCARS (2 per box)

Suggested price: \$139.00 per box









OXIDE RED, DATA ONLY

(two cars per box; includes second set of doors) Item No. 26501

ANIMATED STOCK CAR

Price to be announced



Add whimsical animation to your On30 Scale freight consists with the Animated Stock Car. Based on a traditional 3' Stock Car design, this model features the Spectrum[®] level of quality you've come to expect, with added animal heads bobbing in and out of newly-tooled windows.

Features include:

- · Newly tooled windows with animal heads installed
- · Sliding, opening doors
- Detailed underframe



- · Separately applied brake wheel
- · Magnetically operated E-Z Mate® Mark II couplers
- Blackened metal wheels with RP25 contours



RIO GRANDE" #5600 with CATTLE

(illustration shown) Item No. 26580



CHRISTMAS - NP&S" with REINDEER

(illustration shown) Item No. 26582



COLORADO & SOUTHERN #7064 with HORSES

(illustration shown) Item No. 26581



PAINTED UNLETTERED - OXIDE RED with HORSES

(illustration shown) Item No. 26583

GONDOLA

Suggested price: \$62.00 each











OXIDE RED - DATA ONLY Item No. 27201

EAST BROAD TOP #508 Item No. 27204





BLACK - DATA ONLY Item No. 27298

18' FLATCAR (2 per box)

Suggested price: \$105.00 per box













OXIDE RED, DATA ONLY

(two cars per box) Item No. 26511





(two cars per box)

Item No. 26512



TRACK-CLEANING TANK CAR

Price to be announced





Keep your rails clear of dust, dirt, and other debris with our first On30 Scale track-cleaning car. Based on a classic narrow gauge tank car design, this Spectrum® model arrives in several authentic paint schemes used on 3' gauge railroads in North America. Bachmann's track-cleaning car design provides an efficient and economical way to clean your track. The car's exclusive dry cleaning system features a reusable track cleaning pad. Track Cleaning Replacement Pads (Item No. 16949) are available.

Features include:

- · Diecast cleaning pad holder
- · Removable, dishwasher-safe dry cleaning pad
- Replacement track cleaning pads available (Item No.16949)
 Blackened metal wheels with RP25 contours
- Detailed underframe

- Separately applied brake wheel
- Magnetically operated E-Z Mate[®] Mark II couplers

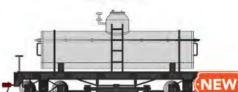




_ 53 Pagg

DURANGO & SILVERTON #0474

(fire suppression; illustration shown) Item No. 27101



(illustration shown) Item No. 27102

WHITE PASS & YUKON #53



PAINTED UNLETTERED - SILVER (illustration shown)

Item No. 27103

PAINTED UNLETTERED - BLACK

(illustration shown) Item No. 27104

LOGGING AND MINING CARS (three cars per box)

These cars feature die-cast frames and are packed three to a box.





SKELETON LOG CARS with RESIN LOGS (three cars per box) Item No. 27391 • Suggested price: \$165.00







WOOD SIDE-DUMP CARS - OXIDE RED (three cars per box) Item No. 29801 • Suggested price: \$145.00



WOOD SIDE-DOOR CABOOSE

Suggested price: \$122.00 each





The perfect ending to your On30 train, this Caboose features metal wheels and E-Z Mate® Mark II couplers.







SANDY RIVER & RANGELEY LAKES #557

Item No. 26701

BELLEVUE & CASCADE #55 (Milwaukee Road) Item No. 26702

PAINTED UNLETTERED - RED (with green window trim) Item No. 26703





PAINTED UNLETTERED - GRAY Item No. 26704

COMPLETE TRUCKS WITH WHEELS



ARCH BAR FREIGHT TRUCKS Item No. 29901 Suggested price: \$23,00 per pair



LONG WHEELBASE ARCH BAR FREIGHT TRUCKS Item No. 29903 Suggested price: \$26.00 per pair



VULCAN FREIGHT TRUCKS Item No. 29905 Suggested price: \$23.00 per pair





DIE-CAST PASSENGER TRUCKS

Item No. 29902 Suggested price: \$23.00 per pair



LOW FRAME 4'1" ARCH BAR FREIGHT TRUCKS Item No. 29904 Suggested price: \$26.00 per pair

LOG SKIDDER (non-operating)

Item No. 27301 • Suggested price: \$59.00







Thomas with Annie & Clarabel NEW (featuring digital sound)

with international-style hook-and-loop couplers

Item No. 90089 • Suggested price: \$599.00

Thomas and his loyal coaches Annie and Clarabel are carrying a number of very important passengers, and you're invited to join in their travel fun! A great way to begin your Large Scale Thomas and Friends™ collection, this ready-to-run electric train set with sound comes complete with Thomas the Tank Engine™ (with analog or DCC digital sound control* and moving eyes), Annie coach, Clarabel coach, 5'4" x 4'3" oval of track (14 pieces), wall pack and analog speed controller, and illustrated instruction manual.

Features include:

- Thomas the Tank Engine™ (with digital sound* and moving eyes)
- DCC sound-equipped
- 16-bit sound processor
- · automatic dual-mode decoder for analog (DC) and DCC operation
- · whistle, chuff, and cylinder blow down
- DCC and/or manual volume control with on/off switch
- DC-mode polarity switch for operation according to NMRA or Large Scale model railroading practices
- · Annie coach with international-style hook-and-loop couplers
- Clarabel coach with international-style hook-and-loop couplers
- 5'4" x 4'3" oval of track (14 pieces)
- · wall pack and analog speed controller*
- · illustrated instruction manual



THOMAS & FRIENDS™ ACCESSORIES



LARGE SCALE THOMAS & FRIENDS" DCC SOUND MODULE

Item No. 44958 • Suggested price: \$179.00

Bring the sounds of Sodor to life with this separate-sale Sound Module for installation in your Large Scale Thomas & Friends** engines! Solder pad installation and customer-supplied speaker required. 16-bit sound processor. Automatic dual-mode decoder for DCC/ DC operation. Sound package includes whistle or bell per prototype, chuff, and cylinder blow down. Also controls customer-installed headlamp(s), if desired. Character sound suites available through DCC CV selection only. Character sound suites include Thomas, Percy, James, Edward, Henry, Gordon, Emily, Spencer, and Toby. Factory pre-set for Thomas. Approximate board dimensions: 60mm x 30mm x 15mm. Designed for Large Scale use only.













Sinnie Giantel

* An analog controller is included with this set for standard DC operation with sound. Bachmann E-Z Command* Plus or other NMRA-compliant digital control system required for DCC operation.

THOMAS & FRIENDS™ ACCESSORIES (continued)



SIR TOPHAM HATT (3" H) Item No. 42443 • Suggested price: \$22,50



CONDUCTOR (3.25" H) Item No. 42445 • Suggested price: \$25.00





LARGE SCALE THOMAS & FRIENDS™ LOCOMOTIVES

The locomotives in this section are equipped with moving eyes and international-style hook and loop couplers as shown. Perform best on 4' diameter curves or greater.



THOMAS the TANK ENGINE"

(with moving eyes)
Item No. 91401 • Suggested price: \$345.00




PERCY the SMALL ENGINE

(with moving eyes) Item No. 91402 • Suggested price: \$345.00



JAMES the RED ENGINE

(with moving eyes) Item No. 91403 • Suggested price: \$429.00







LARGE SCALE THOMAS & FRIENDS™ LOCOMOTIVES (continued)



TOBY the TRAM ENGINE (with moving eyes) Item No. 91405 • Suggested price: \$345.00



(with moving eyes) Item No. 91407 • Suggested price: \$319.00



PAXTON (with moving eyes) Item No. 91408 • Suggested price: \$319.00



THOMAS THE TANK ENGINE® - LBSC 70 (with moving eyes; HO model shown for illustrative purposes) Item No. 91411 • Suggested price: \$345.00

THOMAS & FRIENDS™





LARGE SCALE THOMAS & FRIENDS™ ROLLING STOCK

The rolling stock in this section is equipped with international-style hook and loop couplers. Performs best on 4' diameter curves or greater.



ANNIE COACH Item No. 97001 • Suggested price: \$135.00



CLARABEL COACH Item No. 97002 • Suggested price: \$135.00



EMILY'S COACH Item No. 97003 • Suggested price: \$135.00



EMILY'S BRAKE COACH Item No. 97004 • Suggested price: \$135.00



RED COACH Item No. 97005 • Suggested price: \$149.00



RED BRAKE COACH Item No. 97006 • Suggested price: \$149.00





LARGE SCALE THOMAS & FRIENDS™ ROLLING STOCK (continued)



TOBY'S MUSEUM COACH Item No. 97007 • Suggested price: \$149.00



TOBY'S MUSEUM BRAKE COACH Item No. 97008 • Suggested price: \$149.00



TROUBLESOME TRUCK #1
Item No. 98001 • Suggested price: \$119.00



TROUBLESOME TRUCK #2
Item No. 98002 • Suggested price: \$119.00



SODOR FUEL TANK Item No. 98004 • Suggested price: \$112.00



CARGO CAR Item No. 98006 • Suggested price: \$112.00





LARGE SCALE THOMAS & FRIENDS™ ROLLING STOCK (continued)



TAR TANK
Item No. 98009 • Suggested price: \$112.00



S.C. RUFFEY
Item No. 98010 • Suggested price: \$112.00



ICE CREAM WAGON Item No. 98015 • Suggested price: \$112.00



SPITEFUL BRAKE VAN
Item No. 98021 • Suggested price: \$112.00



TOFFEE TANKER Item No. 98022 • Suggested price: \$112.00





LARGE SCALE THOMAS & FRIENDS™ ROLLING STOCK (continued)



WATER TANKER Item No. 98023 • Suggested price: \$112.00



CHOCOLATE SYRUP TANKER Item No. 98024 • Suggested price: \$112.00



MINING WAGON with LOAD - BLUE Item No. 98025 • Suggested price: \$112.00



SODOR COAL CO. WAGON with LOAD Item No. 98026 • Suggested price: \$112.00



SODOR SCRAP CO. WAGON Item No. 98027 • Suggested price: \$112.00



BOX VAN - BRENDAM BAY SHIPPING CO. Item No. 98028 • Suggested price: \$112.00




BOX VAN - MR. JOLLY'S CHOCOLATE FACTORY Item No. 98029 • Suggested price: \$112.00

LARGE SCALE

Li'l Big Top

Item No. 90194 • Suggested price: \$325.00

Ladies and gentlemen and children of all ages will enjoy BIG circus fun with the Li'l Big Top! Featuring vintage Ringling Bros. and Barnum & Bailey" graphics, the Li'l Big Top ready-to-run train set comes complete with an 0-4-0 steam locomotive with operating headlight and coal tender, colorful gondola and caboose circus cars, hook-and-loop couplers on locomotive and cars, 4'3" circle of steel alloy track (12 pieces), power pack and speed controller, and illustrated instruction manual.



The Night Before Christmas®

Item No. 90037 • Suggested price: \$675.00

There is perhaps no other gift more fun to find under the Christmas tree than a brand new train. Delivering its promise of magic and delight is *The Night Before Christmas** train set. *The Night Before Christmas** comes complete with a 4-6-0 steam locomotive (with operating headlight, smoke, and speed-synchronized chuff sound), tender with coal load, gondola, bobber caboose, and Santa figure. Also included are a 5'4" x 4'3" oval of track (14 pieces), power pack and speed controller, and illustrated "Bach Man" instruction manual.

Note: Sound system requires one 9V battery for operation. Battery is not included.



ELECTRIC TRAIN SETS













©2025 Feld Entertainment, Inc., RINGLING BROS. AND BARNUM & BAILETM and THE GREATEST SHOW ON EARTHTM are trademarks of and are used under license from Ringling Bros.-Barnum & Bailey Combined Shows, Inc.



ELECTRIC TRAIN SETS & STEAM LOCOMOTIVES



Cowcatcher

Item No. 90040 • Suggested price: \$675.00

Whether they have two legs or four, a smooth ride is important to any rail passenger. The Cowcatcher ensures your livestock travels in comfort and style. Watch as four cow heads peek back and forth through stock car windows as the train navigates the track. This set comes complete with a Baldwin 4-6-0 steam locomotive (with operating headlight, smoke, and speed-synchronized chuff sound), tender with coal load, animated stock car with cattle, and bobber caboose. Also included is a 5'4" x 4'3" oval of track (14 pieces), power pack with speed controller, and an illustrated "Bach Man" instruction manual.

Note: Sound system requires one 9V battery for operation. Battery is not included.



4-6-0 STEAM LOCOMOTIVE with METAL GEARS (DCC and Sound Ready)

Performs best on 4' diameter curves or greater.

Suggested price: \$1125.00 each



Bachmann's classic 4-6-0 steam locomotive has returned to the *Big Haulers** line. Featuring a completely retooled tender body with more prototypical details along with metal gears and a durable Pittman* motor, the new ten-wheeler has more pulling power for your Large Scale layout.

Features include:

- powerful and durable Pittman® motor
- completely retooled tender body with more prototypical details and coal load
- advanced nonproprietary plug-and-play circuit board to accommodate the control system of your choice, including conventional DC power, NMRA/NEM DCC, and/or RC operation
- factory-installed speaker for easy installation of aftermarket sound systems
- · metal gears
- die-cast lead truck
- metal detail parts including handrails, piping, siderods, and wheels
- · separately applied domes and smokestacks
- · finescale backhead detail
- · LED headlight and back-up light
- · smoke unit



ELECTRIC TRAIN SETS & STEAM LOCOMOTIVES



4-6-0 STEAM LOCOMOTIVE with METAL GEARS (DCC and Sound Ready; continued)





PAINTED, UNLETTERED – BLACK Item No. 91804





NP&S* #1225 - CHRISTMAS Item No. 91805

STEAM LOCOMOTIVES



1:20.3 2-6-0 LOCOMOTIVE (DCC and Sound Ready)

Performs best on 5' diameter curves or greater.

Suggested price: \$1419.00 each



Features include:

- advanced nonproprietary plug-and-play electronic printed circuit board to accommodate the control system of your choice, including conventional DC power, NMRA/NEM DCC, and/or RC operation
- powerful precision-balanced can motor connected to an all-metal gearbox and gears with appropriate gear reduction for a six-wheel drive system with superior performance at realistic speeds
- fully operating Stephenson valve gear with operating piston valves, crosshead pumps with piping (per prototype), Johnson bar, and linkage
- fully equalized locomotive suspension system to provide super-smooth operation on uneven track
- electrical pickup from all drive wheels and both tender trucks
- two optical sensors, one in each cylinder, give you the option of adjusting the timing and count of steam chuffs
- factory-installed speaker with wire pigtail to allow easy installation of optional aftermarket sound
- two switches behind the smoke box door allow you to choose whether the headlight/firebox flicker and smoke generator are turned off or controlled by the device in the nonproprietary plug-and-play socket
- easy access to switches in the tender for motor power on/off and choice of track pickup or battery power operation according to NMRA or Large Scale railroading practices

- realistic coal or wood load in the tender per prototype
- strap or wood pilot per prototype
- option for either body-mounted or truck-mounted coupler height
- metal frame, drivers, hangers, driver leaf springs, siderods, piston rods, valve guides, guide rods, handrails, and piping
 brass-plated metal whistle
- · machined brass pop valves and bell with metal clapper
- · separate sanding lines
- cab details
- LED headlight
- · load-synchronized LEDs in firebox for realistic fire glow
- complete backhead detail including steam gauge with piping, throttle, sight glass fittings, and operating firebox door
- · engineer and fireman figures





GLENBROOK Item No. 81486

1:20.3 2-6-0 LOCOMOTIVE (DCC and Sound Ready; continued)





EUREKA & PALISADE "Reveille" Item No. 81487



DENVER & RIO GRANDE" "Raton"



GRIZZLY FLATS "Emma Nevada" Item No. 81489

Create your own Eureka & Palisade, D&RG™, or Grizzly Flats passenger railroad with matching Jackson Sharp Passenger Cars with Track-Powered Lighting. See Rolling Stock page for details.

Item No. 97105 Item No. 97205

Item No. 97106 Item No. 97107 Item No. 97207 COMBINE - GRIZZLY FLATS COACH - GRIZZLY FLATS

COMBINE - DENVER & RIO GRANDE"
COMBINE - EUREKA & PALISADE
COACH - EUREKA & PALISADE

DIESEL LOCOMOTIVES

LARGE SCALE

GE DASH 9 DIESEL LOCOMOTIVE (1:29 SCALE)

Performs best on 10' diameter curves or greater.

Suggested price: \$1549.00 each



The Dash 9 locomotive, keeping in line with additional locomotives produced under a "dash" name, was given its memorable moniker by General Electric upon its release in 1993. Simple and reliable, the model proved immensely popular, with over 2,500 in operation in the United States at its peak. Today, there's a good chance any Class I freight train you encounter will be led by a Dash 9. This locomotive enters Bachmann's *Big Haulers*® lineup featuring an advanced nonproprietary plug-and-play electronic printed circuit board to accommodate the control system of your choice, including conventional DC power, NMRA/ NEM DCC, and/or RC operation.

Additional features include:

- advanced nonproprietary plug-and-play electronic printed circuit board to accommodate the control system of your choice, including conventional DC power, NMRA/NEM DCC, and/or RC operation
- 1:29 scale, 45mm gauge
- · two three-axle ball-bearing power trucks
- two motors per truck with low amperage draw
- · all-wheel pickup and all-wheel drive
- · operating diesel smoke unit
- · white LED directional headlights, front and rear
- · lighted front ditch lights
- · lighted front number boards
- · interior cab lighting and interior cab details
- · lighted porch, walkway and step safety lights
- solid-metal railings and lift rings
- opening side windows
- engineer figure installed inside cab
- · windshield wipers, see-through steps, and MU hose detailing

- · brass bell and brass Nathan K5LLA horn
- · operating AAR knuckle couplers
- · extra weight for better performance
- factory-installed speaker with wire pigtail to allow easy installation of optional aftermarket sound
- power cables on each end to allow for battery operation or RC control from trailing car
- · prototype-specific cab profiles
- · detailed, authentic paint schemes
- length: 32"





NORFOLK SOUTHERN #9252 (Operation Lifesaver) Item No. 90908



SANTA FE #625 (gull wing cab) Item No. 90910



NORFOLK SOUTHERN #9915 (Thoroughbred; illustration shown) Item No. 90916




NORFOLK SOUTHERN #9936 (Thoroughbred; illustration shown) Item No. 90917

DIESEL LOCOMOTIVES

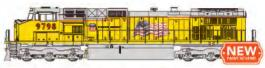


GE DASH 9 DIESEL LOCOMOTIVE (1:29 SCALE: continued)



UNION PACIFIC® #9573

(modern-era yellow sill; illustration shown) Item No. 90918



UNION PACIFIC* #9798

(modern-era yellow sill; illustration shown) Item No. 90919



SOUTHERN PACIFIC" #8102

(illustration shown) Item No. 90920



SOUTHERN PACIFIC" #8105

(illustration shown) Item No. 90921



CSX° #9005

(Bright Future; illustration shown) Item No. 90922



CSX* #9039

(Bright Future; illustration shown) Item No. 90923



CANADIAN NATIONAL #2646

(illustration shown) Item No. 90924



CANADIAN NATIONAL #2657

(illustration shown) Item No. 90925



BNSF #4617

(Heritage II; illustration shown) Item No. 90926



BNSF #4875

(Heritage II; illustration shown) Item No. 90927

DIESEL LOCOMOTIVES



EMD GP40 (1:29 SCALE)

Performs best on 5' diameter curves or greater.

Suggested price: \$1449.00 each



The GP40 is one of EMD's most successful 4-axle road switchers. Initially entering service in 1971, production lasted through 1986 when, after construction of almost 3000 units, the final GP40-2 was rolled off the production line. Today, the GP40 series continues to remain crucial to the switching and branch line needs of class one railroads, in addition to short lines and industrial operators. The Bachmann Large Scale GP40 arrives in 1:29 scale with realistic detail, a non-proprietary plug-and-play circuit board for the control system of your choice, and four authentic modern-era paint schemes.

Features include:

- advanced non-proprietary plug-and-play circuit board to accommodate the control system of your choice, including conventional DC power, NMRA/NEM DCC, and/or RC operation
- · one motor per truck with low amperage draw
- · operating diesel smoke unit
- · white LED directional headlights, front and rear
- · lighted front number boards
- · interior cab lighting and interior cab details

- · solid-metal railings and lift rings
- · opening side windows
- windshield wipers, see-through steps, and MU hose detailing
- operating AAR knuckle couplers
- factory-installed speaker with wire pigtail to allow easy installation of optional aftermarket sound



CSX® #4409 DARK FUTURE "HTM"" Item No. 91901





Item No. 91902



SANTA FE #2964 Item No. 91903



UNION PACIFIC* #864 Item No. 91904



CLOSED STREETCAR with METAL GEARS

Suggested price: \$399.00 each



The Bachmann Closed Streetcar returns to our *Big Haulers*° line with new metal gears for smooth and long-lasting operation. Based on streetcars typically found in North American cities between the late 1800s and early 1900s, the Closed Streetcar features operating headlights, a fully furnished and lighted interior with seats and hanging straps for standing passengers, poseable doors, and a non-functional positionable metal trolley pole.

Features include:

- classic period design
- · highly detailed painted body with precision graphics
- · fully furnished, lighted interior with opening doors, seating, and hanging straps
- · directional headlights
- · separately applied details including control stands and end-platform gates



UNITED TRACTION CC.

CHRISTMAS - NORTH POLE RAPID TRANSIT #12 Item No. 93943

UNITED TRACTION COMPANY #1833 - BLUE & CREAM Item No. 93944

SPEEDER

Suggested price: \$165.00 each

Flashing strobe roof light and operating headlight. Includes two detailed figures.





CHRISTMAS NP&5° - ELF EXPRESS Item No. 96260



(illustration shown) Item No. 96262



NEW YORK CENTRAL Item No. 96261



(illustration shown) Item No. 96263



EGGLINER MOTIVE POWER

Suggested price: \$259.00 each



These whimsical, colorful "Eggliners" are ready to celebrate the seasons and brighten your Large Scale railroad. Features operating headlights and marker lights.





LADYBUG Item No. 96280



BUMBLE BEE Item No. 96282



SANTA FE Item No. 96284



D&RGW" Item No. 96285



SCHOOL BUS with FLASHING ROOF LIGHT Item No. 96288

MOTIVE POWER

EGGLINER MOTIVE POWER (continued)



Item No. 96289



FOOTBALL Item No. 96290



Roof ghosts glow in the dark!



INDEPENDENCE DAY Item No. 96292





EGG FORCE ONE Item No. 96293



CHRISTMAS NP&5° - BELLS Item No. 96294

ROLLING STOCK



JACKSON SHARP PASSENGER CARS with TRACK-POWERED LIGHTING

Suggested price: \$169.00 each



Ride in style! These classic passenger cars feature track-powered interior lighting and metal handrails.



COMBINE - GRIZZLY FLATS Item No. 97105



COACH - GRIZZLY FLATS Item No. 97205



COMBINE - DENVER & RIO GRANDE"
Item No. 97106



COMBINE - EUREKA & PALISADE Item No. 97107



COACH - EUREKA & PALISADE Item No. 97207



ROLLING STOCK



TWO-BAY OFFSET HOPPER with REMOVABLE COAL LOAD (1:29 SCALE)

GOLDEN THANKING

Price to be announced

Designed by the American Association of Railroads as a standardized open hopper for transporting coal, the Two-Bay Offset Hopper could haul considerably larger loads than its predecessors. First appearing in the mid-1930s, these cars and future derivatives of the design would continue to operate in various capacities ranging from their original purpose of handling coal to hauling ore, ballast, and maintenance loads through the 1970s. Many examples of this popular design remain in existence to this day at museums and excursion railroads. The Bachmann Two-Bay Offset Hopper is scaled to standard gauge dimensions for operation alongside other models in our 1:29 Scale rolling stock line and features compatible AAR knuckle couplers.

Features include:

- · Removable coal load
- · Separately applied brake wheel
- Era-appropriate trucks

- AAR knuckle couplers
- · Blackened metal wheels



BALTIMORE & OHIO® #427220

(with removable coal load; illustration shown) Item No. 94001



SOUTHERN #112621

(with removable coal load; illustration shown)
Item No. 94003



SANTA FE #180874

(with removable coal load; illustration shown) Item No. 94005



BALTIMORE & OHIO® #427313

(with removable coal load; illustration shown) Item No. 94002



SOUTHERN #112846

(with removable coal load; illustration shown) ltem No. 94004



SANTA FE #180917

(with removable coal load; illustration shown)



PAINTED UNLETTERED - BLACK

(with removable coal load) Item No. 94007



BETHLEHEM STEEL 100 TON HOPPER (1:29 SCALE)

Suggested price: \$239.00 each



New Large Scale Bethlehem Steel 100 Ton Hoppers are arriving in 2023, ready to serve your unit-coal trains and modern mixed freights.

Features include:

- · highly detailed painted bodies with precision graphics
- metal wheels and modern roller-bearing trucks
- · operating AAR knuckle couplers
- 1:29 scale





PENNSYLVANIA POWER AND LIGHT #296 Item No. 93651



PENNSYLVANIA POWER AND LIGHT #275 Item No. 93655



CSX° #351365 Item No. 93652



CSX° #351279 Item No. 93656



NORFOLK SOUTHERN #146753 Item No. 93653



NORFOLK SOUTHERN #147120 Item No. 93657



UNION PACIFIC* #36297 Item No. 93654



UNION PACIFIC* #36263 Item No. 93658

ROLLING STOCK



53' EVANS BOXCAR (1:29 SCALE)

Suggested price: \$245.00 each



Add to your modern Large Scale freight roster with the Evans 53' Boxcar featuring additional road numbers and paint schemes.

Features include:

- · highly detailed painted bodies with precision graphics
- · metal wheels and modern roller-bearing trucks
- · operating AAR knuckle couplers
- 1:29 scale



SANTA FE #504043 Item No. 93570





CSX® #190840 Item No. 93571



NORFOLK SOUTHERN #460322 Item No. 93572



RAILBOX #32135 Item No. 93573



TROPICANA #13081 Item No. 93574



TROPICANA #13088 Item No. 93575

ROLLING STOCK



53' EVANS BOXCAR with END OF TRAIN DEVICE

Suggested price: \$279.00 each



Add a new level of authenticity to your modern Large Scale freight consists with the 53' Evans Box Car with End of Train Device. This detailed current-day boxcar has been outfitted with our track-powered LED End of Train Device to provide realistic, flashing rear-of-train protection, just as you would see on actual modern freight consists.

Features include:

- · highly detailed painted bodies with precision graphics
- · metal wheels and modern roller-bearing trucks
- operating End of Train Device works on track power or battery (not included)
- 1:29 scale



ATSF #504007 Item No. 93551



CSX° #190857 Item No. 93552



NORFOLK SOUTHERN #460309 Item No. 93553



RAILBOX #32113 Item No. 93554







ANIMATED STOCK CAR

Suggested price: \$169.00 each



Enjoy the fun action as four horse, cow or reindeer heads peek back and forth through windows as the car moves around the track.





CHRISTMAS NP&S° #1225 with REINDEER - WHITE & RED (North Pole & Southern Reindeer Transport) Item No. 98704



C&NW" #14305 with HORSES Item No. 98705





Employed ATSF

SANTA FE #27905 with HORSES Item No. 98707



D&RGW™ #39431 with CATTLE Item No. 98706





MKT[™] #4517 with CATTLE Item No. 98708



CHRISTMAS NP&S* #1224 with REINDEER - RED & GREEN Item No. 98709





SINGLE-DOME TANK CAR (1:29 SCALE)

Suggested price: \$229.00 each



Designed to haul a wide variety of liquid loads, tank cars have been a crucial element of freight railroading since the pioneer era, hauling water, oil, gasoline, and other commodities that were invaluable for shaping the nation and the continent. The tank cars featured in this release represent some of the last single-dome examples built with a riveted tank design, delivered between the late 1920s and early 1940s. Found across North America, the Bachmann Big Haulers* 1:29 Scale Single-Dome Tank Car represents these cars in their heyday, when they served a wide variety of owners with colorful paint schemes.

Features include:

- 1:29 Scale standard gauge dimensions
- highly detailed painted bodies with precision graphics
- · separately applied details
- · metal wheels
- · opening hatch doors



SHELL #1765 Item No. 95001



SHELL #1779 Item No. 95002



QUAKER STATE #754 Item No. 95003



QUAKER STATE #767 Item No. 95004



TEXACO #7892 Item No. 95005



TEXACO #7924 Item No. 95006



CHRISTMAS - NORTH POLE & SOUTHERN® #12024 MRS. CLAUS' CHRISTMAS PUNCH Item No. 95007

ROLLING STOCK & ACCESSORIES



LOG CARS

Suggested price: \$115.00 each







PIONEER GOLDEN





FLATCAR with LOGS (painted, unlettered) Item No. 98470



SKELETON LOG CAR with LOGS (painted, unlettered) Item No. 98490

1:20.3 SCALE LOG SKIDDER and CRATE on 20' LOG CAR

(Log skidder is non-operating)







1:20.3 SCALE OPERATING ORE CARS

These side-dump cars feature metal underframes.











SIDE-DUMP CAR - BROWN Item No. 92502 Suggested price: \$115.00



SIDE-DUMP CAR - BLACK Item No. 92503 Suggested price: \$115.00



V-DUMP CAR Item No. 92504 Suggested price: \$109.00

STRUCTURE KITS

Price to be announced



(assembly required) Item No. 92001



STATION PLATFORM KIT (assembly required) Item No. 92002

BRASS TRACK AND ACCESSORIES



UNIVERSAL BRASS TRACK (for indoor and outdoor use)

Code 332. Plastic ties made with ultraviolet stabilizer to preserve them in heat and sunlight.



5' DIAMETER CURVE

(12 per box; makes a 5' diameter circle) Item No. 94654 • Suggested price: \$229.00



30 DEGREE 4' DIAMETER **TURNOUT - RIGHT**

Item No. 94658 • Suggested price: \$59.00



30 DEGREE 4' DIAMETER TURNOUT - LEFT

Item No. 94659 • Suggested price: \$59.00



MANUAL TURNOUT SWITCH STAND

Item No. 94648 • Suggested price: \$24.00

STAINLESS STEEL HEX SCREWS with ALLEN WRENCH

(25 per bag) Item No. 94656 Suggested price: \$10.00



BRASS RAIL JOINERS

(24 per bag) Item No. 94657 Suggested price: \$20.00







POWER CONNECTOR

Item No. 94662 • Suggested price: \$20.00

- connects power to all Code 332 track with screw clamps
- · for indoor and outdoor use
- 20 gauge wire





1' STRAIGHT TIES (without rails; 50 per pack) Item No. 94647 Suggested price: \$79.00

CHRISTMAS CROSSBUCKS

Item No. 92203 • Price to be announced



SLOW MOTION SWITCH MACHINE

Item No. 92429 • Suggested price: \$99.00

Positions your Large Scale turnouts at a realistically slow speed. Works on a maximum of 24VDC power. Includes auxiliary connections for lights and signals.



(illustration shown)

STEEL ALLOY TRACK AND ACCESSORIES



STEEL ALLOY TRACK (for indoor use only)



MANUAL TURNOUT - LEFT Item No. 94351 Suggested price: \$69.00



MANUAL TURNOUT - RIGHT Item No. 94352 Suggested price: \$69.00




90 DEGREE CROSSING Item No. 94358 • Suggested price: \$75.00

To build a "figure 8" using the 90 degree crossing shown above, the following track sections are required:

4 straight sections - Item No. 94511 and 18 curved sections - Item No. 94501,



Suggested price:



TRACK BY THE CARTON

Suggested price:

Item No. 94511

TRACK BY THE BOX

Item No. 94501 4' DIAMETER CURVE (4 pieces per box) 1' STRAIGHT (4 pieces per box)

\$49.00 \$49.00 Item No. 94611

Item No. 94601 4' DIAMETER CURVE (50 pieces per carton) \$385.00 1' STRAIGHT (50 pieces per carton)

\$385.00

OPERATING CROSSING GATE

Item No. 96214 • Suggested price: \$95.00



OPTICAL AUTO-REVERSING SYSTEM

Item No. 96222 • Suggested price: \$149,00

The Bachmann Large Scale Optical Auto-Reversing System brings automatic point-to-point operation to your railroad. Set up your system, add your motive power, and watch as it operates back and forth at your specified speed and stopping intervals between two destinations up to 20' apart. Designed for indoor use only. Compatible with all metal 45mm track types and all Large Scale trains from Bachmann and other manufacturers.



LARGE SCALE E-Z RIDERS® with BALL-BEARING ROLLERS

(full electrical pick-up; 4 per pack)

Item No. 92423 • Suggested price: \$95.00



1:29 END OF TRAIN DEVICE with TRACK-POWERED FLASHING LED

Item No. 92428 • Suggested price: \$99.00

Add prototypical modern-day end-of-train protection to your 1:29 scale rolling stock with roller bearing trucks. One truck included in package. Works on track power or CR 2032 battery (not included).



ACCESSORIES

LARGE SCALE

METAL WHEEL SETS

(4 per card)

Suggested price: \$33.00 each



STANDARD 31.0 mm Item No. 92421



SMALL 24.5 mm Item No. 92422

1:20.3 FINESCALE 32.5mm WHEEL SETS

(4 per card)

Item No. 88071

Suggested price: \$43.00



BIG HAULERS® STANDARD KNUCKLE COUPLERS



ONE PAIR • Item No. 92419 • Suggested price: \$11.00 SIX PAIRS • Item No. 92420 • Suggested price: \$43.00

1:29 KNUCKLE COUPLERS with SHANK

(6 pairs per card)

Item No. 92427 Suggested price: \$65.00



Assembly required. Compatible with Aristocraft locomotives, rolling stock, and Eggliners.

1:29 ROLLER BEARING TRUCKS with METAL WHEELS (2 per pack)

Item No. 92430 • Suggested price: \$99.00





SHAY POWER TRUCKS with DIE-CAST POWER BLOCKS

Suggested price: \$425.00



We're happy to offer updated technology for an old favorite in the Spectrum® line with backward-compatible Shay Power Trucks. Die-cast power blocks and improved pickup make this a "must have" item for Large Scale Shay modelers and kitbashers.



SHAY POWER TRUCKS - 1 PAIR (with die-cast power blocks) Item No. 88999



SCENESCAPES® GRASS MATS

SceneScapes® Grass Mats roll out to create an instant base for landscaping and scenery. Reusable and non-shedding with heavy-duty paper backing, these mats are for use with train layouts, model scenes, dioramas, and craft projects.



GRASS MAT - 100" x 50" (covers 4' x 8' sheet of plywood)



GREEN Item No. 32901 Suggested price: \$39.00



MEADOW (green with natural brown accents) Item No. 32903 Suggested price: \$39.00



GRASS MAT - 50" x 34" (covers 4' x 2.5' sheet of plywood)



GREEN Item No. 32902 Suggested price: \$20.00



MEADOW (green with natural brown accents) Item No. 32904 Suggested price: \$20.00

SCENESCAPES® TUFTED GRASS MAT (one 11.75" x 7.5" sheet)

Suggested price: \$32.50 each

Super detail your layout in any scale with a wild grass landscape. These ready-touse Tufted Grass Mats start with a lush covering of 5mm static grass on a flexible foam base. Depending on the mat style, various layers of foliage, turf mounds, leaves, and grass tufts are added for an incredibly lifelike appearance. Use whole for large areas or cut into patches to create random areas of groundcover. Simply apply with white glue or spray adhesive to your base platform or wherever you want grass to grow.



LIGHT GREEN Item No. 32921



WESTERN RANGE Item No. 32924



MEDIUM GREEN Item No. 32922



DRY GRASS Item No. 32925







SCENESCAPES® TREES

Bring your urban or countryside railroad to life with realistic SceneScapes® trees by Bachmann. Create your own grove or blanket a hillside in dense forest with deciduous and coniferous trees offered in a variety of sizes. Though suitable for all scales, the most common size/scale association is denoted in parentheses after each description (N, HO, or O). Please note the number of trees per box may vary from the photos as shown. The number of trees contained in each box is also indicated in parentheses.

- · for use with all train layouts
- realistic colors
- · size assortment for added realism





3"- 4" PINE TREES (N) (9 per box) Item No. 32101 Suggested price: \$20.00

5"- 6" PINE TREES (HO) (6 per box) Item No. 32001 Suggested price: \$20.00

8"-10" PINE TREES (O) (3 per box) Item No. 32201 Suggested price: \$26.00



3"- 4" PINE TREES with SNOW (N) (9 per box) Item No. 32102 Suggested price: \$20.00

5"- 6" PINE TREES with SNOW (HO) (6 per box) Item No. 32002

Suggested price: \$20.00 8"-10" PINE TREES with SNOW (O) (3 per box) Item No. 32202

Suggested price: \$26.00



3"- 4" CONIFER TREES (N) (9 per box) Item No. 32103 Suggested price: \$20.00

5"- 6" CONIFER TREES (HO) (6 per box) Item No. 32003 Suggested price: \$20.00

8"-10" CONIFER TREES (O) (3 per box) Item No. 32203 Suggested price: \$26.00



3"- 4" SPRUCE TREES (N) (9 per box)

(9 per box) Item No. 32104 Suggested price: \$20.00

5"- 6" SPRUCE TREES (HO)

(6 per box) Item No. 32004 Suggested price: \$20.00

8"- 10" SPRUCE TREES (O)

(3 per box) Item No. 32204 Suggested price: \$26.00



5"- 6" CEDAR TREES (HO)

(6 per box) Item No. 32005 Suggested price: \$20.00

8"-10" CEDAR TREES (O)

(3 per box) Item No. 32205 Suggested price: \$26.00



3"- 4" DECIDUOUS TREES (HO)

(3 per box) Item No. 32006 Suggested price: \$20.00

5.5"- 6.5" DECIDUOUS TREES (O)

(2 per box) Item No. 32206 Suggested price: \$26.00



2.5"- 3.5" WALNUT TREES (HO) (3 per box) Item No. 32007 Suggested price: \$20.00

5" WALNUT TREES (O) (2 per box) Item No. 32207 Suggested price: \$29.00



3"- 4" ELM TREES (HO) (3 per box) Item No. 32008 Suggested price: \$20.00

5.5" ELM TREES (O) (2 per box) Item No. 32208 Suggested price: \$29.00



3"- 4" SYCAMORE TREES (HO) (3 per box) Item No. 32009 Suggested price: \$20.00

8" SYCAMORE TREES (O) (2 per box) Item No. 32209 Suggested price: \$29.00



3"- 4" ASPEN TREES (HO) (3 per box) Item No. 32010 Suggested price: \$20.00

8" ASPEN TREES (O) (2 per box) Item No. 32210 Suggested price; \$29.00



2.5"- 2.75" MAPLE TREES (N) (4 per box) Item No. 32111 Suggested price: \$20.00

3"- 4" MAPLE TREES (HO) (3 per box) Item No. 32011 Suggested price: \$20.00

8" MAPLE TREES (O) (2 per box) Item No. 32211 Suggested price: \$29.00



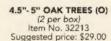
5"- 6" BLUE SPRUCE TREES (HO) (6 per box) Item No. 32012 Suggested price: \$20.00

8"-10" BLUE SPRUCE TREES (O) (3 per box) Item No. 32212 Suggested price: \$26.00



2.25"- 2.5" OAK TREES (N) (4 per box) Item No. 32113 Suggested price: \$20.00

3"- 3.5" OAK TREES (HO) (3 per box) Item No. 32013 Suggested price: \$20.00





3"- 3.5" WILLOW TREES (HO) (3 per box) Item No. 32014 Suggested price: \$20.00



4"- 6" PALM TREES (HO) (6 per box) Item No. 32015 Suggested price: \$20.00

SCENESCAPES® BULK TREES

Suggested price: \$49.00 each

Item No. 32154 4"- 6" PINE TREES with SNOW (HO) (24 per bag)
Item No. 32156 4"- 6" CONIFER TREES (HO) (24 per bag)
4"- 6" SPRUCE TREES (HO) (24 per bag)



LANDSCAPING



SCENESCAPES® 2MM PULL-APART STATIC GRASS

(one 11" x 5.5" expandable sheet)

Suggested price: \$17.50

With these 2mm pull-apart static grass sheets, you can add texture in any scale. Simply pull apart to desired density and place over a new or existing scenery base.



GOLD Item No. 31015





SCENESCAPES® 10mm TUFTS (50 pieces)

Suggested price: \$15.00 each

With these 10mm tufts, you can add distinctive details in any scale. Simply apply white glue to the invisible base and place wherever you want grass or flower tufts to grow. Place in random clusters for a more natural appearance.







LIGHT GREEN Item No. 31041



YELLOW and RED Item No. 31045

SCENESCAPES® 6mm TUFTS (100 pieces)

Suggested price: \$13.00 each

With these 6mm tufts, you can add distinctive details in any scale. Simply apply white glue to the invisible base and place wherever you want grass or flower tufts to grow. Place in random clusters for a more natural appearance.





MEDIUM GREEN Item No. 31031

TAN Item No. 31033



YELLOW and RED Item No. 31034





DARK GREEN Item No. 31032





WHITE and BURGUNDY Item No. 31035

HO SCALE LANDSCAPING



HO SCALE JTT SCENERY PRODUCTS

Suggested price: \$14.00 each

Bring your layout to life with these landscaping products from JTT Scenery Products in HO scale.



(30 per pack) Item No. 32501



(20 per pack) Item No. 32504



DETACHABLE GRASS BUSHES (30 per pack) Item No. 32507



FRUITING BUSH - 3/4" TALL (18 per pack) Item No. 32510



MIXED CACTI - 1/4" TO 2.5" TALL (15 per pack) Item No. 32513



(35 per pack) Item No. 32502



(24 per pack) Item No. 32505



WHEAT - 1" TALL (40 per pack) Item No. 32508



FERNS - 5/8" WIDE (12 per pack) Item No. 32511



REEDS - 1" TALL (40 per pack) Item No. 32514



(30 per pack) Item No. 32503



SUNFLOWERS - 1" TALL (16 per pack) Item No. 32506



WOOD'S EDGE TREES - BARE (14 per pack) Item No. 32509



FLOWERING BUSHES - PINK & BLUE - 1" TALL (8 per pack) Item No. 32512



FLOWERING SHRUBS PURPLE, YELLOW & WHITE (48 per pack) Item No. 32515

HO SCALE PLASTICVILLE® U.S.A. KITS



HO SCALE PLASTICVILLE® U.S.A. 75TH ANNIVERSARY COMMEMORATIVE KITS

2022 marked 75 years since Bachmann paved the way in providing injection molded plastic scenery items for model railroaders with *Plasticville** U.S.A. buildings and kits. From stores and homes to farms and railroad structures, the no-stress, easy-to-assemble designs have endured in popularity, and our line continues to incorporate many of the same nostalgic items that your parents or grandparents may have assembled. In celebration of 75 years, we're releasing a limited line of some of our most popular items based on their appearance in original product illustrations, complete with collectible 75th-anniversary packaging.





75th ANNIVERSARY CATHEDRAL (product may vary from illustration shown) Item No. 45195 • Suggested price: \$32.00



75th ANNIVERSARY SWITCH TOWER (product may vary from illustration shown) Item No. 45197 • Suggested price: \$25,00



75th ANNIVERSARY MOTEL (product may vary from illustration shown) Item No. 45198 • Suggested price: \$34.00


SCENE SCAPES

Plasticyfle

HO PLASTICVILLE® U.S.A. BUILDINGS (CLASSIC KITS)



CAPE COD HOUSE Item No. 45131 • Suggested price: \$24.00



SCHOOL HOUSE Item No. 45133 • Suggested price: \$24.00



SUPERMARKET Item No. 45141 • Suggested price: \$24.00



5 & 10 STORE - CREAM AND RED Item No. 45101 • Price to be announced



POST OFFICE Item No. 45144 • Suggested price: \$24.00



POLICE STATION
Item No. 45145 • Suggested price: \$24.00



HARDWARE STORE - WHITE and RED Item No. 45147 • Suggested price: \$24.00



BARN Item No. 45151 • Suggested price: \$27.00



SIGNAL BRIDGE (4.5" W x 4.75" H x 2" D) Item No. 45134 Suggested price: \$24.00



WATER TANK (6" H x 3.5" Diameter) Item No. 45153 Suggested price: \$27.00



(5" W x 6.5" H x 4.5" D) Item No. 45192 Suggested price: \$32.00



COALING STATION (5.5" W x 8.25" H x 3.25" D) Item No. 45211 Suggested price: \$34.00





FARM BUILDINGS with ANIMALS Item No. 45152 • Suggested price: \$27.00



RANCH HOUSE Item No. 45156 • Suggested price: \$27.00




MARSHAL'S OFFICE & RESTAURANT Item No. 45161 • Suggested price: \$29.00



SALOON & BARBER SHOP Item No. 45162 • Suggested price: \$35.00



FREIGHT STATION
Item No. 45171 • Suggested price: \$29.00




PEDESTRIAN BRIDGE Item No. 45172 • Suggested price: \$29.00



SUBURBAN STATION Item No. 45173 • Suggested price: \$29.00



GAS STATION Item No. 45174 • Suggested price: \$34.00



GRAY and OXIDE RED (two per box) Item No. 45176 • Suggested price: \$34.00



HOUSE UNDER CONSTRUCTION Item No. 45191 • Suggested price: \$32.00



PLATFORM STATION Item No. 45194 • Suggested price: \$32.00



SPLIT-LEVEL HOUSE Item No. 45213 • Suggested price: \$34.00



MOTEL with POOL Item No. 45214 • Suggested price: \$34.00



MID-CENTURY MODERN HOUSE Item No. 45432 • Suggested price: \$38.00




COFFEE SHOP Item No. 45102 • Price to be announced



STORAGE BUILDING with STEAM WHISTLE SOUND (6½" W x 2¾" H x 6" D)

Item No. 46209 • Suggested price: \$48.00



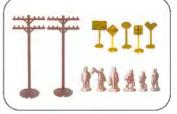
PICKET FENCE (24 pcs.) Item No. 42100 Suggested price: \$13.00



BLOCK SIGNALS (4 pcs.) Item No. 42101 Suggested price: \$15.00



TELEPHONE POLES (12 pcs.) Item No. 42102 Suggested price: \$13.00



LAYOUT ACCESSORIES ASSORTMENT (12 telephone poles, 24 signs, and 24 figures) Item No. 42104 Suggested price: \$16.00



RAILROAD & STREET SIGNS (24 pcs.) Item No. 42204 Suggested price: \$13.00



ROAD CROSSING Item No. 42208 Suggested price: \$24.00



PLAYGROUND EQUIPMENT Item No. 42214 Suggested price: \$13.00



SWIMMING POOL and ACCESSORIES Item No. 42215 Suggested price: \$17.00



TRACKSIDE EQUIPMENT BUILDINGS (2 per card) Item No. 42220 Suggested price: \$28.00



LED LIGHTING KIT (2 per card) Item No. 42240 Suggested price: \$14.50





Instant buildings for your railroad!
These already-assembled models will add interest and realism to any N scale layout.








DRIVE-IN BURGER STAND Item No. 45709 • Suggested price: \$39.00



DRIVE-IN BANK Item No. 45804 Suggested price: \$39.00



COALING STATION Item No. 45811 Suggested price: \$39.00



COUNTRY CHURCH Item No. 45815 • Suggested price: \$39.00



FACTORY Item No. 45902 • Suggested price: \$39.00



GAS STATION Item No. 45904 • Suggested price: \$39.00

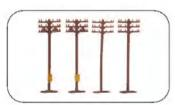


FREIGHT STATION
Item No. 45907 • Suggested price: \$39.00



PASSENGER STATION Item No. 45908 • Suggested price: \$39.00

N SCALE ACCESSORIES



TELEPHONE POLES (12 pieces) Item No. 42506 • Suggested price: \$13.50



RAILROAD and STREET SIGNS (24 pieces) Item No. 42513 • Suggested price: \$13.50



26-PIECE GRADUATED TRESTLE SET (not compatible with E-Z Track®) Item No. 42523 • Suggested price: \$25.50



DUAL CROSSING GATES Item No. 46720 • Suggested price: \$20.50



(not compatible with E-Z Track*)
Item No. 46905 • Suggested price: \$25.00



O SCALE PLASTICVILLE® U.S.A. 75TH ANNIVERSARY COMMEMORATIVE KITS

2022 marked 75 years since Bachmann paved the way in providing injection molded plastic scenery items for model railroaders with *Plasticville** U.S.A. buildings and kits. From stores and homes to farms and railroad structures, the no-stress, easy-to-assemble designs have endured in popularity, and our line continues to incorporate many of the same nostalgic items that your parents or grandparents may have assembled. In celebration of 75 years, we're releasing a limited line of some of our most popular items based on their appearance in original product illustrations, complete with collectible 75th-anniversary packaging.



75th ANNIVERSARY CATHEDRAL (product may vary from illustration shown) Item No. 45630 • Suggested price: \$35.00



75th ANNIVERSARY HOBO SHACKS (product may vary from illustration shown) Item No. 45631 • Suggested price: \$34.00



75th ANNIVERSARY ROADSIDE STAND (product may vary from illustration shown) Item No. 45632 • Suggested price: \$34.00



75th ANNIVERSARY SPLIT LEVEL HOUSE (product may vary from illustration shown) Item No. 45633 • Suggested price: \$43.00



SCALE

Plastic USA



O SCALE PLASTICVILLE® U.S.A. KITS

Since 1947, hobbyists and collectors have made *Plasticville® U.S.A.* products their structures of choice. *Plasticville®* pieces add character and dimension to your O scale layout. Many buildings and accessories have been added to the *Plasticville®* line throughout its history, and many are still produced from their original molds. As a fun challenge to collectors, you can collect hundreds of product, color, and packaging variations that have occurred over the years (you can even join the independent Plasticville Collectors Association at plasticvilleusa.org). Whether you're new in town or an established civic leader, Bachmann builds *Plasticville® U.S.A.* for you. City growth is limited only by your imagination!



DAIRY BARN (5.5" H x 8.5" W x 4.5" D) Item No. 45602 ● Suggested price: \$34.00



WINDMILL with FARM MACHINERY (10.5" H x 2.75" W x 2.75" D) Item No. 45603 • Suggested price: \$34.00



FARM OUTBUILDINGS with ANIMALS (Corn Crib 2.875" W × 2.25" H × 2.25" D, Chicken Coop 3.25" W × 2" H × 2.5" D, Storage Shed 6.375" W × 2.25 " H × 3" D) Item No. 45604 • Suggested price: \$28.00




(9" W x 2.75" H x 3.25" D) Item No. 45605 • Suggested price: \$34.00



SPLIT-LEVEL HOUSE (10" W × 6.5" H × 4.5" D) Item No. 45607 ◆ Suggested price: \$43.00



POLICE STATION with POLICE CAR $(6.5"\ W\times 5"\ H\times 6.5"\ D)$ ltem No. 45609 • Suggested price: \$36.00



SCHOOL HOUSE with PLAYGROUND EQUIPMENT (9" W × 6" H × 3.5" D) Item No. 45611 • Suggested price: \$37.00



FROSTY BAR (5" W x 3.5" H x 4.5" D) Item No. 45606 • Suggested price: \$28.00



CAPE COD HOUSES
(Each house is 5" W x 4" H x 4" D; 2 per box)
Item No. 45608 • Suggested price: \$34.00



FIRE HOUSE with PUMPER TRUCK, LADDER TRUCK & FIRE CHIEF CAR (6.5" W x 5" H x 6.5" D) Item No. 45610 • Suggested price: \$43.00



TRAILER PARK with 3 TRAILERS & FLAG POLE with FLAG (8" W \times 3" H \times 4" D each) Item No. 45612 • Suggested price: \$36.00



GREENHOUSE with FLOWERS(4" W x 2.5" H x 2.875" D)
Item No. 45615 • Suggested price: \$37.00



MOTEL (9.5" W x 2.25" H x 5" D) Item No. 45616 ◆ Suggested price: \$34.00



ROADSIDE STAND (7" W x 4" H x 3.25" D) Item No. 45621 • Suggested price: \$34.00



TWO-STORY HOUSE (9.75" W x 6" H x 5" D) Item No. 45622 • Suggested price: \$37.00



SIGNAL BRIDGE (9.25" W x 9" H x 4.25" D) Item No. 45623 • Suggested price: \$34.00



TRESTLE BRIDGE (17.25" W x 6.25" H x 4.5" D) Item No. 45975 • Suggested price: \$34.00


Some models on these pages have been weathered and painted for illustration purposes.



UNION STATION(20" W x 5" H x 7" D)
Item No. 45976 • Suggested price: \$34.00



LOADING PLATFORM & CROSSING SHANTY (Loading Platform 8" W x 4" H x 3.5" D, Crossing Shanty 6" W x 4" H x 2.25" D) Item No. 45977 • Suggested price: \$36.00



WATER TOWER (7" H x 4" Diameter) Item No. 45978 ◆ Suggested price: \$28.00



COALING STATION
(8" W x 13" H x 6" D)
Item No. 45979 • Suggested price: \$37.00



APARTMENT BUILDING (9.25" W x 5" H x 5.25" D) Item No. 45980 • Suggested price: \$37.00

Some models on these pages have been weathered and painted for illustration purposes.



(7.5" W x 10.5" H x 6" D) Item No. 45981 • Suggested price: \$35.00



LOG CABIN with RUSTIC FENCE (5.5" W x 3" H x 3.5" D) Item No. 45982 • Suggested price: \$34.00




HOBO JUNGLE with BOXCAR,
TWO SHACKS and OUTHOUSE

(Box Car 7" W x 3" H x 3.5" D, Shacks 3" W x 3" H x 3.25" D,
Outhouse 3.25" W x 2.5" H x 2.125" D)

Item No. 45983 • Suggested price: \$34.00



RUSTIC FENCE (12 sections, each 6" W x 1.5" H) Item No. 45984 • Suggested price: \$28.00



COVERED BRIDGE (11" W x 4" H x 4" D) Item No. 45992 • Suggested price: \$37.00

MINIATURE FIGURES



HO FIGURE SETS

Suggested price: \$16.00 each



WAITING PASSENGERS Item No. 42330



OLD WEST FIGURES Item No. 42335



PEOPLE AT LEISURE Item No. 42339



TRAIN WORK CREW Item No. 42341



SITTING PASSENGERS Item No. 42342

HO and O MINIATURE FIGURES



CITY PEOPLE with MOTORCYCLE
HO Scale • Item No. 33101 • Suggested price: \$16.00
O Scale • Item No. 33151 • Suggested price: \$20.00



COWS - BROWN & WHITE HO Scale • Item No. 33102 • Suggested price: \$16.00



COWS - BLACK & WHITE

HO Scale • Item No. 33103 • Suggested price: \$16.00

O Scale • Item No. 33153 • Suggested price: \$20.00



POLICE SQUAD

HO Scale • Item No. 33104 • Suggested price: \$16.00

O Scale • Item No. 33154 • Suggested price: \$20.00



HO. N. and O MINIATURE FIGURES



CONSTRUCTION WORKERS

HO Scale • Item No. 33105 • Suggested price: \$16.00 O Scale • Item No. 33155 • Suggested price: \$20.00



CATS with GARBAGE CAN

HO Scale • Item No. 33107 • Suggested price: \$16.00 O Scale • Item No. 33157 • Suggested price: \$20.00



STROLLING PEOPLE

HO Scale • Item No. 33109 • Suggested price: \$16.00 O Scale • Item No. 33159 • Suggested price: \$20.00



SEATED PLATFORM PASSENGERS

HO Scale • Item No. 33111 • Suggested price: \$16.00 O Scale • Item No. 33161 • Suggested price: \$20.00 N Scale • Item No. 33261 • Suggested price: \$16.00



MECHANICS

HO Scale • Item No. 33113 • Suggested price: \$16.00 O Scale • Item No. 33163 • Suggested price: \$20.00 N Scale • Item No. 33263 • Suggested price: \$16.00



MAINTENANCE WORKERS

HO Scale • Item No. 33106 • Suggested price: \$16.00 O Scale • Item No. 33156 • Suggested price: \$20.00 N Scale • Item No. 33256 • Suggested price: \$16.00



DOGS with FIRE HYDRANT

HO Scale • Item No. 33108 • Suggested price: \$16.00 O Scale • Item No. 33158 • Suggested price: \$20.00



STANDING PLATFORM PASSENGERS

HO Scale • Item No. 33110 • Suggested price: \$16.00 O Scale • Item No. 33160 • Suggested price: \$20.00



BUSINESSMEN

HO Scale • Item No. 33112 • Suggested price: \$16.00 O Scale • Item No. 33162 • Suggested price: \$20.00



BUILDING SITE ACCESSORIES

HO Scale • Item No. 33114 • Suggested price: \$16.00 O Scale • Item No. 33164 • Suggested price: \$20.00

HO, N, & O

HO, N, and O MINIATURE FIGURES (continued)



WAIST-UP SEATED PASSENGERS

HO Scale • Item No. 33115 • Suggested price: \$16.00 O Scale • Item No. 33165 • Suggested price: \$20.00 N Scale • Item No. 33265 • Suggested price: \$16.00



CIVIL ENGINEERS

HO Scale • Item No. 33116 • Suggested price: \$16.00 O Scale • Item No. 33166 • Suggested price: \$20.00



SIDEWALK PEOPLE

HO Scale • Item No. 33117 • Suggested price: \$16.00 O Scale • Item No. 33167 • Suggested price: \$20.00 N Scale • Item No. 33267 • Suggested price: \$16.00



PIGS

HO Scale • Item No. 33118 • Suggested price: \$16.00



PIGS

O Scale • Item No. 33168 • Suggested price: \$20.00



HORSES

HO Scale • Item No. 33119 • Suggested price: \$16.00 O Scale • Item No. 33169 • Suggested price: \$20.00



STANDING OFFICE WORKERS

HO Scale • Item No. 33120 • Suggested price: \$16.00 O Scale . Item No. 33170 . Suggested price: \$20.00 NEW



HIGHWAY MAINTENANCE CREW

HO Scale • Item No. 33121 • Suggested price: \$16.00 O Scale • Item No. 33171 • Suggested price: \$20.00 NEW



HO Scale • Item No. 33122 • Suggested price: \$16.00



FACTORY WORKERS and FOREMAN



FARMERS



PROSES ACCESSORIES


Handy products for HO, N, On30, O, and Large Scale modelers from Proses.



HO SCALE BALLAST SPREADER Item No. 39001 • Suggested price: \$32.00



N SCALE BALLAST SPREADER Item No. 39002 • Suggested price: \$32.00



O SCALE 3-RAIL BALLAST SPREADER Item No. 39004 • Suggested price: \$49.00



HO BALLAST GLUER/FIXER Item No. 39006 • Suggested price: \$62.00



BALLAST GLUE (250 ml) Item No. 39008 • Suggested price: \$37.00



MAGNETIC SNAP & GLUE SET (4 magnetic clamps with 16 magnets; suggested use shown, glue not included) Item No. 39009 • Suggested price: \$77.00



RIGHT ANGLE HOLD & GLUE SET (2 right angle holders; suggested use shown, glue not included) Item No. 39010 • Suggested price: \$34.00



MAGNETIC ADJUSTABLE SNAP & GLUE SET (2 adjustable-angle magnetic clamps; suggested use shown, glue not included) Item No. 39011 • Suggested price: \$51.00



TRACK VOLTAGE TESTER (N, HO & On30) Item No. 39012 • Suggested price: \$34.00



HAND-HELD TRACK CLEANER (N, HO & On30) Item No. 39013 • Suggested price: \$17.00




PROSES ACCESSORIES (continued)



HAND-HELD TRACK CLEANER REPLACEMENT PADS

(5 pieces) Item No. 39014 • Suggested price: \$5.50



HO SCALE ADJUSTABLE PARALLEL TRACK TOOL (2 per pack) Item No. 39017 • Suggested price: \$44.00



HO SCALE BALLAST SPREADER with SHUTOFF

Item No. 39015 • Suggested price: \$44.00



HO SCALE BALLAST SPREADER CAR with SHUTOFF & HEIGHT ADJUSTMENT Item No. 39016 • Suggested price: \$71.00



MULTI-ANGLE ROTATING LOCOMOTIVE CRADLE

(adjustable for use with N to most O scale models) Item No. 39018 • Suggested price: \$139.00



N SCALE BALLAST GLUER/FIXER Item No. 39019 • Suggested price: \$61.00

N SCALE ADJUSTABLE PARALLEL TRACK TOOL (2 per pack)

Item No. 39021 • Suggested price: \$43.00



TRACK and METAL ROD CUTTER

(power supply included; best for N and HO projects) Item No. 39022 • Suggested price: \$185.00




HO ROLLERS and DRIVE WHEEL CLEANERS

(includes 4 rollers & 4 cleaners) Item No. 39023 • Suggested price: \$122.00



HO ROLLING ROAD with ROLLERS and DRIVE WHEEL CLEANERS

(includes roller base, 6 rollers & 4 cleaners) Item No. 39024 • Suggested price: \$249.00



HO SCALE POWERED RAILER

Place the aluminum base on track to power tapered slots that allow you to drive your longer, multi-wheeled locomotives (or any motive power) right onto the track.

Base length: 48 cm (18.9 inches). Item No. 39025 • Suggested price: \$73.00



N SCALE POWERED RAILER

Place the aluminum base on track to power tapered slots that allow you to drive your longer, multi-wheeled locomotives (or any motive power) right onto the track. Base length: 23 cm (9 inches). Item No. 39026 * Suggested price: \$61.00

ADDITIONAL ACCESSORIES



PROSES ACCESSORIES (continued)



HO TRACK TOOL ASSORTMENT

(includes ballast spreader, flexible track holder, track voltage tester, snap and glue clamps, and parallel track tools) Item No. 39029 Suggested price: \$175.00



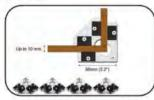
O SCALE 2 or 3-RAIL ROLLING ROAD with ROLLERS and DRIVE WHEEL CLEANERS

(includes roller base, 6 rollers & 4 cleaners) Item No. 39030 Suggested price; \$289.00



O SCALE 2 or 3-RAIL ROLLERS and DRIVE WHEEL CLEANERS

(includes 4 rollers & 4 cleaners) Item No. 39031 Suggested price: \$135.00



G SCALE SNAP & GLUE CLAMPS

(4 per pack) Item No. 39032 Suggested price: \$105.00



HO LASER-CUT OUTDOOR BILLBOARD KIT (4 per pack)

Item No. 39103 • Suggested price: \$32.00



HO CONCRETE SIDEWALK

(48" of sidewalk) Item No. 39104 • Suggested price: \$25.50



HO HEXAGON SIDEWALK

(48" of sidewalk) Item No. 39105 • Suggested price: \$34.00



HO 1950s BILLBOARD KITS

(10 per pack) Item No. 39128 • Suggested price: \$95.00



PROSES ACCESSORIES (continued)



HO SCALE MACHINERY CRATES

(2 per pack; assembly required) Item No. 39110 • Suggested price: \$20.00



O SCALE MACHINERY CRATES (2 per pack; assembly required) Item No. 39112 Suggested price: \$27.00



O SCALE DUAL-STALL MODERN ENGINE HOUSE

(with motorized doors; 12VDC power supply required for operation) Item No. 39114 Suggested price: \$349.00



HO SCALE THREE-COLOR LIGHTED BLOCK SIGNAL (1 per pack; 12-16 V AC or DC) Item No. 39115 Suggested price: \$39.00



HO SCALE BUFFER STOP (2 per pack) Item No. 39116 Suggested price: \$28.00



N SCALE BUFFER STOP (2 per pack) Item No. 39117 Suggested price: \$22.50



HO SCALE WAREHOUSE (with motorized doors; 12VDC power supply required for operation) Item No. 39118 • Suggested price: \$265.00



HO SCALE DUAL-STALL MODERN ENGINE HOUSE

(with motorized doors; 12VDC power supply required for operation) Item No. 39119 • Suggested price: \$329.00



PROSES ACCESSORIES (continued)



O SCALE WAREHOUSE
(with motorized doors; 12VDC power supply required for operation)
Item No. 39120 • Suggested price; \$319.00



O SCALE PIZZA STAND with LIGHT AND ROTATING SIGN LASER-CUT KIT (with motorized doors; 12VDC power

(with motorized doors; 12VDC power supply required for operation) Item No. 39121 • Suggested price: \$81.00



O SCALE JIMMY'S BURGER STAND with LIGHT AND ROTATING SIGN LASER-CUT KIT

(with motorized doors; 12VDC power supply required for operation) Item No. 39122 • Suggested price: \$81.00



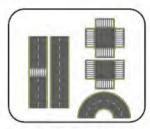
O SCALE DRAKE'S HARDWARE STORE with LIGHT AND ROTATING SIGN LASER-CUT KIT

(with motorized doors; 12VDC power supply required for operation) Item No. 39123 • Suggested price: \$96.00



HO SCALE ASPHALT ROAD SET

(UV-printed PVC) Item No. 39124 • Suggested price: \$79.00



N SCALE ASPHALT ROAD SET

(UV-printed PVC) Item No. 39125 • Suggested price: \$49.00



HO TWO-STALL STEAM ERA ENGINE HOUSE

(pre-painted; requires assembly) Item No. 39129 • Suggested price: \$150.00



MINI BAR CLAMPS

Item No. 39127 • Suggested price: \$85.00



HO MOTORIZED DRAWBRIDGE KIT

(requires assembly) Item No. 39126 • Suggested price: \$279.00

E-Z COMMAND® DCC SYSTEM



E-Z COMMAND® PLUS DCC CONTROLLER

Item No. 44933 . Suggested price: \$265.00

Bachmann Trains is pleased to offer the next generation of the E-Z Command® DCC control system; E-Z Command® Plus. With E-Z Command®, digital control of speed, lighting, sound, and direction of multiple locomotives is at your fingertips, as well as remote control of Bachmann E-Z Command® DCC-equipped turnouts. E-Z Command® simplifies the programming process for locomotives with one-button, on-track programming and now features the ability to control up to 29 decoder functions per locomotive. Additional features of the E-Z Command® Plus system include 128-speed steps for smooth operation and plug-in wiring for simple setup, single-locomotive emergency stop in addition to full-track emergency stop, an LED lighted speed indicator, and new LED push-button controls. E-Z Command® will operate all DCC-equipped Bachmann locomotives as well as NMRA-compliant DCC locomotives from other manufacturers.

Features include:

- digital control of multiple locomotives in N, HO, and On30 Scale (E-Z Command[®] 5 Amp Power Booster, Item No. 44910, required for O Scale and Large Scale operation)
- · digitally control speed, direction, lighting, and sound
- · on-track programming
- 128 speed-step locomotive control
- LED speed indicator display
- · both individual locomotive and full-track emergency stop buttons
- · up to 29 control functions
- Bachmann E-Z Command® DCC-equipped turnout control
- · wall pack power supply
- · plug-in wiring



E-Z COMMAND® 5 AMP POWER BOOSTER

Item No. 44910 • Suggested price: \$489.00

The E-Z Command® 5 Amp Power Booster provides extra current to the track for an increased number of DCC locomotives on your HO, N, O, or Large Scale layout. Compatible with any NMRA-compliant DCC system.



E-Z COMMAND® AUTOMATIC REVERSE LOOP MODULE

Item No. 44912 • Suggested price: \$109.00

This E-Z Command® accessory eliminates the complicated wiring previously needed to operate analog reverse-loop track layouts.

- module senses train as it moves along the loop, automatically switching polarity to allow reverse loop travel
- · DCC use only






E-Z COMMAND® DIGITAL COMMAND CONTROL SYSTEM (continued)

HO DCC-EQUIPPED TURNTABLE

Item No. 46298 • Suggested price: \$319.00





This DCC-equipped Motorized Turntable features:

- DCC-equipped with dual-mode NMRA-compliant decoder
- track powered from track position number 4 (separate power supply not required for DCC operation)
- · 16 nickel silver track positions
- · gear drive
- · turntable indexed to each track section for accurate alignment
- painted maintenance building
- prototypical operator's cabin
 designed for use with Bachmann's E-Z Track®
- easily adaptable to other popular track systems
- spring-loaded direction switch and wires provided for DC (analog) operation if desired

DCC CONTROL BOX with TURNOUT DECODER

Item No. 44949 • Suggested price: \$39.00

. compatible with N, HO, On30, and O scales





This control box with turnout decoder allows you to upgrade your electrically operated analog turnouts to DCC quickly and easily. To upgrade, simply replace your analog switch box with this decoder-equipped control box. Once connected, you can assign a decoder address and operate the turnout through your DCC system. Compatible with N, HO, On30, and O scales.

HO SCALE TRACKSIDE TURNOUT DECODER

Item No. 44950 • Suggested price: \$48.00



This HO scale trackside turnout decoder lets you upgrade your electrically operated analog turnouts to DCC quickly and easily. With a decoder installed inside the trackside structure, this flexible design can be used in two ways; plug-and-play use with Bachmann's E-Z Track* system is available by snapping off break-away tabs at the bottom of the structure and plugging into the structure the appropriate wires from your track power source and turnout section. Alternatively, you can make the same connections by soldering to easily hide the wires through a hole under your layout. Once connected, you can assign a decoder address and operate the turnout through your DCC system.



CONTROLLERS AND POWER SUPPLY



POWER PACKS



POWER PACK and SPEED CONTROLLER

(appropriate for N, HO, and On30 scale trains; not DCC compatible) Item No. 44211 • Suggested price: \$105.00



LARGE SCALE POWER PACK and SPEED CONTROLLER

(appropriate for Large Scale trains; not DCC compatible) Item No. 44217 • Suggested price: \$105.00

16V DC MULTI-ACCESSORY POWER SUPPLY

Item No. 44219 • Suggested price: \$65.00

Now you can power multiple accessories from one convenient power supply.

- several accessories can be attached to each side of the power supply for up to 1 Amp total load
- typical 16V DC accessory attachments are approximately three per side (six total)
- · for use with all scale accessories













E-Z LUBE® INDIVIDUALLY PACKAGED LUBRICANTS

Suggested price: \$19.00 each



CONDUCTIVE CONTACT LUBE (1 fl oz.) Item No. 99981



GREASE (0.5 oz.) Item No. 99982



HEAVY GEAR OIL (1 fl oz.) Item No. 99983



LIGHT GEAR OIL (1 fl oz.) Item No. 99984

Lubricants for Model Railroading Professionals

For the best care and maintenance of metal-to-metal and other moving parts on motive power, rolling stock, and track, Bachmann has a full line of premium-grade lubricants. Four E-Z Lube* products are offered:

- light gear oil
- · heavy duty grease
- heavy gear oil
- conductive contact lubricant

Each of the lubricants has a specific purpose. We recommend Bachmann's Light Gear Oil (Item No. 99984) for use on all gears, bearings, valve gears, and side rods. Our Heavy Gear Oil (Item No. 99983) lubricates for extended periods of time and should be used for larger locomotive gears only. For applications requiring heavier viscosity products, such as Large Scale gears, it is best to use heavy-duty Grease (Item No. 99982). And for superior electrical pickup, contact maintenance, and track cleaning, your choice is Conductive Contact Lube (99981).

With proper maintenance, you can extend the life and enjoyment of your railroad equipment for many, many years. We urge you to establish a sensible maintenance schedule and to use our *E-Z Lube®* products for professional care.



SMOKE FLUID (4.5 fl oz.) Item No. 00251 Suggested price: \$16.50



RAIL & ROAD TRACK CLEANER (6 fl oz.) Item No. 99992 Suggested price: \$17.00



RINGLING BROS, and BARNUM & BAILEY

While many circuses were able to expand because of the efficiency of rail transportation, it was only the merger of Ringling Brothers and Barnum & Bailey in 1919 that created a colossal train of over 90 cars! For nearly 100 years *The Greatest Show on Earth*" traveled by rail to thrill millions of circus-goers all across the country. Bachmann is delighted to bring you these vintage *Ringling Bros.* and *Barnum & Bailey*" models that let you experience all the excitement of the *Ringling Bros.** train coming to town!



3-DOME WATER CAR #103 Item No. 47120 • Suggested price: \$74.95



GONDOLA #120 Item No. 47212 • Suggested price: \$74.95



RINGLING BROS. and BARNUM & BAILEY" CLOWN CAR

Item No. 42730 • Suggested price: \$99.95 (See E-Z Street® Vehicles section for additional information.)

E-Z STREET: VEHICLES



Now your model town or city can get moving with the E-Z Street* track system and E-Z Street* vehicles.

The E-Z Street* modular system snaps together to create realistic one-lane or two-lane roads and intersections. Some suggested configurations include using four sections of 90 Degree Crossover Track (Item No. 00268) to form a two-lane four-way intersection. The 16" diameter curves (Item No. 00261) nest inside the 21" diameter curves (Item No. 00262) for realistic two-lane roads. When planning your track layour, note that you need to use 2.5" Straight to Curve Track (Item No. 00264) anytime you want to connect straight track (5" Straight, Item No. 00266 or 10" Straight, Item No. 00267) to a curved section.

To add power to your E-Z Street* system, you must connect Power Wires (Item No. 00270) to the underside of a section of 10" Straight Track (Item No. 00267). If you would like to create an urban siding off of your track mainline, use our "To Track" Connector Pins (Item No. 00272) to connect to an O Gauge or O-27 tubular track system.

From open rural highways to busy city downtowns, E-Z Street® offers limitless possibilities for fun!



E-Z STREET® DELIVERY VAN

Navigates 16" diameter curves or greater • Length 4.25" • Height 1.75"

Suggested price: \$99.95 each

If you want to add a fun touch to your *E-Z Street*[®] layout, these late 1930s-style vans will really deliver the goods.

- forward operation only on O Gauge E-Z Street® track system and straight or curved three-rail track
- may also operate on some three-rail turnouts and crossovers





KENSINGTON HARDWARE Item No. 42740



BERNIE'S BAKERY Item No. 42753



PIPER'S PLUMBING Item No. 42752



RAILWAY EXPRESS AGENCY Item No. 42754



E-Z STREET SEDANS

Navigates 16" diameter curves • Length 4.5" • Height 1.5"

Suggested price: \$99.95 each

Get behind the wheel of these cars designed for the E-Z Street* track system.

Features include:

- forward operation only on O Gauge E-Z Street* track system and straight or curved three-rail track
- may also operate on some three-rail tumouts and crossovers





RINGLING BROS. and BARNUM & BAILEY" **CLOWN CAR**

Item No. 42730



SEDAN - BLACK Item No. 42750



SHERIFF CAR Item No. 42749



SEDAN - RED Item No. 42751

F-7 STREET VEHICLES



E-Z STREET® TRUCKS

Navigates 16" diameter curves • Length 4.5" • Height varies by model

Make your city scene come alive with this fleet of trucks and station wagons available for the E-Z Street® track system.

- forward operation only on O Gauge E-Z Street[®] track system and straight or curved three-rail track
- · may also operate on some three-rail turnouts and crossovers





PICKUP TRUCK - BEIGE (removable load) Item No. 42732 • Suggested price: \$99.95



FOOD TRUCK
Item No. 42734 • Suggested price: \$99.95



PICKUP TRUCK - GREEN (removable load) Item No. 42735 • Suggested price: \$99.95



HAWAIIAN SHAVE ICE TRUCK Item No. 42746 • Suggested price: \$109.95



ANIMAL CONTROL TRUCK Item No. 42747 • Suggested price: \$109.95



TOW TRUCK - RUSTY'S AUTO SALVAGE Item No. 42748 • Suggested price: \$109.95

E-Z STREET® VEHICLES AND E-Z STREET® TRACK



E-Z STREET® STATION WAGONS

Navigates 16" diameter curves • Length 5.5" • Height varies by model





HEARSE

Item No. 42742 • Suggested price: \$109.95



AMBULANCE

Item No. 42743 • Suggested price: \$109.95



STATION WAGON - LIGHT BLUE

Item No. 42744 • Suggested price: \$109.95



STATION WAGON - GOLD

Item No. 42755 • Suggested price: \$109.95

E-Z STREET® OVAL TRACK PACK

Item No. 00275 • Suggested price: \$199.95



Start your E-Z Street® journey with our new track pack, featuring a 44" x 24" oval of E-Z Street® road track, fully compatible with our line of E-Z Street® expander pieces.









E-Z STREET® TRACK

E-ZSTREET

16" DIAMETER CURVED TRACK

Item No. 00261 Suggested price: \$32.95 (4/card)



21" DIAMETER CURVED TRACK

Item No. 00262 Suggested price: \$32.95 (4/card)



2.5" STRAIGHT TO STRAIGHT TRACK

Item No. 00263 Suggested price: \$27.95 (4/card)



2.5" STRAIGHT TO CURVE TRACK

Item No. 00264 Suggested price: \$28.95 (4/card)



2.5" CURVE TO CURVE TRACK

Item No. 00265 Suggested price: \$27.95 (4/card)



5" STRAIGHT TRACK

Item No. 00266 Suggested price: \$33.95 (4/card)



10" STRAIGHT TRACK/ POWER TERMINAL*

Item No. 00267 Suggested price: \$37.95 (4/card)



* Required for power connection





CONNECTOR PINS

(8 outside & 4 center) Item No. 00269 Suggested price: \$9.95



POWER CONNECTION WIRES

Item No. 00270 Suggested price: \$9.95 (2/card)



21" DIAMETER REMOTE TURNOUTS

Suggested price: \$69.95 each

Turnouts can be operated manually or remotely and feature non-derailing sprung switches.



21" DIAMETER REMOTE TURNOUT - LEFT Item No. 00273



21" DIAMETER REMOTE TURNOUT - RIGHT Item No. 00274



TO TRACK



DIESEL-ELECTRIC LOCOMOTIVES



EMD F59PHI LOCOMOTIVE

Navigates O-31 curves • Length 15.75" • Width 2.5" • Height 3.875"

Suggested price: \$539.95 each



The EMD F59PHI is a diesel-electric locomotive still hard at work on passenger trains in the United States and Canada. It was first built in 1994 by General Motors' Electro-Motive Division (EMD) and later by EMD's successor company, Electro-Motive Diesel. With its sleek streamlined design and distinctive detailing, our F59PHI is the perfect addition to your modern passenger railroad.



- True Blast® Plus 16-bit polyphonic sound including prime mover, horn, and bell
- · dual vertical motors with flywheels
- · headlights with prototypical directional lighting
- · operating ditch lights
- · 8-wheel drive with traction tires
- · die-cast trucks, fuel tank, pilot, and wheels
- · operating die-cast metal couplers
- · illuminated number boards and marker lights
- · roof vent detail and lift rings
- · etched brass screens on sides

- · separate fan covers with freely rotating fans
- separate metal steps
- rear platform detail
- · fully-sprung opening cab doors
- two engineer figures
- · separate windshield wipers
- · metal chassis



AMTRAK CALIFORNIA^{5M} #2001 Item No. 23402



AMTRAK CASCADES® #470 Item No. 23403



MOTIVE POWER



O GAUGE EGGLINER MOTIVE POWER

Navigates O-27 curves • Length 4.75" • Width 2.5" • Height 3.25"





Bachmann's whimsical "Eggliners" are a great way to celebrate the seasons. Featuring operating headlights, marker lights, and transformer-controlled forward, neutral, and reverse operation, their vibrant colors are sure to liven up your layout.









INDEPENDENCE DAY Item No. 23701

EASTER Item No. 23702



CHRISTMAS Item No. 23703



HALLOWEEN Item No. 23704

OPERATING FREIGHT CARS



OPERATING LOG DUMP CAR

Navigates O-31 curves • Length 11.5" • Height 2.5"

Suggested price: \$159.95 each



Features include:

- · bin lifts and dumps logs
- · operates on all O Gauge track
- requires O-27 Uncoupling Section (Item No. 00207),
 O Gauge Uncoupling Section (Item No. 00217),
 or our Operating Car Remote Control (Item No. 47999)
- also operates on uncoupling track from other manufacturers
- fast angle wheels
- · all metal trucks
- die-cast sideframes and operating couplers



See Accessories section for operating remote controller.





YELLOW PINE LUMBER COMPANY Item No. 47928



PICKERING LUMBER COMPANY Item No. 47926

Navigates O-31 curves • Length 11.5" • Height 2.5"

Suggested price: \$159.95 each

OPERATING COAL DUMP CAR

- bin lifts and dumps coal
- · operates on all O Gauge track
- requires O-27 Uncoupling Section (Item No. 00207),
 O Gauge Uncoupling Section (Item No. 00217), or our Operating Car Remote Control (Item No. 47999)
- also operates on uncoupling track from other manufacturers
- · fast angle wheels





See Accessories section for operating remote controller.

- · all metal trucks
- · die-cast sideframes and operating couplers



CP RAIL Item No. 47951




DM & IR Item No. 47952

OPFRATING FREIGHT CARS



OPERATING BOXCAR

Navigates O-27 curves • Length 11.5" • Height 2.5"





- door opens and man throws boxes from car when action is activated by O-27 Uncoupling Track (Item No. 00207), O Gauge Uncoupling Track (Item No. 00217), or our Operating Car Remote Control (Item No. 47999)
- also operates on uncoupling track from other manufacturers
- · fast angle wheels
- all metal trucks
- · die-cast sideframes and operating couplers





NEW YORK CENTRAL Item No. 47976



MILWAUKEE ROAD Item No. 47978



See Accessories section for operating remote controller.



SANTA FE Item No. 47977



SOUTHERN Item No. 47979

FREIGHT CARS



70-TON ORE CAR

Navigates O-27 curves • Length 7.25" • Height 3.25"

Suggested price: \$79.95 each



- · die-cast metal trucks
- · all metal operating couplers
- · removable ore load





DULUTH, MISSABE & IRON RANGE RAILWAY Item No. 48501



BESSEMER & LAKE ERIE RAILROAD Item No. 48502



CP RAIL Item No. 48503



MILWAUKEE ROAD Item No. 48504



O Gauge E-Z Track®

Bachmann's exclusive *E-Z Track®* has long been one of the world's most popular track systems in HO and N scale because it makes set-up quick and fun! Just snap it together and it stays together on floors, tables, and carpets. This O Gauge version features tin-plated steel track and gray roadbed.



10" STRAIGHT (4 per card) Item No. 00280 • Suggested price: \$29,95



36" DIAMETER CURVED (4 per card; 12 pieces make a circle) Item No. 00281 • Suggested price: \$29.95



10" STRAIGHT - BULK (24 pieces per carton) Item No. 00284 • Suggested price: \$159.95



36" DIAMETER CURVED - BULK (24 pieces per carton) Item No. 00285 • Suggested price: \$159.95

OPERATING ACCESORIES



O SCALE WAREHOUSE (with matarized doors; 12VDC power supply required for operation) Item No. 39120 • Suggested price: \$319.00



O SCALE PIZZA STAND with LIGHT AND ROTATING SIGN LASER-CUT KIT

(with motorized doors; 12VDC power supply required for operation) Item No. 39121 • Suggested price: \$81.00



(with motorized doors; 12VDC power supply required for operation) Item No. 39123 • Suggested price: \$96.00



O SCALE JIMMY'S BURGER STAND with LIGHT AND ROTATING SIGN LASER-CUT KIT

(with motorized doors; 12VDC power supply required for operation) Item No. 39122 • Suggested price: \$81.00

See additional O Gauge/O Scale products on the Proses pages of the Accessories section of this catalog.



OPERATING CAR REMOTE CONTROL

Item No. 47999 Suggested price: \$69.95

Wirelessly control up to 24 of our Operating Cars (Log Dump, Coal Dump, or Boxcar) anywhere on your layout. Requires 9 volt battery (not included).



SMOKE FLUID (4.5 ff oz) Item No. 00251 Suggested price: \$16.50



RAIL & ROAD TRACK CLEANER (6 ff oz) Item No. 99992 Suggested price: \$16.50



POWER UPGRADE KIT

Item No. 00242 * Suggested price: \$219.95

- · easily convert your dummy units into powered units
- · comes with simple self-install instructions
- · no soldering required





SIX WHEEL REAR BLIND UPGRADE KIT

Compatible with:

- SD45
- DASH 9
- FM TrainMaster
- 1133C
- SD90
- FP45
- EF-4 Rectifier

REVERSE BOARD with LOCKOUT

Item No. 00249 . Suggested price: \$79.95

- 6 amp
- · electronic sequence reversing unit for all locomotives
- · directional lockout switch
- · board dimensions: 3" Lx 1.625" W x 1.25" H
- · lead included to power single- or double-motored locomotives
- · can be mounted flat or upright on chassis





Installation instructions included.

TRUE BLAST® PLUS SOUND SYSTEMS

Suggested price: \$109.95 each

You can add realistic sounds to older Williams* locomotives with these True Blast® Plus sound systems.





ALCO FA TRUE BLAST® PLUS

GENESIS TRUE BLAST® PLUS Alco 244 prime mover with Wabco E2 horn and Alco bell. GE 7FDL16 prime mover with Nathan K5LA horn and modern GE bell. Item No. 00255 Item No. 00256

GM GP38 TRUE BLAST® PLUS

GE 44-TON TRUE BLAST® PLUS EMD 645 (non-turbo) prime mover with Leslie S3L horn and bell. Caterpillar D17000 prime mover with Wabco E2 horn and bell. Item No. 00258

Item No. 00257





We strive to provide accurate information, but production issues sometimes occur that may alter the features of a particular item. Therefore, final product or pricing may vary from the information presented on these pages.

SHOPPING OPTIONS

We encourage you to visit your local hobby shop or online retailer to compare pricing and tap into their valuable knowledge and support. You can also, if you choose, enjoy the convenience of ordering directly from Bachmann Trains at www.bachmanntrains.com. Whether you choose to visit your favorite retailer or shop directly with Bachmann, we thank you for your continued support.

Thousands of Parts, in All Scales, Available Online

To order Bachmann parts from our Online Parts Catalog, click on the "Order Parts" image at www.bachmanntrains.com. You can also contact the Parts Team at parts@bachmanntrains.com for more information.

If you need assistance or if your Bachmann train product should need service, please contact our customer service department: service@bachmanntrains.com.

SERVICE DEPARTMENT

Bachmann Industries, Inc. 1400 East Erie Avenue Philadelphia, Pennsylvania 19124 service@bachmanntrains.com

Have a question? You can "Ask the Bach Man" on our message board at www.bachmanntrains.com!



2025

Connect with Bachmann and keep up to date with the latest in product news, modeling tips, and inspiration from the Bachmann community by following Bachmann Trains USA on Social Media.











For information on new product arrivals and further details on each new release, you can sign up for our free weekly newsletter at www.bachmanntrains.com.

NATIONAL SALES OFFICE

1400 East Erie Avenue Philadelphia, PA 19124 USA Telephone: 215-533-1600 Fax: 215-744-4699 www.bachmanntrains.com

UNITED KINGDOM

Bachmann Europe PLC. Moat Way, Barwell Leicestershire LE9 8EY United Kingdom Telephone: 44-1455-841756 Fax: 44-1455-841787 www.bachmann.co.uk

GERMANY

Bachmann Europe PLC. Niederlassung Deutschland Am Umspannwerk 5 D-90518 Altdorf bei Nürnberg Germany Telephone: 49-9187-9722-0 Fax: 49-9187-9722-22 www.liliput.de





Copyright @2025, Bachmann Industries, Inc. All rights reserved. Printed in U.S.A.

Now That's the Way to Run a Railroad!®